2015-16 FLORIDA STATE UNIVERSITY FACT BOOK



Office of Institutional Research 318 Westcott Florida State University Tallahassee, FL 32306-1359 ir.fsu.edu

August 2016

Executive Summary of Statistics

First Time in College (FTIC	C) Admissi	on Statisti	ics (summ	ner/fall ap	plications)				
	2006	2007	2008	2009	2010	2011	2012	2013	2014	2015
Applied	23,687	24,343	25,485	23,439	26,037	28,313	30,040	29,579	30,266	29,828
Admitted	14,027	13,415	11,901	14,308	15,498	16,561	16,124	16,803	16,763	16,674
Enrolled	6,222	6,133	5,027	5,967	5,952	6,145	5,738	6,048	6,021	6,100
Average SAT Enrolled	1167.5	1183.7	1196.8	1195.2	1202.7	1205.7	1201.9	1199.5	1211.8	1206.1
Average SAT 3 Enrolled	1107.5	1105.7	1170.0	1175.2	1202.7	1802.9	1800.1	1795.7	1814.2	1804.5
Average ACT Enrolled	25.0	25.5	25.9	26.3	26.4	26.5	26.7	26.9	27.2	27.1
Average High School GPA	3.62	3.63	3.72	3.71	3.76	3.79	3.85	3.88	3.92	3.91
New FTIC Students by Res										
	2006-07	2007-08	2008-09	2009-10	2010-11	2011-12	2012-13	2013-14	2014-15	2015-16
In-state	5,844	5,794	4,786	5,667	5,654	5,846	5,435	5,836	5,616	5,646
Out-of-State	<u>415</u>	383	246	<u>367</u>	386	382	383	502	<u>745</u>	607
Total	6,259	6,177	5,032	6,034	6,040	6,228	5,818	6,338	6,361	6,253
*Final Student Instruction (SIF)) files except	spring 201	6 (prelimin	ary)						
Student Enrollment - Fall S	emesters									
	2006	2007	2008	2009	2010	2011	2012	2013	2014	2015
Full-time Undergraduate	27,710	28,156	26,463	27,684	28,148	28,797	28,769	28,859	29,083	29,104
Part-time Undergraduate	3,348	3,352	3,181	2,773	2,857	3,054	3,174	3,417	3,538	3,355
Full-time Graduate	5,429	5,685	5,646	5,957	5,981	6,075	5,911	5,943	5,945	5,913
Part-time Graduate	2,745	2,844	2,724	2,600	2,530	2,411	2,244	2,092	2,027	1,906
Full-time Unclassified	252	210	200	342	242	366	334	335	359	372
Part-time Unclassified	990	818	922	899	1,080	1,007	869	831	<u>821</u>	823
Total	40,474	41,065	39,136	40,255	40,838	41,710	41,301	41,477	41,773	41,473
0.1.5.11.5.110		To a second	1.0	1 4						
Student Enrollment - Fall S					2040#	20444	20424	20424	204.4%	20454
wal to 1	2006	2007	2008	2009	2010*	2011*	2012*	2013*	2014*	2015*
White Female	16,127	16,150	15,274	15,258	15,021	15,097	14,920	14,617	14,392	14,045
White Male	12,707	13,066	12,369	12,646	12,719	12,681	12,427	12,255	12,206	11,826
Black Female	2,940	2,817	2,599	2,576	2,412	2,406	2,281	2,236	2,141	2,103
Black Male	1,544	1,575	1,403	1,443	1,399	1,369	1,318	1,270	1,243	1,213
Hispanic Female	2,193	2,303	2,295	2,518	2,793	3,059	3,202	3,456	3,752	3,877
Hispanic Male	1,786	1,887	1,903	2,062	2,321	2,501	2,531	2,770	2,917	3,118
Asian Female	694	723	681	763	618	598	571	532	542	546
Asian Male	598	647	619	682	596	588	534	507	494	475
Native American Female	136	149	156	145	116	98	86	98	64	54
Native American Male	94	108	122	111	86	63	47	61	52	33
Hawaiian/Pacific Isle Female							10	32	36	31
Hawaiian/Pacific Isle Male							4	33	25	24
Non-Resident Alien Female	555	567	586	640	797	895	859	978	1,074	1,137
Non-Resident Alien Male	738	719	702	721	822	948	914	1,039	1,105	1,141
Two/More Races Female		/	-		287	434	506	493	599	652
Two/More Races Male					192	296	345	354	467	516
Not Reported Female	174	161	201	340	312	327	350	366	344	364
Not Reported Male	188	<u>193</u>	226	<u>350</u>	347	350	<u>396</u>	380	320	318
Total	40,474	41,065	39,136	40,255	40,838	41,710	41,301	41,477	41,773	41,473
1 Otal	70,474	41,003	32,130	40,433	40,030	71,/10	41,301	71,4//	71,//3	71,4/3

^{*}Beginning in 2010, a new methodology for reporting race/ethnicity was required by the U.S. Department of Education. More information is available under the Race/Ethnicity entry in the glossary of this book.

1					
1)	ear	666	Aw	arc	het
·	CZI	CCO	7 T VV	a_{1}	ıvu

_	2005-06	2006-07	2007-08	2008-09	2009-10	2010-11	2011-12	2012-13	2013-14	2014-15
Baccalaureate	6,938	7,189	7,615	7,630	7,926	7,886	7,860	7,938	8,105	8,421
Master's	1,821	1,989	2,075	2,129	2,203	2,218	2,142	2,316	2,065	2,153
Specialist	51	54	62	47	42	59	59	52	49	49
Doctorate	325	350	368	343	340	429	444	385	436	444
Juris Doctorate	240	233	305	263	249	276	288	239	262	259
Medical Doctorate	36	48	57	<u>74</u>	<u>94</u>	113	118	112	115	114
Total	9,411	9,863	10,482	10,486	10,854	10,981	10,911	11,042	11,032	11,440

Executive Summary of Statistics

Annual Student Full-Time	Fauivalen	t (BOG-D	efined FT	E) Enroll	ment					
Annual Student I un-Time	2005-06	2006-07	2007-08	2008-09	2009-10	2010-11	2011-12	2012-13	2013-14	2014-15
Lower	10,499.7	10,556.0	10,610.3	9,605.9	9,970.0	10,328.5	10,700.3	10,417.1	10,050.4	10,144.1
Upper	11,368.3	11,729.7	12,024.9	11,859.5	12,249.2	12,142.6	12,111.4	12,150.2	12,263.0	12,226.5
Graduate	5,023.5	<u>5,409.1</u>	5,522.4	5,519.1	5,493.3	5,483.1	<u>5,499.5</u>	5,311.5	5,213.0	5,200.5
Total	26,891.5	27,694.8	28,157.6	26,984.5	27,712.5	27,954.2	28,311.3	27,878.8	27,526.4	27,571.1
Nine- & Twelve-Month Sta	ite Funde	1 Filled Fi	TE Faculty	v Position	s (evclude	s Medicin	e)			
Time- & Twelve-Month Sta	2006-07	2007-08	2008-09	2009-10	2010-11	2011-12	2012-13	2013-14	2014-15	2015-16*
Professor	490.9	493.4	470.9	480.4	490.0	480.2	475.3	493.4	475.8	469.3
Associate Professor	344.4	382.0	377.7	368.7	356.4	331.6	339.1	327.0	320.0	320.5
Assistant Professor	349.0	327.0	288.0	267.0	238.7	214.0	232.5	254.0	273.8	284.0
Instructor	12.5	14.5	9.5	7.5	3.5	5.5	7.5	7.5	1.0	0.0
Other	<u>356.3</u>	<u>375.1</u>	<u>369.2</u>	<u>352.3</u>	<u>357.4</u>	334.1	<u>350.9</u>	<u>371.2</u>	388.4	718.8
All Ranks	1,553.1	1,592.0	1,515.4	1,475.9	1,446.0	1,365.4	1,405.2	1,453.2	1,458.9	1,792.6
*Beginning in 2015-16, Filled Faci	ulty FTE inc	ludes E&G f	funded, and n	on-E&G fun	ided (C&G a	ınd Auxiliar	y) faculty.			
Nine-Month Filled Faculty	Average S	Salary by F	Rank (excl	udes Med	icine)					
3	2006-07	2007-08	2008-09	2009-10	2010-11	2011-12	2012-13	2013-14	2014-15	2015-16
Professor	\$98,609	\$100,431	\$101,364	\$104,603	\$103,696	\$108,176	\$109,378	\$114,574	\$115,641	\$120,467
Associate Professor	\$68,762	\$70,661	\$70,836	\$72,880	\$73,755	\$75,779	\$76,674	\$78,495	\$81,337	\$85,163
Assistant Professor	\$65,410	\$66,393	\$67,504	\$70,639	\$71,900	\$75,746	\$77,229	\$81,255	\$81,835	\$83,867
T . 111	D 1 . /	*11*			. 1 1	1. \				
Total University Operating	2006-07	n millions 2007-08	2008-09	2009-10	2010-11	rounding) 2011-12	2012-13	2013-14	2014-15	2015-16
Education & General	\$467.1	\$502.3	\$491.3	\$468.9	\$490.2	\$460.3	\$416.4	\$519.2	\$563.2	\$599.5
Auxiliary Enterprises	\$184.3	\$196.1	\$204.7	\$199.6	\$190.6	\$212.8	\$229.4	\$263.0	\$253.0	\$255.5
Contracts & Grants	\$185.2	\$212.9	\$220.8	\$193.3	\$225.9	\$225.3	\$225.7	\$225.4	\$225.0	\$224.8
Local Funds	\$175.1	\$182.0	\$195.0	\$186.8	\$224.1	\$243.9	\$222.9	\$241.7	\$240.9	\$254.9
Total	\$1,011.7	\$1,093.3	\$1,111.7	\$1,048.7	\$1,130.7	\$1,142.3	\$1,094.3	\$1,249.4	\$1,282.2	\$1,334.7
Tuition & Fees per Credit Hour (does not include a \$20 per student per semester facility use fee beginning in 2008-09)										
Tuition & Fees per Credit	Hour (doe	e not incl	ide a \$20 t	ser studen	t ner sem	ester facili	ty use fee	heginning	r in 2008-0	9)
Tuition & Fees per Credit	•									
-	Hour (doe 2006-07 \$110.23	s not inclu 2007-08 \$111.83	ide a \$20 _I 2008-09 \$131.58	2009-10 \$150.87	2010-11 \$173.26	ester facili 2011-12 \$192.84	ty use fee 2012-13 \$212.09	beginning 2013-14 \$215.55	g in 2008-0 2014-15 \$215.55	9) 2015-16 \$215.55
Tuition & Fees per Credit I Undergraduate Resident Undergraduate Non-resident	2006-07	2007-08	2008-09	2009-10	2010-11	2011-12	2012-13	2013-14	2014-15	2015-16
Undergraduate Resident Undergraduate Non-resident	2006-07 \$110.23 \$547.95	2007-08 \$111.83 \$549.55	2008-09 \$131.58 \$613.06	2009-10 \$150.87 \$632.35	2010-11 \$173.26 \$654.74	2011-12 \$192.84 \$698.39	2012-13 \$212.09 \$717.64	2013-14 \$215.55 \$721.10	2014-15 \$215.55 \$721.10	2015-16 \$215.55 \$721.10
Undergraduate Resident	2006-07 \$110.23	2007-08 \$111.83	2008-09 \$131.58	2009-10 \$150.87	2010-11 \$173.26 \$654.74 \$371.18	2011-12 \$192.84	2012-13 \$212.09 \$717.64 \$477.70	2013-14 \$215.55	2014-15 \$215.55	2015-16 \$215.55
Undergraduate Resident Undergraduate Non-resident Graduate Resident Graduate Non-resident	2006-07 \$110.23 \$547.95 \$242.60 \$874.00	2007-08 \$111.83 \$549.55 \$254.68 \$886.08	2008-09 \$131.58 \$613.06 \$280.75 \$912.15	2009-10 \$150.87 \$632.35 \$322.71 \$954.11	2010-11 \$173.26 \$654.74 \$371.18 \$1,002.58	2011-12 \$192.84 \$698.39 \$420.78 \$1,052.18	2012-13 \$212.09 \$717.64 \$477.70 \$1,109.10	2013-14 \$215.55 \$721.10 \$479.32 \$1,110.72	2014-15 \$215.55 \$721.10 \$479.32 \$1,110.72	2015-16 \$215.55 \$721.10 \$479.32 \$1,110.72
Undergraduate Resident Undergraduate Non-resident Graduate Resident Graduate Non-resident Law Resident	2006-07 \$110.23 \$547.95 \$242.60	2007-08 \$111.83 \$549.55 \$254.68	2008-09 \$131.58 \$613.06 \$280.75 \$912.15 \$411.72	2009-10 \$150.87 \$632.35 \$322.71 \$954.11 \$473.32	2010-11 \$173.26 \$654.74 \$371.18 \$1,002.58 \$544.39	2011-12 \$192.84 \$698.39 \$420.78 \$1,052.18 \$610.10	2012-13 \$212.09 \$717.64 \$477.70 \$1,109.10 \$656.38	2013-14 \$215.55 \$721.10 \$479.32 \$1,110.72 \$688.11	2014-15 \$215.55 \$721.10 \$479.32 \$1,110.72 \$688.11	2015-16 \$215.55 \$721.10 \$479.32 \$1,110.72 \$688.11
Undergraduate Resident Undergraduate Non-resident Graduate Resident Graduate Non-resident Law Resident Law Non-resident	2006-07 \$110.23 \$547.95 \$242.60 \$874.00 \$327.89 \$994.97	2007-08 \$111.83 \$549.55 \$254.68 \$886.08 \$358.99 \$1,026.07	2008-09 \$131.58 \$613.06 \$280.75 \$912.15 \$411.72 \$1,078.80	2009-10 \$150.87 \$632.35 \$322.71 \$954.11 \$473.32 \$1,040.35	2010-11 \$173.26 \$654.74 \$371.18 \$1,002.58 \$544.39 \$1,196.47	2011-12 \$192.84 \$698.39 \$420.78 \$1,052.18 \$610.10 \$1,262.18	2012-13 \$212.09 \$717.64 \$477.70 \$1,109.10 \$656.38 \$1,323.45	2013-14 \$215.55 \$721.10 \$479.32 \$1,110.72 \$688.11 \$1,355.18	2014-15 \$215.55 \$721.10 \$479.32 \$1,110.72 \$688.11 \$1,355.18	2015-16 \$215.55 \$721.10 \$479.32 \$1,110.72 \$688.11 \$1,355.18
Undergraduate Resident Undergraduate Non-resident Graduate Resident Graduate Non-resident Law Resident Law Non-resident Medical Resident*	2006-07 \$110.23 \$547.95 \$242.60 \$874.00 \$327.89 \$994.97 \$17,824	2007-08 \$111.83 \$549.55 \$254.68 \$886.08 \$358.99 \$1,026.07 \$17,882	2008-09 \$131.58 \$613.06 \$280.75 \$912.15 \$411.72 \$1,078.80 \$18,068	2009-10 \$150.87 \$632.35 \$322.71 \$954.11 \$473.32 \$1,040.35 \$18,270	2010-11 \$173.26 \$654.74 \$371.18 \$1,002.58 \$544.39 \$1,196.47 \$19,841	2011-12 \$192.84 \$698.39 \$420.78 \$1,052.18 \$610.10 \$1,262.18 \$21,333	2012-13 \$212.09 \$717.64 \$477.70 \$1,109.10 \$656.38 \$1,323.45 \$22,944	2013-14 \$215.55 \$721.10 \$479.32 \$1,110.72 \$688.11 \$1,355.18 \$24,259	2014-15 \$215.55 \$721.10 \$479.32 \$1,110.72 \$688.11 \$1,355.18 \$24,611	2015-16 \$215.55 \$721.10 \$479.32 \$1,110.72 \$688.11 \$1,355.18 \$24,611
Undergraduate Resident Undergraduate Non-resident Graduate Resident Graduate Non-resident Law Resident Law Non-resident Medical Resident* Medical Non-resident*	2006-07 \$110.23 \$547.95 \$242.60 \$874.00 \$327.89 \$994.97	2007-08 \$111.83 \$549.55 \$254.68 \$886.08 \$358.99 \$1,026.07	2008-09 \$131.58 \$613.06 \$280.75 \$912.15 \$411.72 \$1,078.80	2009-10 \$150.87 \$632.35 \$322.71 \$954.11 \$473.32 \$1,040.35	2010-11 \$173.26 \$654.74 \$371.18 \$1,002.58 \$544.39 \$1,196.47	2011-12 \$192.84 \$698.39 \$420.78 \$1,052.18 \$610.10 \$1,262.18	2012-13 \$212.09 \$717.64 \$477.70 \$1,109.10 \$656.38 \$1,323.45	2013-14 \$215.55 \$721.10 \$479.32 \$1,110.72 \$688.11 \$1,355.18	2014-15 \$215.55 \$721.10 \$479.32 \$1,110.72 \$688.11 \$1,355.18	2015-16 \$215.55 \$721.10 \$479.32 \$1,110.72 \$688.11 \$1,355.18
Undergraduate Resident Undergraduate Non-resident Graduate Resident Graduate Non-resident Law Resident Law Non-resident Medical Resident* Medical Non-resident* *Block fees – two semesters	2006-07 \$110.23 \$547.95 \$242.60 \$874.00 \$327.89 \$994.97 \$17,824 \$52,376	2007-08 \$111.83 \$549.55 \$254.68 \$886.08 \$358.99 \$1,026.07 \$17,882 \$52,433	2008-09 \$131.58 \$613.06 \$280.75 \$912.15 \$411.72 \$1,078.80 \$18,068 \$52,619	2009-10 \$150.87 \$632.35 \$322.71 \$954.11 \$473.32 \$1,040.35 \$18,270 \$52,822	2010-11 \$173.26 \$654.74 \$371.18 \$1,002.58 \$544.39 \$1,196.47 \$19,841 \$54,392	2011-12 \$192.84 \$698.39 \$420.78 \$1,052.18 \$610.10 \$1,262.18 \$21,333 \$55,884	2012-13 \$212.09 \$717.64 \$477.70 \$1,109.10 \$656.38 \$1,323.45 \$22,944 \$57,495	2013-14 \$215.55 \$721.10 \$479.32 \$1,110.72 \$688.11 \$1,355.18 \$24,259 \$58,810	2014-15 \$215.55 \$721.10 \$479.32 \$1,110.72 \$688.11 \$1,355.18 \$24,611 \$60,162	2015-16 \$215.55 \$721.10 \$479.32 \$1,110.72 \$688.11 \$1,355.18 \$24,611
Undergraduate Resident Undergraduate Non-resident Graduate Resident Graduate Non-resident Law Resident Law Non-resident Medical Resident* Medical Non-resident*	2006-07 \$110.23 \$547.95 \$242.60 \$874.00 \$327.89 \$994.97 \$17,824 \$52,376	2007-08 \$111.83 \$549.55 \$254.68 \$886.08 \$358.99 \$1,026.07 \$17,882 \$52,433 ce and Tra	2008-09 \$131.58 \$613.06 \$280.75 \$912.15 \$411.72 \$1,078.80 \$18,068 \$52,619 ining Fun	2009-10 \$150.87 \$632.35 \$322.71 \$954.11 \$473.32 \$1,040.35 \$18,270 \$52,822 ds (in tho	2010-11 \$173.26 \$654.74 \$371.18 \$1,002.58 \$544.39 \$1,196.47 \$19,841 \$54,392 usands, m	2011-12 \$192.84 \$698.39 \$420.78 \$1,052.18 \$610.10 \$1,262.18 \$21,333 \$55,884	2012-13 \$212.09 \$717.64 \$477.70 \$1,109.10 \$656.38 \$1,323.45 \$22,944 \$57,495	2013-14 \$215.55 \$721.10 \$479.32 \$1,110.72 \$688.11 \$1,355.18 \$24,259 \$58,810 due to rou	2014-15 \$215.55 \$721.10 \$479.32 \$1,110.72 \$688.11 \$1,355.18 \$24,611 \$60,162 nding)	2015-16 \$215.55 \$721.10 \$479.32 \$1,110.72 \$688.11 \$1,355.18 \$24,611 \$60,162
Undergraduate Resident Undergraduate Non-resident Graduate Resident Graduate Non-resident Law Resident Law Non-resident Medical Resident* Medical Non-resident* *Block fees – two semesters External Sources for Resea	2006-07 \$110.23 \$547.95 \$242.60 \$874.00 \$327.89 \$994.97 \$17,824 \$52,376 rch, Service 2005-06	2007-08 \$111.83 \$549.55 \$254.68 \$886.08 \$358.99 \$1,026.07 \$17,882 \$52,433 ce and Tra 2006-07	2008-09 \$131.58 \$613.06 \$280.75 \$912.15 \$411.72 \$1,078.80 \$18,068 \$52,619 ining Fun 2007-08	2009-10 \$150.87 \$632.35 \$322.71 \$954.11 \$473.32 \$1,040.35 \$18,270 \$52,822 ds (in tho 2008-09	2010-11 \$173.26 \$654.74 \$371.18 \$1,002.58 \$544.39 \$1,196.47 \$19,841 \$54,392 usands, m 2009-10	2011-12 \$192.84 \$698.39 \$420.78 \$1,052.18 \$610.10 \$1,262.18 \$21,333 \$55,884 aay not sur 2010-11	2012-13 \$212.09 \$717.64 \$477.70 \$1,109.10 \$656.38 \$1,323.45 \$22,944 \$57,495 m to total a 2011-12	2013-14 \$215.55 \$721.10 \$479.32 \$1,110.72 \$688.11 \$1,355.18 \$24,259 \$58,810 due to rou 2012-13	2014-15 \$215.55 \$721.10 \$479.32 \$1,110.72 \$688.11 \$1,355.18 \$24,611 \$60,162 nding) 2013-14	2015-16 \$215.55 \$721.10 \$479.32 \$1,110.72 \$688.11 \$1,355.18 \$24,611 \$60,162
Undergraduate Resident Undergraduate Non-resident Graduate Resident Graduate Non-resident Law Resident Law Non-resident Medical Resident* Medical Non-resident* *Block fees – two semesters External Sources for Resea Federal Government	2006-07 \$110.23 \$547.95 \$242.60 \$874.00 \$327.89 \$994.97 \$17,824 \$52,376 rch, Service 2005-06 \$144,521	2007-08 \$111.83 \$549.55 \$254.68 \$886.08 \$358.99 \$1,026.07 \$17,882 \$52,433 ce and Tra 2006-07 \$136,328	2008-09 \$131.58 \$613.06 \$280.75 \$912.15 \$411.72 \$1,078.80 \$18,068 \$52,619 ining Fun 2007-08 \$135,409	2009-10 \$150.87 \$632.35 \$322.71 \$954.11 \$473.32 \$1,040.35 \$18,270 \$52,822 ds (in tho 2008-09 \$141,399	2010-11 \$173.26 \$654.74 \$371.18 \$1,002.58 \$544.39 \$1,196.47 \$19,841 \$54,392 usands, m 2009-10 \$179,525	2011-12 \$192.84 \$698.39 \$420.78 \$1,052.18 \$610.10 \$1,262.18 \$21,333 \$55,884 ay not sur 2010-11 \$165,446	2012-13 \$212.09 \$717.64 \$477.70 \$1,109.10 \$656.38 \$1,323.45 \$22,944 \$57,495 m to total 2011-12 \$148,421	2013-14 \$215.55 \$721.10 \$479.32 \$1,110.72 \$688.11 \$1,355.18 \$24,259 \$58,810 due to rou 2012-13 \$154,715	2014-15 \$215.55 \$721.10 \$479.32 \$1,110.72 \$688.11 \$1,355.18 \$24,611 \$60,162 ading) 2013-14 \$174,301	2015-16 \$215.55 \$721.10 \$479.32 \$1,110.72 \$688.11 \$1,355.18 \$24,611 \$60,162 2014-15 \$149,605
Undergraduate Resident Undergraduate Non-resident Graduate Resident Graduate Non-resident Law Resident Law Non-resident Medical Resident* Medical Non-resident* *Block fees – two semesters External Sources for Resea Federal Government State/Local Govt.	2006-07 \$110.23 \$547.95 \$242.60 \$874.00 \$327.89 \$994.97 \$17,824 \$52,376 rch, Service 2005-06 \$144,521 \$28,327	2007-08 \$111.83 \$549.55 \$254.68 \$886.08 \$358.99 \$1,026.07 \$17,882 \$52,433 ce and Tra 2006-07 \$136,328 \$33,952	2008-09 \$131.58 \$613.06 \$280.75 \$912.15 \$411.72 \$1,078.80 \$18,068 \$52,619 ining Fun 2007-08 \$135,409 \$38,626	2009-10 \$150.87 \$632.35 \$322.71 \$954.11 \$473.32 \$1,040.35 \$18,270 \$52,822 ds (in tho 2008-09 \$141,399 \$34,115	2010-11 \$173.26 \$654.74 \$371.18 \$1,002.58 \$544.39 \$1,196.47 \$19,841 \$54,392 usands, m 2009-10 \$179,525 \$17,170	2011-12 \$192.84 \$698.39 \$420.78 \$1,052.18 \$610.10 \$1,262.18 \$21,333 \$55,884 tay not sur 2010-11 \$165,446 \$19,262	2012-13 \$212.09 \$717.64 \$477.70 \$1,109.10 \$656.38 \$1,323.45 \$22,944 \$57,495 m to total a 2011-12 \$148,421 \$15,171	2013-14 \$215.55 \$721.10 \$479.32 \$1,110.72 \$688.11 \$1,355.18 \$24,259 \$58,810 due to rou 2012-13 \$154,715 \$18,094	2014-15 \$215.55 \$721.10 \$479.32 \$1,110.72 \$688.11 \$1,355.18 \$24,611 \$60,162 anding) 2013-14 \$174,301 \$20,989	2015-16 \$215.55 \$721.10 \$479.32 \$1,110.72 \$688.11 \$1,355.18 \$24,611 \$60,162 2014-15 \$149,605 \$24,028
Undergraduate Resident Undergraduate Non-resident Graduate Resident Graduate Non-resident Law Resident Law Non-resident Medical Resident* Medical Non-resident* *Block fees – two semesters External Sources for Resea Federal Government State/Local Govt. Private and Other	2006-07 \$110.23 \$547.95 \$242.60 \$874.00 \$327.89 \$994.97 \$17,824 \$52,376 rch, Service 2005-06 \$144,521 \$28,327 \$17,190	2007-08 \$111.83 \$549.55 \$254.68 \$886.08 \$358.99 \$1,026.07 \$17,882 \$52,433 ce and Tra 2006-07 \$136,328 \$33,952 \$22,696	2008-09 \$131.58 \$613.06 \$280.75 \$912.15 \$411.72 \$1,078.80 \$18,068 \$52,619 ining Fun 2007-08 \$135,409 \$38,626 \$21,752	2009-10 \$150.87 \$632.35 \$322.71 \$954.11 \$473.32 \$1,040.35 \$18,270 \$52,822 ds (in tho 2008-09 \$141,399 \$34,115 \$24,314	2010-11 \$173.26 \$654.74 \$371.18 \$1,002.58 \$544.39 \$1,196.47 \$19,841 \$54,392 usands, m 2009-10 \$179,525 \$17,170 \$18,596	2011-12 \$192.84 \$698.39 \$420.78 \$1,052.18 \$610.10 \$1,262.18 \$21,333 \$55,884 eay not sur 2010-11 \$165,446 \$19,262 \$18,770	2012-13 \$212.09 \$717.64 \$477.70 \$1,109.10 \$656.38 \$1,323.45 \$22,944 \$57,495 m to total 2011-12 \$148,421 \$15,171 \$26,668	2013-14 \$215.55 \$721.10 \$479.32 \$1,110.72 \$688.11 \$1,355.18 \$24,259 \$58,810 due to rou 2012-13 \$154,715 \$18,094 \$27,375	2014-15 \$215.55 \$721.10 \$479.32 \$1,110.72 \$688.11 \$1,355.18 \$24,611 \$60,162 ading) 2013-14 \$174,301 \$20,989 \$34,842	2015-16 \$215.55 \$721.10 \$479.32 \$1,110.72 \$688.11 \$1,355.18 \$24,611 \$60,162 2014-15 \$149,605 \$24,028 \$27,195
Undergraduate Resident Undergraduate Non-resident Graduate Resident Graduate Non-resident Law Resident Law Non-resident Medical Resident* Medical Non-resident* *Block fees – two semesters External Sources for Resea Federal Government State/Local Govt.	2006-07 \$110.23 \$547.95 \$242.60 \$874.00 \$327.89 \$994.97 \$17,824 \$52,376 rch, Service 2005-06 \$144,521 \$28,327	2007-08 \$111.83 \$549.55 \$254.68 \$886.08 \$358.99 \$1,026.07 \$17,882 \$52,433 ce and Tra 2006-07 \$136,328 \$33,952	2008-09 \$131.58 \$613.06 \$280.75 \$912.15 \$411.72 \$1,078.80 \$18,068 \$52,619 ining Fun 2007-08 \$135,409 \$38,626	2009-10 \$150.87 \$632.35 \$322.71 \$954.11 \$473.32 \$1,040.35 \$18,270 \$52,822 ds (in tho 2008-09 \$141,399 \$34,115	2010-11 \$173.26 \$654.74 \$371.18 \$1,002.58 \$544.39 \$1,196.47 \$19,841 \$54,392 usands, m 2009-10 \$179,525 \$17,170	2011-12 \$192.84 \$698.39 \$420.78 \$1,052.18 \$610.10 \$1,262.18 \$21,333 \$55,884 tay not sur 2010-11 \$165,446 \$19,262	2012-13 \$212.09 \$717.64 \$477.70 \$1,109.10 \$656.38 \$1,323.45 \$22,944 \$57,495 m to total a 2011-12 \$148,421 \$15,171	2013-14 \$215.55 \$721.10 \$479.32 \$1,110.72 \$688.11 \$1,355.18 \$24,259 \$58,810 due to rou 2012-13 \$154,715 \$18,094	2014-15 \$215.55 \$721.10 \$479.32 \$1,110.72 \$688.11 \$1,355.18 \$24,611 \$60,162 anding) 2013-14 \$174,301 \$20,989	2015-16 \$215.55 \$721.10 \$479.32 \$1,110.72 \$688.11 \$1,355.18 \$24,611 \$60,162 2014-15 \$149,605 \$24,028
Undergraduate Resident Undergraduate Non-resident Graduate Resident Graduate Non-resident Law Resident Law Non-resident Medical Resident* Medical Non-resident* *Block fees – two semesters External Sources for Resea Federal Government State/Local Govt. Private and Other	2006-07 \$110.23 \$547.95 \$242.60 \$874.00 \$327.89 \$994.97 \$17,824 \$52,376 rch, Servic 2005-06 \$144,521 \$28,327 \$17,190 \$190,038 s (include:	2007-08 \$111.83 \$549.55 \$254.68 \$886.08 \$358.99 \$1,026.07 \$17,882 \$52,433 ce and Tra 2006-07 \$136,328 \$33,952 \$22,696 \$192,977 se all univer	2008-09 \$131.58 \$613.06 \$280.75 \$912.15 \$411.72 \$1,078.80 \$18,068 \$52,619 ining Fun 2007-08 \$135,409 \$38,626 \$21,752 \$195,787	2009-10 \$150.87 \$632.35 \$322.71 \$954.11 \$473.32 \$1,040.35 \$18,270 \$52,822 ds (in tho 2008-09 \$141,399 \$34,115 \$24,314 \$199,829 ries)	2010-11 \$173.26 \$654.74 \$371.18 \$1,002.58 \$544.39 \$1,196.47 \$19,841 \$54,392 usands, m 2009-10 \$179,525 \$17,170 \$18,596 \$215,291	2011-12 \$192.84 \$698.39 \$420.78 \$1,052.18 \$610.10 \$1,262.18 \$21,333 \$55,884 eay not sur 2010-11 \$165,446 \$19,262 \$18,770 \$203,478	2012-13 \$212.09 \$717.64 \$477.70 \$1,109.10 \$656.38 \$1,323.45 \$22,944 \$57,495 m to total 2011-12 \$148,421 \$15,171 \$26,668 \$190,260	2013-14 \$215.55 \$721.10 \$479.32 \$1,110.72 \$688.11 \$1,355.18 \$24,259 \$58,810 due to rou 2012-13 \$154,715 \$18,094 \$27,375 \$200,183	2014-15 \$215.55 \$721.10 \$479.32 \$1,110.72 \$688.11 \$1,355.18 \$24,611 \$60,162 nding) 2013-14 \$174,301 \$20,989 \$34,842 \$230,133	2015-16 \$215.55 \$721.10 \$479.32 \$1,110.72 \$688.11 \$1,355.18 \$24,611 \$60,162 2014-15 \$149,605 \$24,028 \$27,195 \$200,828
Undergraduate Resident Undergraduate Non-resident Graduate Resident Graduate Non-resident Law Resident Law Non-resident Medical Resident* Medical Non-resident* *Block fees – two semesters External Sources for Resea Federal Government State/Local Govt. Private and Other Total University Library Statistics	2006-07 \$110.23 \$547.95 \$242.60 \$874.00 \$327.89 \$994.97 \$17,824 \$52,376 rch, Servic 2005-06 \$144,521 \$28,327 <u>\$17,190</u> \$190,038 s (include: 2005-06	2007-08 \$111.83 \$549.55 \$254.68 \$886.08 \$358.99 \$1,026.07 \$17,882 \$52,433 te and Tra 2006-07 \$136,328 \$33,952 \$22,696 \$192,977 s all univer 2006-07	2008-09 \$131.58 \$613.06 \$280.75 \$912.15 \$411.72 \$1,078.80 \$18,068 \$52,619 ining Fun 2007-08 \$135,409 \$38,626 \$21,752 \$195,787 rsity librar 2007-08	2009-10 \$150.87 \$632.35 \$322.71 \$954.11 \$473.32 \$1,040.35 \$18,270 \$52,822 ds (in tho 2008-09 \$141,399 \$34,115 \$24,314 \$199,829 ries) 2008-09	2010-11 \$173.26 \$654.74 \$371.18 \$1,002.58 \$544.39 \$1,196.47 \$19,841 \$54,392 usands, m 2009-10 \$179,525 \$17,170 \$18,596 \$215,291	2011-12 \$192.84 \$698.39 \$420.78 \$1,052.18 \$610.10 \$1,262.18 \$21,333 \$55,884 (ay not sur 2010-11 \$165,446 \$19,262 \$18,770 \$203,478	2012-13 \$212.09 \$717.64 \$477.70 \$1,109.10 \$656.38 \$1,323.45 \$22,944 \$57,495 m to total 2011-12 \$148,421 \$15,171 \$26,668 \$190,260	2013-14 \$215.55 \$721.10 \$479.32 \$1,110.72 \$688.11 \$1,355.18 \$24,259 \$58,810 due to rou 2012-13 \$154,715 \$18,094 \$27,375 \$200,183	2014-15 \$215.55 \$721.10 \$479.32 \$1,110.72 \$688.11 \$1,355.18 \$24,611 \$60,162 anding) 2013-14 \$174,301 \$20,989 \$34,842 \$230,133	2015-16 \$215.55 \$721.10 \$479.32 \$1,110.72 \$688.11 \$1,355.18 \$24,611 \$60,162 2014-15 \$149,605 \$24,028 \$27,195 \$200,828
Undergraduate Resident Undergraduate Non-resident Graduate Resident Graduate Non-resident Law Resident Law Non-resident Medical Resident* Medical Non-resident* *Block fees – two semesters External Sources for Resea Federal Government State/Local Govt. Private and Other Total University Library Statistics Volumes (in thousands)	2006-07 \$110.23 \$547.95 \$242.60 \$874.00 \$327.89 \$994.97 \$17,824 \$52,376 rch, Servic 2005-06 \$144,521 \$28,327 <u>\$17,190</u> \$190,038 s (includes 2,948	2007-08 \$111.83 \$549.55 \$254.68 \$886.08 \$358.99 \$1,026.07 \$17,882 \$52,433 ce and Tra 2006-07 \$136,328 \$33,952 \$22,696 \$192,977 s all university 2006-07 3,442	2008-09 \$131.58 \$613.06 \$280.75 \$912.15 \$411.72 \$1,078.80 \$18,068 \$52,619 ining Fun 2007-08 \$135,409 \$38,626 \$21,752 \$195,787 rsity librar 2007-08 3,484	2009-10 \$150.87 \$632.35 \$322.71 \$954.11 \$473.32 \$1,040.35 \$18,270 \$52,822 ds (in tho 2008-09 \$141,399 \$34,115 \$24,314 \$199,829 ries) 2008-09 3,034	2010-11 \$173.26 \$654.74 \$371.18 \$1,002.58 \$544.39 \$1,196.47 \$19,841 \$54,392 usands, m 2009-10 \$179,525 \$17,170 \$18,596 \$215,291 2009-10 2,217	2011-12 \$192.84 \$698.39 \$420.78 \$1,052.18 \$610.10 \$1,262.18 \$21,333 \$55,884 (ay not sur 2010-11 \$165,446 \$19,262 \$18,770 \$203,478 2010-11 2,307	2012-13 \$212.09 \$717.64 \$477.70 \$1,109.10 \$656.38 \$1,323.45 \$22,944 \$57,495 m to total 2011-12 \$148,421 \$15,171 \$26,668 \$190,260 2011-12 2,314	2013-14 \$215.55 \$721.10 \$479.32 \$1,110.72 \$688.11 \$1,355.18 \$24,259 \$58,810 due to rou 2012-13 \$154,715 \$18,094 \$27,375 \$200,183 2012-13 2,327	2014-15 \$215.55 \$721.10 \$479.32 \$1,110.72 \$688.11 \$1,355.18 \$24,611 \$60,162 anding) 2013-14 \$174,301 \$20,989 \$34,842 \$230,133 2013-14 2,442	2015-16 \$215.55 \$721.10 \$479.32 \$1,110.72 \$688.11 \$1,355.18 \$24,611 \$60,162 2014-15 \$149,605 \$24,028 \$27,195 \$200,828 2014-15 2,819
Undergraduate Resident Undergraduate Non-resident Graduate Resident Graduate Non-resident Law Resident Law Non-resident Medical Resident* Medical Non-resident* *Block fees – two semesters External Sources for Reseat Federal Government State/Local Govt. Private and Other Total University Library Statistics Volumes (in thousands) e-books (in thousands)	2006-07 \$110.23 \$547.95 \$242.60 \$874.00 \$327.89 \$994.97 \$17,824 \$52,376 rch, Servic 2005-06 \$144,521 \$28,327 \$17,190 \$190,038 s (include: 2005-06 2,948 334.6	2007-08 \$111.83 \$549.55 \$254.68 \$886.08 \$358.99 \$1,026.07 \$17,882 \$52,433 ce and Tra 2006-07 \$136,328 \$33,952 \$22,696 \$192,977 s all univery 2006-07 3,442 451.7	2008-09 \$131.58 \$613.06 \$280.75 \$912.15 \$411.72 \$1,078.80 \$18,068 \$52,619 ining Fun 2007-08 \$135,409 \$38,626 \$21,752 \$195,787 rsity librar 2007-08 3,484 477.5	2009-10 \$150.87 \$632.35 \$322.71 \$954.11 \$473.32 \$1,040.35 \$18,270 \$52,822 ds (in tho 2008-09 \$141,399 \$34,115 \$24,314 \$199,829 ries) 2008-09 3,034 549.4	2010-11 \$173.26 \$654.74 \$371.18 \$1,002.58 \$544.39 \$1,196.47 \$19,841 \$54,392 usands, m 2009-10 \$179,525 \$17,170 \$18,596 \$215,291 2009-10 2,217 360.6	2011-12 \$192.84 \$698.39 \$420.78 \$1,052.18 \$610.10 \$1,262.18 \$21,333 \$55,884 ay not sur 2010-11 \$165,446 \$19,262 \$18,770 \$203,478 2010-11 2,307 360.8	2012-13 \$212.09 \$717.64 \$477.70 \$1,109.10 \$656.38 \$1,323.45 \$22,944 \$57,495 m to total 2011-12 \$148,421 \$15,171 \$26,668 \$190,260 2011-12 2,314 361.5	2013-14 \$215.55 \$721.10 \$479.32 \$1,110.72 \$688.11 \$1,355.18 \$24,259 \$58,810 due to rou 2012-13 \$154,715 \$18,094 \$27,375 \$200,183 2012-13 2,327 376.2	2014-15 \$215.55 \$721.10 \$479.32 \$1,110.72 \$688.11 \$1,355.18 \$24,611 \$60,162 anding) 2013-14 \$174,301 \$20,989 \$34,842 \$230,133 2013-14 2,442 393.9	2015-16 \$215.55 \$721.10 \$479.32 \$1,110.72 \$688.11 \$1,355.18 \$24,611 \$60,162 2014-15 \$149,605 \$24,028 \$27,195 \$200,828 2014-15 2,819 1,244.6
Undergraduate Resident Undergraduate Non-resident Graduate Resident Graduate Non-resident Law Resident Law Non-resident Medical Resident* Medical Non-resident* *Block fees – two semesters External Sources for Resea Federal Government State/Local Govt. Private and Other Total University Library Statistics Volumes (in thousands) e-books (in thousands) Electronic Journals	2006-07 \$110.23 \$547.95 \$242.60 \$874.00 \$327.89 \$994.97 \$17,824 \$52,376 rch, Servic 2005-06 \$144,521 \$28,327 \$17,190 \$190,038 s (include 2005-06 2,948 334.6 145,490	2007-08 \$111.83 \$549.55 \$254.68 \$886.08 \$358.99 \$1,026.07 \$17,882 \$52,433 ce and Tra 2006-07 \$136,328 \$33,952 \$22,696 \$192,977 s all univer 2006-07 3,442 451.7 98,851	2008-09 \$131.58 \$613.06 \$280.75 \$912.15 \$411.72 \$1,078.80 \$18,068 \$52,619 ining Fun 2007-08 \$135,409 \$38,626 \$21,752 \$195,787 rsity librar 2007-08 3,484 477.5 42,622	2009-10 \$150.87 \$632.35 \$322.71 \$954.11 \$473.32 \$1,040.35 \$18,270 \$52,822 ds (in tho 2008-09 \$141,399 \$34,115 \$24,314 \$199,829 ries) 2008-09 3,034 549.4 52,201	2010-11 \$173.26 \$654.74 \$371.18 \$1,002.58 \$544.39 \$1,196.47 \$19,841 \$54,392 usands, m 2009-10 \$179,525 \$17,170 \$18,596 \$215,291 2009-10 2,217 360.6 53,691	2011-12 \$192.84 \$698.39 \$420.78 \$1,052.18 \$610.10 \$1,262.18 \$21,333 \$55,884 ay not sur 2010-11 \$165,446 \$19,262 \$18,770 \$203,478 2010-11 2,307 360.8 72,825	2012-13 \$212.09 \$717.64 \$477.70 \$1,109.10 \$656.38 \$1,323.45 \$22,944 \$57,495 The total of the control o	2013-14 \$215.55 \$721.10 \$479.32 \$1,110.72 \$688.11 \$1,355.18 \$24,259 \$58,810 due to rou 2012-13 \$154,715 \$18,094 \$27,375 \$200,183 2012-13 2,327 376.2 86,570	2014-15 \$215.55 \$721.10 \$479.32 \$1,110.72 \$688.11 \$1,355.18 \$24,611 \$60,162 anding) 2013-14 \$174,301 \$20,989 \$34,842 \$230,133 2013-14 2,442 393.9 95,299	2015-16 \$215.55 \$721.10 \$479.32 \$1,110.72 \$688.11 \$1,355.18 \$24,611 \$60,162 2014-15 \$149,605 \$24,028 \$27,195 \$200,828 2014-15 2,819 1,244.6 119,385
Undergraduate Resident Undergraduate Non-resident Graduate Resident Graduate Non-resident Law Resident Law Non-resident Medical Resident* Medical Non-resident* *Block fees – two semesters External Sources for Resea Federal Government State/Local Govt. Private and Other Total University Library Statistics Volumes (in thousands) e-books (in thousands) Electronic Journals Databases	2006-07 \$110.23 \$547.95 \$242.60 \$874.00 \$327.89 \$994.97 \$17,824 \$52,376 rch, Servic 2005-06 \$144,521 \$28,327 <u>\$17,190</u> \$190,038 s (include: 2005-06 2,948 334.6 145,490 300	2007-08 \$111.83 \$549.55 \$254.68 \$886.08 \$358.99 \$1,026.07 \$17,882 \$52,433 ce and Tra 2006-07 \$136,328 \$33,952 \$22,696 \$192,977 s all universed 2006-07 3,442 451.7 98,851 350	2008-09 \$131.58 \$613.06 \$280.75 \$912.15 \$411.72 \$1,078.80 \$18,068 \$52,619 ining Fun 2007-08 \$135,409 \$38,626 \$21,752 \$195,787 rsity librar 2007-08 3,484 477.5	2009-10 \$150.87 \$632.35 \$322.71 \$954.11 \$473.32 \$1,040.35 \$18,270 \$52,822 ds (in tho 2008-09 \$141,399 \$34,115 \$24,314 \$199,829 ries) 2008-09 3,034 549.4	2010-11 \$173.26 \$654.74 \$371.18 \$1,002.58 \$544.39 \$1,196.47 \$19,841 \$54,392 usands, m 2009-10 \$179,525 \$17,170 \$18,596 \$215,291 2009-10 2,217 360.6	2011-12 \$192.84 \$698.39 \$420.78 \$1,052.18 \$610.10 \$1,262.18 \$21,333 \$55,884 ay not sur 2010-11 \$165,446 \$19,262 \$18,770 \$203,478 2010-11 2,307 360.8	2012-13 \$212.09 \$717.64 \$477.70 \$1,109.10 \$656.38 \$1,323.45 \$22,944 \$57,495 m to total 2011-12 \$148,421 \$15,171 \$26,668 \$190,260 2011-12 2,314 361.5	2013-14 \$215.55 \$721.10 \$479.32 \$1,110.72 \$688.11 \$1,355.18 \$24,259 \$58,810 due to rou 2012-13 \$154,715 \$18,094 \$27,375 \$200,183 2012-13 2,327 376.2	2014-15 \$215.55 \$721.10 \$479.32 \$1,110.72 \$688.11 \$1,355.18 \$24,611 \$60,162 anding) 2013-14 \$174,301 \$20,989 \$34,842 \$230,133 2013-14 2,442 393.9	2015-16 \$215.55 \$721.10 \$479.32 \$1,110.72 \$688.11 \$1,355.18 \$24,611 \$60,162 2014-15 \$149,605 \$24,028 \$27,195 \$200,828 2014-15 2,819 1,244.6
Undergraduate Resident Undergraduate Non-resident Graduate Resident Graduate Non-resident Law Resident Law Non-resident Medical Resident* Medical Non-resident* *Block fees – two semesters External Sources for Resea Federal Government State/Local Govt. Private and Other Total University Library Statistics Volumes (in thousands) e-books (in thousands) Electronic Journals Databases Library Expenditures (in the	2006-07 \$110.23 \$547.95 \$242.60 \$874.00 \$327.89 \$994.97 \$17,824 \$52,376 rch, Service 2005-06 \$144,521 \$28,327 \$17,190 \$190,038 s (includes 2005-06 2,948 334.6 145,490 300 nousands):	2007-08 \$111.83 \$549.55 \$254.68 \$886.08 \$358.99 \$1,026.07 \$17,882 \$52,433 See and Tra 2006-07 \$136,328 \$33,952 \$22,696 \$192,977 See all universes 2006-07 3,442 451.7 98,851 350	2008-09 \$131.58 \$613.06 \$280.75 \$912.15 \$411.72 \$1,078.80 \$18,068 \$52,619 ining Fun 2007-08 \$135,409 \$38,626 \$21,752 \$195,787 rsity librar 2007-08 3,484 477.5 42,622 440	2009-10 \$150.87 \$632.35 \$322.71 \$954.11 \$473.32 \$1,040.35 \$18,270 \$52,822 ds (in tho 2008-09 \$141,399 \$34,115 \$24,314 \$199,829 ries) 2008-09 3,034 549.4 52,201 610	2010-11 \$173.26 \$654.74 \$371.18 \$1,002.58 \$544.39 \$1,196.47 \$19,841 \$54,392 usands, m 2009-10 \$179,525 \$17,170 \$18,596 \$215,291 2009-10 2,217 360.6 53,691 746	2011-12 \$192.84 \$698.39 \$420.78 \$1,052.18 \$610.10 \$1,262.18 \$21,333 \$55,884 ay not sur 2010-11 \$165,446 \$19,262 \$18,770 \$203,478 2010-11 2,307 360.8 72,825 771	2012-13 \$212.09 \$717.64 \$477.70 \$1,109.10 \$656.38 \$1,323.45 \$22,944 \$57,495 In to total 2011-12 \$148,421 \$15,171 \$26,668 \$190,260 2011-12 2,314 361.5 80,758 778	2013-14 \$215.55 \$721.10 \$479.32 \$1,110.72 \$688.11 \$1,355.18 \$24,259 \$58,810 due to rou 2012-13 \$154,715 \$18,094 \$27,375 \$200,183 2012-13 2,327 376.2 86,570 887	2014-15 \$215.55 \$721.10 \$479.32 \$1,110.72 \$688.11 \$1,355.18 \$24,611 \$60,162 anding) 2013-14 \$174,301 \$20,989 \$34,842 \$230,133 2013-14 2,442 393.9 95,299 1,047	2015-16 \$215.55 \$721.10 \$479.32 \$1,110.72 \$688.11 \$1,355.18 \$24,611 \$60,162 2014-15 \$149,605 \$24,028 \$27,195 \$200,828 2014-15 2,819 1,244.6 119,385 1,064
Undergraduate Resident Undergraduate Non-resident Graduate Resident Graduate Non-resident Law Resident Law Non-resident Medical Resident* Medical Non-resident* *Block fees – two semesters External Sources for Resea Federal Government State/Local Govt. Private and Other Total University Library Statistics Volumes (in thousands) e-books (in thousands) Electronic Journals Databases Library Expenditures (in the Books/Related Materials	2006-07 \$110.23 \$547.95 \$242.60 \$874.00 \$327.89 \$994.97 \$17,824 \$52,376 rch, Servic 2005-06 \$144,521 \$28,327 <u>\$17,190</u> \$190,038 s (include: 2005-06 2,948 334.6 145,490 300	2007-08 \$111.83 \$549.55 \$254.68 \$886.08 \$358.99 \$1,026.07 \$17,882 \$52,433 te and Tra 2006-07 \$136,328 \$33,952 \$22,696 \$192,977 s all univer 2006-07 3,442 451.7 98,851 350	2008-09 \$131.58 \$613.06 \$280.75 \$912.15 \$411.72 \$1,078.80 \$18,068 \$52,619 ining Fun 2007-08 \$135,409 \$38,626 \$21,752 \$195,787 rsity librar 2007-08 3,484 477.5 42,622	2009-10 \$150.87 \$632.35 \$322.71 \$954.11 \$473.32 \$1,040.35 \$18,270 \$52,822 ds (in tho 2008-09 \$141,399 \$34,115 \$24,314 \$199,829 ries) 2008-09 3,034 549.4 52,201	2010-11 \$173.26 \$654.74 \$371.18 \$1,002.58 \$544.39 \$1,196.47 \$19,841 \$54,392 usands, m 2009-10 \$179,525 \$17,170 \$18,596 \$215,291 2009-10 2,217 360.6 53,691	2011-12 \$192.84 \$698.39 \$420.78 \$1,052.18 \$610.10 \$1,262.18 \$21,333 \$55,884 ay not sur 2010-11 \$165,446 \$19,262 \$18,770 \$203,478 2010-11 2,307 360.8 72,825	2012-13 \$212.09 \$717.64 \$477.70 \$1,109.10 \$656.38 \$1,323.45 \$22,944 \$57,495 The total of the control o	2013-14 \$215.55 \$721.10 \$479.32 \$1,110.72 \$688.11 \$1,355.18 \$24,259 \$58,810 due to rou 2012-13 \$154,715 \$18,094 \$27,375 \$200,183 2012-13 2,327 376.2 86,570	2014-15 \$215.55 \$721.10 \$479.32 \$1,110.72 \$688.11 \$1,355.18 \$24,611 \$60,162 anding) 2013-14 \$174,301 \$20,989 \$34,842 \$230,133 2013-14 2,442 393.9 95,299	2015-16 \$215.55 \$721.10 \$479.32 \$1,110.72 \$688.11 \$1,355.18 \$24,611 \$60,162 2014-15 \$149,605 \$24,028 \$27,195 \$200,828 2014-15 2,819 1,244.6 119,385
Undergraduate Resident Undergraduate Non-resident Graduate Resident Graduate Non-resident Law Resident Law Non-resident Medical Resident* Medical Non-resident* *Block fees – two semesters External Sources for Resea Federal Government State/Local Govt. Private and Other Total University Library Statistics Volumes (in thousands) e-books (in thousands) Electronic Journals Databases Library Expenditures (in the	2006-07 \$110.23 \$547.95 \$242.60 \$874.00 \$327.89 \$994.97 \$17,824 \$52,376 rch, Service 2005-06 \$144,521 \$28,327 \$17,190 \$190,038 s (includes 2005-06 2,948 334.6 145,490 300 nousands):	2007-08 \$111.83 \$549.55 \$254.68 \$886.08 \$358.99 \$1,026.07 \$17,882 \$52,433 See and Tra 2006-07 \$136,328 \$33,952 \$22,696 \$192,977 See all universes 2006-07 3,442 451.7 98,851 350	2008-09 \$131.58 \$613.06 \$280.75 \$912.15 \$411.72 \$1,078.80 \$18,068 \$52,619 ining Fun 2007-08 \$135,409 \$38,626 \$21,752 \$195,787 rsity librar 2007-08 3,484 477.5 42,622 440	2009-10 \$150.87 \$632.35 \$322.71 \$954.11 \$473.32 \$1,040.35 \$18,270 \$52,822 ds (in tho 2008-09 \$141,399 \$34,115 \$24,314 \$199,829 ries) 2008-09 3,034 549.4 52,201 610	2010-11 \$173.26 \$654.74 \$371.18 \$1,002.58 \$544.39 \$1,196.47 \$19,841 \$54,392 usands, m 2009-10 \$179,525 \$17,170 \$18,596 \$215,291 2009-10 2,217 360.6 53,691 746	2011-12 \$192.84 \$698.39 \$420.78 \$1,052.18 \$610.10 \$1,262.18 \$21,333 \$55,884 ay not sur 2010-11 \$165,446 \$19,262 \$18,770 \$203,478 2010-11 2,307 360.8 72,825 771	2012-13 \$212.09 \$717.64 \$477.70 \$1,109.10 \$656.38 \$1,323.45 \$22,944 \$57,495 In to total 2011-12 \$148,421 \$15,171 \$26,668 \$190,260 2011-12 2,314 361.5 80,758 778	2013-14 \$215.55 \$721.10 \$479.32 \$1,110.72 \$688.11 \$1,355.18 \$24,259 \$58,810 due to rou 2012-13 \$154,715 \$18,094 \$27,375 \$200,183 2012-13 2,327 376.2 86,570 887	2014-15 \$215.55 \$721.10 \$479.32 \$1,110.72 \$688.11 \$1,355.18 \$24,611 \$60,162 anding) 2013-14 \$174,301 \$20,989 \$34,842 \$230,133 2013-14 2,442 393.9 95,299 1,047	2015-16 \$215.55 \$721.10 \$479.32 \$1,110.72 \$688.11 \$1,355.18 \$24,611 \$60,162 2014-15 \$149,605 \$24,028 \$27,195 \$200,828 2014-15 2,819 1,244.6 119,385 1,064

Table of Contents

This 2015-16 Florida State University Fact Book provides the most current data available for a general description of the activities of the university. Student information is provided through the Fall 2015 semester, or the 2014-15 academic year for annual figures. Other data are as current as could be obtained at the time of publication. A version of this fact book and an archive of past editions may be found online at: <u>ir.fsu.edu/Factbooks/</u>.

INTRODUCTION

	Florida State University Perspective	2
	Seal of Florida State University	
	History of Florida State University	4
	Accreditations	
	Governing Boards - Florida State University's Board of Trustees	
	Governing Boards - State University System	
	Historical Presidents and Current Officers of the University	
	Organizational Structure	
	Operating Budget, 2015-16	
	Education and General Allocated Resources by Program Component, 2015-16	
	Faculty Senate	
	External Sources for Research, Service, and Training Funds	
	Tallahassee/Leon County, Florida	16
STUD	ENTS	
	Student Characteristics, Fall 2015	18
	First Time in College (FTIC) Admission Statistics	19
	New Student Headcount by Residency	
	Headcount Enrollment (by Gender, Ethnicity, Level, Status, Campus, and Age), Fall Semesters	
	Headcount Enrollment (by School/College), Fall Semesters	
	Geographical Origin of Students by Florida County, Fall Semesters	
	Geographical Origin of Students by State, Fall Semesters	
	Geographical Origin of Students by Country, Fall 2015	
	Geographical Origin of First Time in College (FTIC) Students by Florida County, Fall 2015	
	First Time in College (FTIC) Students by High School and State, Fall 2015	
	Florida Community/Junior/State College Transfers to FSU, Fall Semesters	
	Retention and Graduation Rates for Full-Time FTICs	
	Retention and Graduation Rates for Full-Time Transfers	
	Total Student Credit Hours by Course Level and Class Level, Fall 2015	
	State Fundable Student Credit Hours by Department, Fall 2015	
	State Fundable Student Credit Hours and Headcount by Level/Semester	
	Annual Full-Time Equivalent (BOG-Defined FTE) Enrollment (2009-10 through 2014-15 by Department)	
	Annual FTE Enrollment by College (2009-10 through 2014-15)	
	Headcount Summaries by Academic Department (Fall 2013 – Fall 2015)	
	Headcount Summaries by College, Fall Semesters (Fall 2011 – Fall 2015)	
	Degrees Awarded by Program: 2014-15 (Summer, Fall, Spring)	
	Degrees Awarded by College by Year (2009-10 – 2014-15)	
	Enrollment History: Headcount by Level (Fall Terms Since 1905)	
	Residence of Alumni by State	
	Residence of Alumni by State Residence of Alumni by Florida County	
	•	
	Panama City Campus Student Headcount Enrollment, Fall Semesters	
	Distance Learning Course Enrollment and Student Credit Hours	
	Enrollment by Location (Campus, Site, International Location)	6/

Table of Contents

FACULTY AND STAFF		
Faculty Characteristics and Citations		69
Faculty Positions		
Fall Headcount & Annual Student FTE pe	er Filled Faculty Positions	71
Mean Salary by Rank for Nine-Month Fille	ed Faculty, 2015-16	
Faculty Salary Trends		
College of Medicine Faculty		
Employee Raise Information - Percentages	s	
Sources of Doctoral Degree, Instructional	Faculty	76
Tenured Faculty by Age, 2015-16		
Full-time Employees by Occupational Cate	egory, Ethnicity and Gender, Fall 2015	
AWARDS AND HONORS		
Eminent Scholar Chairs		80
Eppes, Daisy Parker Flory, and McKenzie	Professors	81
The President & Provost's Named Profess	sorship Program	82
	rs	
Florida State University Distinguished Tea	ichers	86
University Teaching Awards		87
Developing Scholar and Graduate Faculty	Mentor Awards	91
University Advising Awards		
Distinguished Research, Research Mentor,	, Innovative Education Awards	94
Other Faculty and University Dignitary Ho	onors and Awards	
e ,		
Honorary Degrees Awarded and Westcott	Distinguished Service Medal Recipients	
SUPPORT SERVICES		
Institutes and Research Centers		101
FSU Buildings - Some Facts		
FSU Buildings - Gross Square Feet and No	umber of Rooms	
Net Assignable Square Footage (NASF) by	y College	
Florida State University Site and Acreage I	Holdings	
	elopment (CAPD)	
Division of Student Affairs		112
, e		
O		
Florida State University Ensembles		
Florida State University Flying High Circu	S	
APPENDIX		
•	Inventory as of July 2015	
Glossary		Appendix B

The Florida State University Fact Book is published annually by the Office of Institutional Research. In conjunction with the entire Institutional Research staff and departments across campus, information is compiled by Andrew Brady. Inquiries may be directed to Mr. Brady, abrady@fsu.edu, or to Richard Burnette, Director of Institutional Research, rburnette@admin.fsu.edu.

Pictures in this year's book include: President John Thrasher; The University Center; Distinguished Teacher Lisa Scott; Lawton Award winner Joseph Schlenoff; Dodd Hall; and Seminole Tribe Members attending FSU's Homecoming.

Sincere thanks are extended to those offices that provided data or otherwise assisted in the production of this publication.

Introduction




Photo: FSU Photo Lab

President John Thrasher

Mission, Vision, and Strategic Priorities of Florida State University

Prologue: Florida State University was founded in 1851 and has developed from one of the nation's preeminent women's colleges into a comprehensive graduate-research university, offering a broad array of academic and professional programs at all degree levels.

Mission: Florida State University preserves, expands, and disseminates knowledge in the sciences, technology, arts, humanities, and professions, while embracing a philosophy of learning strongly rooted in the traditions of the liberal arts. The university is dedicated to excellence in teaching, research, creative endeavors, and service. The university strives to instill the strength, skill, and character essential for lifelong learning, personal responsibility, and sustained achievement within a community that fosters free inquiry and embraces diversity.

Vision: Florida State University will be one of the world's premier institutions of higher education, devoted to transforming the lives of our students, shaping the future of our state and society, and offering programs of national and international distinction in a climate of inquiry, engagement, collegiality, diversity, and achievement.

Strategic Priorities:

Strategic Priority 1.0 - Recruit and graduate outstanding and diverse students.

Goal 1.1 - Florida State University will be a school of choice for talented students.

Goal 1.2 - Florida State University will be a leader in overall graduation rates by ensuring that students (undergraduate, graduate, and professional) progress toward the degree in a timely manner.

Strategic Priority 2.0 - Enrich the student experience while supporting and improving undergraduate, graduate, and professional education.

Goal 2.1 - Florida State University will provide an undergraduate experience unsurpassed in developing well-rounded students who demonstrate excellence in their majors, exceptional leadership, and the ability to engage in lifelong learning, and contribute to a diverse and global society.

Goal 2.2 - Create an engaged intellectual community among faculty and students that fosters excellence and communication across disciplines, and prepares graduate and professional students to succeed in the 21st-century global workforce.

Strategic Priority 3.0 - Recruit, develop, and retain outstanding and diverse faculty and staff.

Goal 3.1 - Recruit and hire outstanding employees at all levels.

Goal 3.2 - Create and maintain a harmonious, diverse, inclusive, and high-performing work environment.

Strategic Priority 4.0 - Enhance research and creative endeavors.

Goal 4.1 - Increase the quality and quantity of research and creative endeavors.

Goal 4.2 - Expand the number of nationally or internationally recognized interdisciplinary academic programs.

Goal 4.3 - Increase investments and external support to ensure administrative and academic sustainability for research & creative endeavors.

Strategic Priority 5.0 - Foster academic excellence.

Goal 5.1 - Accommodate and expand a collaborative campus.

Goal 5.2 - Develop the skills and provide opportunities for lifelong learning.

Goal 5.3 - Continue to promote a culture of academic and professional integrity.

Goal 5.4 - Foster global citizenship.

Goal 5.5 - Allocate resources to reward and sustain excellence.

Goal 5.6 - Promote excellence in technology applications and services.

Strategic Priority 6.0 - Ensure operational excellence while maintaining financial integrity.

Goal 6.1 - Optimize organizational performance.

Goal 6.2 - Ensure a safe and secure campus.

Goal 6.3 - Foster a spirit of service excellence.

Goal 6.4 - Achieve excellence in the physical campus environment.

Goal 6.5 - Achieve excellence in the sustainable campus environment.

Goal 6.6 - Make Florida State University an exemplar of mentoring programs for students, staff, and faculty.

Strategic Priority 7.0 - Strengthen the public service mission of the university.

Goal 7.1 - Foster a university commitment to problem solving.

Strategic Priority 8.0 - Build the university's national reputation.

Goal 8.1 - Develop and communicate excellence at the university.

Note: On February 26, 2009, the FSU Board of Trustees approved the prologue, mission, vision, strategic priorities, supporting goals, and initiatives (not included herein), submitted by the 22-member Strategic Planning Committee. More information is available online at: strategicplan.fsu.edu

Florida State University Perspective

Overview

Florida State University is a public, fully accredited, coeducational research institution, and one of twelve units within the Florida State University System directed by the Florida Board of Governors. Located in Tallahassee, Florida's capital city, the University affords students and faculty opportunities for interaction with state and federal agencies for internships, research, and part-time employment, as well as a myriad of social, cultural, and recreational activities. The main campus is located on 476.0 acres in Tallahassee with other facilities owned in Leon, Bay, Collier, Franklin, Sarasota, and Gadsden counties, and leased in Escambia, Jackson, Leon, Orange, Palm Beach, St. Lucie, and Volusia counties in Florida, and other locations overseas. The University owns a total of 1,650.1 acres.

Founded in 1851, Florida State University is a comprehensive, national, graduate-research university offering more than 300 outstanding academic and professional degrees in top flight programs ranging from Business and Physics to Music and Creative Writing. Florida State University provides extraordinary opportunities for undergraduate students to build a strong foundation in their chosen fields; study abroad at the University's overseas campuses; engage in scores of service activities; benefit from world class library and technical facilities; participate in extensive intramural and recreational events; and interact with some of the finest students and faculty in the nation in a distinctive, welcoming environment. The University instills the strength, skill, and character essential for lifelong learning, personal responsibility, and achievement.

With 16 colleges, plus the Graduate School, students may take courses of study leading to the baccalaureate degree in 107 degree programs, to the master's degree in 125 degree programs, to the advanced master's degree in 1 program, to the specialist degree in 25 degree programs, to the doctorate degree in 80 degree programs, and to the professional degree in 3 degree programs. The academic divisions are the Colleges of Applied Studies; Arts & Sciences; Business; Communication & Information; Criminology & Criminal Justice; Education; Engineering; Fine Arts; The Graduate School; Human Sciences; Law; Medicine; Motion Picture Arts; Music; Nursing; Social Sciences & Public Policy; and Social Work.

Approximately 85 percent of the students enrolled at FSU attend full time. Undergraduates comprise 78.3 percent and graduate students 18.9 percent of the total enrollment of 41,473 students in the Fall of 2015. The remaining 2.8 percent are considered unclassified. The average age of all students is 22.6; of undergraduates, 20.9; and of graduate students, 28.5.

The State University System operates under the supervision of the Board of Governors, State of Florida. Florida State University is governed by a Board of Trustees, which was established in July, 2001. The twelve governor-appointed members of the Board of Trustees are: Edward "Ed" Burr (Chair), Leslie "Les" Pantin (Vice Chair), Maximo Alvarez, Kathryn Ballard, William "Billy" Buzzett, Emily Fleming "June" Duda, Joseph "Joe" Gruters, Mark Hillis, Craig Mateer, Bob Sasser, Brent W. Sembler, and Susan Fiorito (faculty representative). A thirteenth member of Florida State University's Board of Trustees is the current student body president, Nathan Molina.

Research and Special Programs

Florida State University has built a reputation as a strong research center in both the sciences and the humanities. It is expected that more than \$200 million in external funds will be generated this year by the faculty and administration as supplements to state funds used for research. These external funds are in the form of contracts and grants from private foundations, industries, and government agencies, and are used to support research, improve research facilities, and provide stipends for graduate students.

Florida State is well known in the natural sciences for its basic research programs in biology, chemistry, meteorology, nuclear science, oceanography, physics, and psychology. Strong basic and applied research programs are also found in computer science, geology, mathematics, and statistics. As a nationally recognized center of excellence in graduate training in the visual and performing arts, the University offers professional training in music, theatre, and dance performance and theory.

FSU International Programs has over 50 years of experience in providing students with extraordinary study abroad experiences. Through our more than 60 academic programs, students can choose to study in over 20 locations throughout the world. Program opportunities include spring, summer and fall semesters at our four study centers, summer terms in additional locations, Spring Break programs, First Year Abroad for incoming freshmen, and international internships. The year-round study centers are located in Florence, Italy; London, England; Panama City, The Republic of Panama; and Valencia, Spain. Summer programs are currently being offered in locations including China, Costa Rica, Croatia, Czech Republic, France, Germany, Israel, Peru, Russia, Switzerland, and Turkey. FSU credits are earned for all courses and are transferable within the US university system, in accordance with each student's home university regulations.

FSU operates the Ringling Center for the Cultural Arts in Sarasota, which includes the John and Mable Ringling Museum of Art, the largest museum/university complex in the nation. Also on the property and operated by FSU is the Florida State University Center for the Performing Arts, which houses the Asolo Repertory Theatre.

Florida State University has both an Air Force and an Army Reserve Officers' Training Corps (ROTC) program. FSU students may apply for admission to the Navy ROTC Program offered through Florida Agricultural and Mechanical University in Tallahassee.

FSU is a founding member of the Florida LambdaRail, a consortium of universities created to facilitate advanced research, education, & economic development activities. The network consists of 1,540 miles of dark fiber/optical equipment, operating at 10 gigs/sec. & allowing up to 32 independent networks to exist. FSU has a supercomputing grid that enables researchers to use high capacity computing to support complex investigations.

Florida State University Perspective

University Libraries provide collections, resources and services to enhance the learning, teaching, research, and service activities of the Florida State University. The Libraries' collections include over 4.0 million titles and the web site offers access to more than 1,064 databases and 119,385 electronic journals. Materials not available online or at the libraries may be requested through interlibrary loan or through the statewide UBorrow system, offering FSU faculty and students over 15 million books from 39 other state university and college libraries. The Library Express Delivery Service delivers books and articles to faculty, post-docs, graduate, teaching and research assistants on a daily basis. With almost 2 million visitors each year, Strozier Library, FSU's largest library, is open 134 hours each week, providing around-the-clock research assistance and other services like free academic tutoring and a robust range of academic support throughout the day and late into the night.

The FSU Libraries include 8 libraries on campus: the Robert Manning Strozier Library, Paul A. M. Dirac Science Library, Mildred and Claude Pepper Library, Warren Allen Music Library, Harold Goldstein Library and Information Studies Library, College of Law Library, College of Medicine Medical Library, and the College of Engineering Library. Library materials and services are also available at the FSU Panama City Campus, as well as International Programs study centers in London, Florence, and Panama, and a collection of art and related materials at the John and Mable Ringling Museum of Art in Sarasota, Florida.

Among the special programs which have won national or international distinction in research are the Program in Nuclear Research, Institute for Molecular Biophysics, FSU Marine Laboratory, Center for Music Research, Learning Systems Institute, FSU Proton-Induced X-Ray Emission (PIXE) Laboratory, FSU Institute of Science and Public Affairs, & the College of Motion Picture Arts.

In 1990, the National Science Foundation announced that FSU would be the home of the National High Magnetic Field Laboratory. A joint project with the University of Florida and Los Alamos National Laboratory, the lab became the nation's top center for research on magnets millions of times more powerful than the Earth's magnetic field. This facility is the first national lab to be located in Florida and went into operation in 1994. Research at the lab is conducted in such diverse fields as biology, materials science, medicine, physics, chemistry, engineering, and superconductivity.

Online Resource: Florida State University's website can be accessed at http://www.fsu.edu



Seal of Florida State University

The seal of Florida State University, which was designed by the combined talents of the Art and Classics Departments, has its origins in the first decade of the 20th century during the administration of President Albert A. Murphree. It was updated in the year 2000 to accurately reflect the year that Florida State University was created, 1851. In 2005, minor cosmetic updates were made.

The torches of the seal symbolize the fire given to man by the Greek god Prometheus. This fire enabled man to elevate himself above the animals and become human. The torches of the FSU seal symbolize the purpose of the University: the passing on of knowledge from generation to generation. The torch on the left is Vires: strength of all kinds, physical, moral and intellectual. The center torch is Artes: that which we acquire - knowledge which transcends skills, the appreciation of beauty. The torch on the right is Mores: customs, character and tradition. Through these three ideals the student is educated physically, mentally and morally.

Source: Florida State College for Women: Notes on the Formative Years, by William G. Dodd
Online Resource: The history of the FSU seal and university identity guidelines can be viewed at: http://unicomm.fsu.edu/brand/

History of Florida State University

Florida State University, one of the largest and oldest of the twelve institutions of higher learning in the State University System of Florida, had its beginning as early as 1823 when the Territorial Legislature began to plan a higher education system. In 1825 the Federal Government reserved two townships for the purpose of maintaining institutions of higher education in the territory, and on March 3, 1845, the United States Congress, in an act supplemental to the act admitting Florida as a state in the Union, added two more townships. These townships were granted to the State for the use of two seminaries of learning, one to be located east and the other west of the Suwannee River. The Legislature of the State of Florida in a Legislative Act of January 24, 1851, provided for the establishment of the two institutions of learning, their first purpose to be "the instruction of persons, both male and female, in the art of teaching all the various branches that pertain to a good common school education; and next to give instruction in the mechanic arts, in husbandry, in agricultural chemistry, in the fundamental laws, and in what regards the rights and duties of citizens."

By 1854 the City of Tallahassee had established a school for boys called the Florida Institute with the hope that the State could be induced to take it over as one of the seminaries, and in the 1854 session of the Legislature of Florida the City of Tallahassee presented a memorial asking that the institution west of the Suwannee be located in that city. That effort was not successful, but in 1856 the Intendant (Mayor) of Tallahassee again offered the Institute's land and building to the Legislature. Francis Eppes, who spent his formative years on the estate of his grandfather President Thomas Jefferson at Monticello in Virginia and shared his views of the importance to a democracy of a liberally educated citizenry, was the Mayor of Tallahassee who made the offer. This time they chose to accept the offer and designated Tallahassee as the site of one of the state seminaries because of its railway connections, its "salubrious climate," and its "intelligent, refined, and moral community." The bill to locate the Seminary in Tallahassee passed both houses and was signed by the Governor on January 1, 1857. On February 7, 1857, the first meeting of the Board of Education of the State Seminary West of the Suwannee River was held, and the institution began offering postsecondary instruction to male students. Francis Eppes served as President of the Seminary's Board of Education for eight years and instilled in the institution the Jeffersonian ideals which characterize it today. The school first became coeducational the following year (1858) when it absorbed the Tallahassee Female Academy, begun in 1843 as the Misses Bates School. Thus the West Florida Seminary, founded in 1851, began operating in 1857, only twelve years after Florida achieved statehood. It was located on the hill where the Westcott Building now stands, which has been the site of an institution of higher education longer than any other site in Florida.

Classes were held at the West Florida Seminary from 1857 until 1863, when the state legislature changed the name to The Florida Military and Collegiate Institute to reflect the addition of a military section which trained cadets. During the Civil War, cadets from the school, ranging in age from twelve to eighteen, fought in the Battle of Natural Bridge and helped make Tallahassee the only Confederate capitol east of the Mississippi not captured during the war. As a result of the brave action of the West Florida cadets in this battle, the Florida State University Army ROTC cadet corps today is one of only three in the nation authorized to display a battle streamer with its flag, which bears the words NATURAL BRIDGE 1865. After the end of the war in 1865, however, Union troops under General McCook descended upon Tallahassee and occupied the city (including campus buildings), remaining for more than a month.

Following the war, the institution entered a period of growth and development. In 1884 the first diplomas, Licentiates of Instruction, were awarded, and by 1891 the Institute had begun to focus clearly on what we would today call post-secondary education; seven Bachelor of Arts degrees were awarded that year. By 1897 the institution had evolved into the first liberal arts college in the state, and in 1901 it became Florida State College, a four-year institution organized in four departments: the College, the School for Teachers, the School of Music, and the College Academy. Florida State College was empowered to award the degree of Master of Arts, and the first master's degree was offered in 1902. That year the student body numbered 252 men and women, and degrees were available in classical, literary and scientific studies. In 1903 the first university library was begun. The following quote from the 1903 Florida State College Catalogue adds an interesting footnote to this period:

"In 1883 the institution, now long officially known as the West Florida Seminary, was organized by the Board of Education as The Literary College of the University of Florida. Owing to lack of means for the support of this more ambitious project, and also owing to the fact that soon thereafter schools for technical training were established, this association soon dissolved. It remains to be remarked, however, that the legislative act passed in 1885, bestowing upon the institution the title of the University of Florida, has never been repealed. The more pretentious name is not assumed by the college owing to the fact that it does not wish to misrepresent its resources and purposes."

In a 1905 reorganization of Florida's educational system by the Legislature, six state institutions of higher learning were consolidated into two when the University of Florida in Gainesville was established and designated a men's school and the Florida State College became a women's school called the Florida Female College. The male student body moved from Tallahassee to Gainesville, taking with it the fraternity system and the College football team, which had been state champions in 1902, 1903, and 1905. In 1909 the name of the college was changed to Florida State College for Women, an institution which grew to become the third largest women's college in the nation during the 1930's. The College became fully accredited in 1915, and a chapter of the National Honor Society of Phi Kappa Phi was installed in 1925, the year after the College was placed on the list of standard colleges and universities approved by the Association of American Universities and became a member of the Association of

History of Florida State University

American Colleges. In 1935 the first chapter of Phi Beta Kappa in the state, Alpha Chapter of Florida, was installed at the College, a mark of its status as a true liberal arts college

The year 1947 saw many changes. Demand by returning World War II veterans had brought men back to the campus in 1946 with the establishment of the Tallahassee Branch of the University of Florida, and on May 15, 1947, the Governor signed an act of the Legislature returning Florida State College for Women to coeducational status and naming it Florida State University. A permanent president's residence was acquired. The student body, numbering 4,056, chose a new alma mater and selected the Seminole as their mascot. The Flying High Circus was born, and football was started again when the first home game since 1905 was played in October. Three years later Campbell Stadium was built. The first Student Union was established and housed in the "O Club" on West Campus, a former Army Air Base which housed mainly male students and provided some classroom space three miles west of the main campus.

The 1950's brought further development and expansion to the University. To the colleges and schools which had existed since the Florida State College days (Arts and Sciences, Education, Home Economics, and Music) were added Library Science, Social Welfare (later split into Social Work and Criminology), Business, Journalism (discontinued in 1959), and Nursing. A student in the Department of Chemistry was awarded the University's first Ph.D. in 1952. A new building was completed for the Developmental Research School, which in 1905 had evolved from the High School and the College Academy of earlier days as the Observation and Practice School, created to provide on-site opportunities for experience and research to students in Education. Tully Gymnasium, Strozier Library, and the Business Building were completed to enhance the education of the everincreasing student population.

In the 1960's the University acquired the Shaw Poetry Collection, established the institutes of Molecular Biophysics and Space Biosciences, and constructed nine new buildings, including the Oglesby Union and the Fine Arts Building. During this period, the Panama Canal Branch was opened, and the Program in Medical Sciences was established. The first black student enrolled in 1962, and the first black Ph.D. candidates graduated in 1970. Programs in African American Studies and Women's Studies were established. Continuing the liberal arts tradition begun in the 1890's, the Liberal Studies Program required of all undergraduates was expanded and strengthened.

Before 1887 the institution's chief executive officer had the title Principal, but this was changed to President with the appointment of George Edgar in 1887. He was followed by Alvin Lewis in 1892, and Dr. A. A. Murphree in 1897. Dr. Murphree, who came to the Seminary in 1896, became president of Florida Female College in 1905. When he left to become president of the University of Florida in 1909, Dr. Edward Conradi became president of Florida State College for Women. In 1941, Dr. Doak S. Campbell became president. When Dr. Campbell retired as president of Florida State University on June 30, 1957, Dr. Albert B. Martin served as acting president until September 1, 1957, when Dr. Robert Strozier became president. At Dr. Strozier's death in April of 1960, Dr. Milton W. Carothers became acting president to serve until Dr. Gordon Blackwell took over the duties of president on September 16, 1960.

On February 1, 1965, Dr. John E. Champion became acting president replacing Dr. Gordon Blackwell, who resigned. Dr. Champion was named president on June 22, 1965; he resigned February 17, 1969, and Dr. J. Stanley Marshall was appointed acting president on the same date. On June 6, 1969, the Board of Regents named Dr. Marshall President; he resigned August 31, 1976. Dr. Bernard Francis Sliger became Interim President upon Dr. Marshall's resignation, and on February 7, 1977, the Board of Regents named Dr. Sliger President. At the Fall Meeting of the General Faculty on September 18, 1990, the Dean of the Faculties read a statement on Dr. Sliger's behalf announcing his resignation as president effective August 1, 1991. On March 11, 1991, Dr. Dale W. Lick was designated to succeed Dr. Sliger as president on August 1, 1991. After Dr. Lick's resignation on August 31, 1993, Dr. Sliger was again named Interim President. On November 29, 1993, H. Talbot "Sandy" D'Alemberte was designated president effective January 3, 1994. He was succeeded by Dr. Thomas K. Wetherell on January 6, 2003. Eric J. Barron took the position of 14th president on February 1, 2010. Following Barron's resignation, the Florida State University Board of Trustees named Dr. Garnett S. Stokes as Interim President effective April 2, 2014. John Thrasher became FSU's 15th president on November 6, 2014.

In each succeeding decade, Florida State University has added to its academic organization and presently is comprised of sixteen independent colleges. It has expanded from the original few acres and buildings to 404 buildings on 1,605 acres, including the downtown Tallahassee main campus of 476 acres, a farm which for many decades supplied the Florida State College for Women with food, the Seminole Reservation—a recreational facility, the Coastal and Marine Laboratory on the Gulf Coast, the FAMU/FSU College of Engineering facility, the National High Magnetic Field Laboratory and Division of Research at Innovation Park, and the branch campus in Panama City, Florida. One hundred and sixty-four years after its founding, Florida State University started the 2015-2016 academic year with a student population of over 41,000 and recognition as a major graduate research institution with an established international reputation.

Source: Office of the Dean of the Faculties

Online Resource: The history of Florida State University can be accessed online at http://www.ir.fsu.edu/FSU History.html

Accreditations

The Commission on Colleges of the Southern Association of Colleges and Schools serves as the accreditor for Florida State University. The University received its first accreditation in 1915. Discipline-specific accrediting agencies and governing bodies grant accreditation to some departments and programs.

departments and programs.	Degree	
College/School/Program	<u>Level</u>	Accrediting Agency
Florida State University	All	Southern Association of Colleges and Schools, Commission on Colleges (SACSCOC)
College of Applied Studies		
Nurse Anesthesia	M	Council on Accreditation of Nurse Anesthesia Educational Programs (COA)
College of Arts & Sciences		
Chemistry	В	American Chemical Society (ACS)
Computer Science Psychology	В М,Д	Computing Accreditation Commission of ABET The Clinical Psychology doctoral program is accredited by the American Psychological Association (APA); The Master's Program in Psychology with a Specialty in Applied Behavior Analysis is accredited by the Association for Behavior Analysis International.
College of Business	В,М,Д	The College of Business is Accredited by AACSB International, the
Business Administration	В,М,Д	Association to Advance Collegiate Schools of Business, for all its
Management	В,М	business programs.
Finance	В,М	
Marketing	В,М	
Risk Management/Insurance	B,M	
Real Estate	В	A CODE 1 1 1 AACCODE 1 1 11
Management Information Systems	B,M	Accounting is accredited separately by AACSB from the general college
Accounting	В,М В	college accreditation The Professional Golf Management major is accredited separately by
Hospitality Management	Б	the Professional Golf Association (PGA)
College of Communication and Information		
Communication Disorders	M	Council on Academic Accreditation in Audiology and Speech/ Language Pathology (CAA)
Information	M	American Library Association (ALA)
College of Education		
FSU Professional Education Unit	В,М	Council for the Accreditation of Educator Preparation (CAEP)
Combined Program in Counseling	,	1 /
Psychology & School Psychology	D	American Psychological Association (APA)
Career Counseling & Mental Health Counseling	S	Council for Accreditation of Counseling & Related Educational
		Programs (CACREP)
School Psychology	S	National Association of School Psychologists (NASP)
College of Engineering		
Civil Engineering	В	All bachelor's degree programs at the College of Engineering are
Electrical Engineering	В	accredited by the Engineering Accreditation Commission of ABET,
Mechanical Engineering	В	Inc., http://www.abet.org
Industrial Engineering	В	
Computer Engineering	В	
Chemical Engineering	В	
College of Fine Arts		
Dance	В,М	National Association of Schools of Dance (NASD)
Interior Design	В,М	Council for Interior Design Accreditation (CIDA) and National Association of Schools of Art & Design (NASAD)
Studio Art	В,М	National Association of Schools of Art & Design (NASAD)
Art Education	В,М,Д	National Association of Schools of Art & Design (NASAD), Council for the Accreditation of Educator Preparation (CAEP), and American Art Therapy Association (AATA)
Art History	В,М,Д	National Association of Schools of Art & Design (NASAD)
Theatre	В,М,Д	National Association of Schools of Theatre (NAST)

Accreditations

College/School/Program	Degree <u>Level</u>	Accrediting Agency
College of Human Sciences Dietetics Athletic Training/Sports Medicine Marriage & Family Therapy	B,M B D	Accreditation Council for Education in Nutrition & Dietetics (ACEND) Commission on Accreditation of Athletic Training Education (CAATE) Commission on Accreditation for Marriage & Family Therapy Education (COAMFTE)
College of Law	P	American Bar Association (ABA)
College of Medicine	P	Liaison Committee on Medical Education (LCME) of the Association of American Medical Colleges (AAMC), and the American Medical Association (AMA)
Residency Programs	Residency	Accreditation Council for Graduate Medical Education (ACGME)
College of Music Music Music Therapy Music Education	B,M,D B,M B,M,D	National Association of Schools of Music American Music Therapy Association (AMTA) & National Association of Schools of Music (NASM) Council for the Accreditation of Educator Preparation (CAEP) & National Association of Schools of Music (NASM)
College of Nursing	В,М,D	Commission on Collegiate Nursing Education (CCNE)
College of Social Sciences & Public Policy Public Administration Urban & Regional Planning	M M	Network of Schools of Public Policy, Affairs, and Administration (NASPAA) American Institute of Certified Planners/Association of Collegiate
Public Health	M	Schools of Planning/Planning Accreditation Board (PAB) Council of Education for Public Health (CEPH)
College of Social Work	В,М	Council on Social Work Education (CSWE)
KEY: B = Accredited Bachelor's program S = Accredited Specialist program		redited Master's program D = Accredited Doctoral program edited Professional program

Source: Office of the Provost

Florida State University is comprised of sixteen active colleges, plus The Graduate School

Current Name	Founded	Changes	Current Name	Founded	Changes
College of Arts & Sciences	1905	C	College of Law	1966	C
College of Education	1905		College of Criminology & Criminal Justice	1973	
College of Human Sciences	1918		College of Social Sciences & Public Policy	1973	
College of Music	1921		College of Communication	1973	2009***
College of Information	1947	2009***	School of Theatre	1973	2005**
The Graduate School	1947		College of Fine Arts	1973	2014****
College of Social Work	1949		FAMU/FSU College of Engineering	1981	
College of Business	1950		College of Motion Picture Arts	1988	
College of Nursing	1950		College of Medicine	2001	
School of Public Administration	1949	1959*	College of Communication & Information	n 2009	
School of Journalism	1950	1959*	College of Applied Studies	2010	
School of Engineering Science	1963	1972*			

^{*} Discontinued in the year noted.

Source: Office of the Provost; Office of Institutional Research

^{**} Absorbed by the College of Fine Arts (formerly College of Visual Arts, Theatre and Dance) in the year noted.

^{***} Merged to form the new College of Communication and Information in the year noted.

^{****}Changed name from the College of Visual Arts, Theatre and Dance to the College of Fine Arts in the year noted

Governing Boards - Florida State University's Board of Trustees

Florida State University's Board of Trustees

Edward Burr (Chair), of Jacksonville, is president and chief executive officer of GreenPointe Holdings, LLC, a diversified holding company he founded in 2008. After graduating from FSU College of Business with a B. S. in Accounting in 1979, he began his career with Coopers & Lybrand LLP. He founded the LandMar Group LLC in 1987 and led the company's creation of master-planned, award-winning communities in Florida and coastal Georgia. Mr. Burr also co-founded Hampton Golf & Lifestyles Management. He has served on Board of Trustees of the FSU Foundation, the board of the Seminole Boosters and the Executive Board of the FSU Center for Real Estate Education and Research in the College of Business.

Leslie Pantin (Vice Chair), of Miami, is serving his second term on the FSU Board of Trustees. He is the president of Pantin/Beber Silverstein Public Relations. In 2006, former Florida Gov. Jeb Bush appointed Pantin to a five-year term on the FSU Board of Trustees, where he served as chair of the Student Affairs Committee. In addition, Pantin has served on the FSU Alumni Association Board of Directors, the FSU Foundation Board of Directors and the Seminole Boosters Board of Directors. Pantin, who earned a bachelor's degree from Florida State in 1970, is the father of two FSU graduates. He is the recipient of several FSU Alumni Association awards, including the Bernard F. Sliger Award and the "Circle of Gold" award.

Maximo Alvarez, born in Havana, Cuba, received his bachelor's degree from Florida State University in 1969 and his Master's degree in 1970. Maximo founded Sunshine Gasoline Distributors, Inc, and grew the company from four gas stations to over 300 locations and supplier to another 250 branded retail facilities. Because of his humble beginnings, Maximo has always believed in helping the community as well as the industry in which he has spent most of his career. Maximo has been involved in the Florida Petroleum Marketers Association and was elected Chairman of the Board in 2000 and inducted into its Hall of Fame in 2005. Maximo has been married to his wife, Esther, for over forty years, and they have three children.

Kathryn Ballard, of Tallahassee, has a long history of charitable and community work, including service on the Board of Directors of the Florida Special Olympics, the Florida State University College of Human Sciences Board and the Board of Trustees of the Maclay School of Tallahassee. She also served as Chairman of Maclay School Capital Campaign. Mrs. Ballard has been honored for Outstanding Achievement by the Florida Trust for Historic Preservation and the Tallahassee/Leon County Historic Preservation Commission for her efforts to restore Tallahassee's historic Lively House. Mrs. Ballard graduated from Florida State University in 1987 with a Bachelor of Science degree from the College of Human Sciences.

William Buzzett, of Grayton Beach, has almost 30 years of experience in engineering, law, and development. After graduating from law school from Florida State University, Buzzett worked in private practice, for the Florida Legislature, as an Assistant General Counsel to Governor Bob Martinez, and as the Executive Director to the 1997-1998 Constitution Revision Commission. From 2001-2009, he worked for The St. Joe Company, and in 2011, Buzzett served as the Secretary of Florida's Department of Community Affairs. He is currently a partner with the law firm of Harrison, Rivard, Duncan & Buzzett, located in Panama City.

Emily Fleming Duda, of Oviedo, is an active member of the FSU Booster Club board, serving five years on the board's executive committee. She was awarded the Godfrey Smith Award for Outstanding Service to the board in 2000. Ms. Duda also served on the board of directors of the Florida Leadership Program for Agriculture and Natural Resources, which is administered through the University of Florida Institute for Food and Agricultural Sciences.

Joseph Gruters, of Bradenton, is an accountant with Shinn and Company LLC in Bradenton and the chairman of the Republican Party of Sarasota. In addition, he is the immediate past chairman of the Sarasota County Planning Commission. He serves as a member of the board of the Humane Society of Sarasota County and the Florida Sports Foundation. Gruters holds a Bachelor of Science degree from Florida State and an M.B.A. from the University of South Florida.

Mark Hillis, of Winter Park, earned a bachelor's degree from the FSU College of Business in 1964 and a J.D. from the Woodrow Wilson College of Law. He served for 33 years as first vice president for SunTrust Bank in Atlanta. He is a retired major from the U.S. Marine Corps. Mr. Hillis has served on the FSU College of Business Board of Governors since 1989. Since 2003, he has served on the College of Business Real Estate Executive Advisory Board. A lifetime member, he served on the Alumni Association Board of Directors from 1993 to 2002. From 1995 to 2008 he was a member of the FSU Foundation Board of Trustees.

Craig Mateer, of Orlando, is the CEO and Founder of Orlando based Bags Inc. Mateer graduated from Florida State University with a bachelor's degree in 1988 after attending the university on a basketball scholarship. Shortly after graduation, Mateer founded his first valet parking company which he has transformed into Bags Inc., a company that operates in more than 250 cities worldwide. Mateer is an active philanthropic supporter of the disadvantaged, multiple health initiatives, and has served on numerous community boards. Craig's supports FSU as a member of the prestigious Micco Club, the FSU Varsity Club, and a Seminole Boosters Platinum Chief. Mr. Mateer resides in Orlando, Florida, and has 4 children.

Bob Sasser, of Norfolk, Virginia, is the Chief Executive Officer of Dollar Tree Stores, the nation's largest discount variety store. Bob is a graduate of Florida State University with a Bachelor of Science degree in Marketing. He was inducted into the College of Business Hall of Fame in 2009 and returns to FSU when possible to share his experience and ideas with students and faculty. Bob serves on the FSU Board of Trustees and the Foundation Board of Trustees. He is a lifetime member of the FSU Alumni association, a member of Seminole Boosters, a Double Golden Chief and a member of the FSU Presidents Club.

Brent W. Sembler, of St. Petersburg, is vice chairman of The Sembler Company. Mr. Sembler serves on the boards of the Republican Jewish Coalition, Gulf Coast Community Care and All Children's Hospital. He is a past member of Shorecrest Preparatory School's Board of Trustees. He and his wife, Debbie, established a philanthropic fund that benefits numerous Bay Area charities. Mr. Sembler earned a B.S. degree from Florida State University in 1980. He and his wife have a daughter and two sons, one of whom currently attends Florida State University.

Susan Fiorito, is currently the Chair and Jim Moran Professor of Entrepreneurship, Strategy & Information Systems. She has taught at the University level since the early 1980s. In addition to teaching nearly 25 years at FSU, she has also taught and conducted research at the University of Iowa, Florida International University, and the University of Stirling in Scotland.

Nathan Molina, of Miami, Florida State University's student body president, is the 13th member of the Board of Trustees.

Online Resource: The Florida State University Board of Trustee's website can be accessed online at http://trustees.fsu.edu/

Governing Boards - State University System

State Board of Education

The mission of the Board of Education is to increase the proficiency of all students within one seamless, efficient system, by providing them with the opportunity to expand their knowledge and skills through learning opportunities and research valued by students, parents, and communities, and to maintain an accountability system that measures student progress toward the following goals: highest student achievement, seamless articulation and maximum access, skilled workforce and economic development, and quality efficient services. The eight-member Board, which consists of seven appointed members, plus the automatic inclusion of the Commissioner of Education, are:

Marva Johnson (Chair) Winter Garden
John R. Padget (Vice Chair) Key West
Pam Stewart (Commissioner of Education) Tallahassee

Gary Chartrand Ponte Vedra Beach

Tom Grady Naples
Rebecca Fishman Lipsey Aventura
Michael Olenick Palm City
Andy Tuck Sebring

Online Resource: the website for the Florida Department of Education can be accessed online at: http://www.fldoe.org/

Florida Board of Governors

The Board of Governors is comprised of seventeen members, fourteen of whom are appointed by the Florida Governor and confirmed by the Florida Senate for a term of seven years. The remaining members include the Chair of the Advisory Council of Faculty Senates, the Commissioner of Education, and the Chair of the Florida Student Association. The Board oversees the operation and management of the Florida public university system's twelve institutions.

The Board of Governors are:

Thomas G. Kuntz (Chair) Ned C. Lautenbach (Vice Chair)

Pam Stewart (Commissioner of Education)

Kathy Robinson (Chair of the Advisory Council of Faculty Senates of Florida)

Jacob Hebert (Chair of the Florida Student Association)

Richard A. Beard III Dean Colson Daniel Doyle, Jr. Patricia Frost

H. Wayne Huizenga, Jr. Darlene L. Jordan

Alan Levine Wendy Link

Edward Morton Norman D. Tripp

Fernando J. Valverde

14th appointed position currently vacant

Winter Park Naples Tallahassee

University of North Florida University of West Florida

Tampa Coral Gables Tampa Miami Beach West Palm Beach Palm Beach Naples

West Palm Beach

Naples

Fort Lauderdale

Miami

Online Resource: the website for the Florida Board of Governors can be accessed online at: http://www.flbog.org/

Chancellor of Florida's Colleges and Universities

Marshall Criser III

Marshall Criser III is chancellor of the State University System of Florida. He is the former president of AT&T Florida and a longtime education leader in the state. He took office as chancellor in January of 2014. Criser is in his fourth year as the Florida House Speaker's appointee to the Higher Education Coordinating Council, a role he began as a representative of the business community and continues as chancellor. He is a member of the Scripps Research Institute Board of Trustees in California and the Florida Council of 100, where he is a former chair.

Online Resource: Read more about Marshall Criser III online at: http://www.flbog.org/about/chancellor/bio.php

Historical Presidents and Current Officers of the University

Presidents of the University Since 1887*

George Edgar Alvin Lewis Albert A. Murphree Edward Conradi	1887 – 1892 1892 – 1897 1897 – 1909 1909 – 1941
Doak S. Campbell Albert B. Martin (Acting President)	1941 – 1957 1957
Rober M. Strozier Milton W. Carothers (Acting President)	1957 – 1960 1960
Gordon W. Blackwell John E. Champion (Acting President)	1960 – 1965 1965
John E. Champion	1965 – 1969
Stanley Marshall (Acting President) Stanley Marshall	1969 1969 – 1976
Bernard F. Sliger (Interim President) Bernard F. Sliger	1976 – 1977 1977 – 1991
Dale W. Lick Bernard F. Sliger (Interim President)	1991 – 1993 1993
Talbot "Sandy" D'Alemberte	1994 – 2002
T.K. Wetherell Eric J. Barron Cornett S. Stokes (Interim President)	2003 - 2010 $2010 - 2014$ 2014
Garnett S. Stokes (Interim President) John Thrasher	2014 –

^{*}Prior to 1887, the school's executive officer was called the principal.

Source: Office of the President

Online Resource: The Office of the President's website can be accessed online at http://president.fsu.edu/

President John Thrasher

John Thrasher, a Florida State University alumnus and former state legislator, is the university's 15th president. His term began on November 6, 2014, and he assumed office on November 10, 2014.

Thrasher earned a bachelor's degree in business from Florida State in 1965. He subsequently joined the U.S. Army where he received the Army Commendation Medal in Germany and was awarded two Bronze stars for his service in Vietnam. He was honorably discharged as a captain in 1970. Thrasher then returned to his alma mater to earn a law degree with honors in 1972.

From 2001 to 2005, Thrasher was the first chair of Florida State University's Board of Trustees. Born in Columbia, S.C., Thrasher grew up in Jacksonville after moving to Florida in 1949. He and his wife, Jean, have 3 children and 8 grandchildren.

Senior Administration Team of Florida State University

Provost & Executive Vice President for Academic Affairs	Sally McRorie
Vice President for Faculty Development and Advancement	Janet Kistner
Vice President - Finance and Administration	Kyle Clark
Vice President for Research	Gary K. Ostrander
Vice President for Student Affairs	Mary B. Coburn
Vice President for University Advancement	Thomas W. Jennings
Associate Vice President for Governmental Relations	Kathleen Daly
Assistant Vice President for University Communications	Browning Brooks
Chief of Staff	David Coburn
General Counsel	Carolyn Egan

Others Reporting Directly to the President

Director, Student Veterans Center

Deputy Chief of Staff

Athletics Director

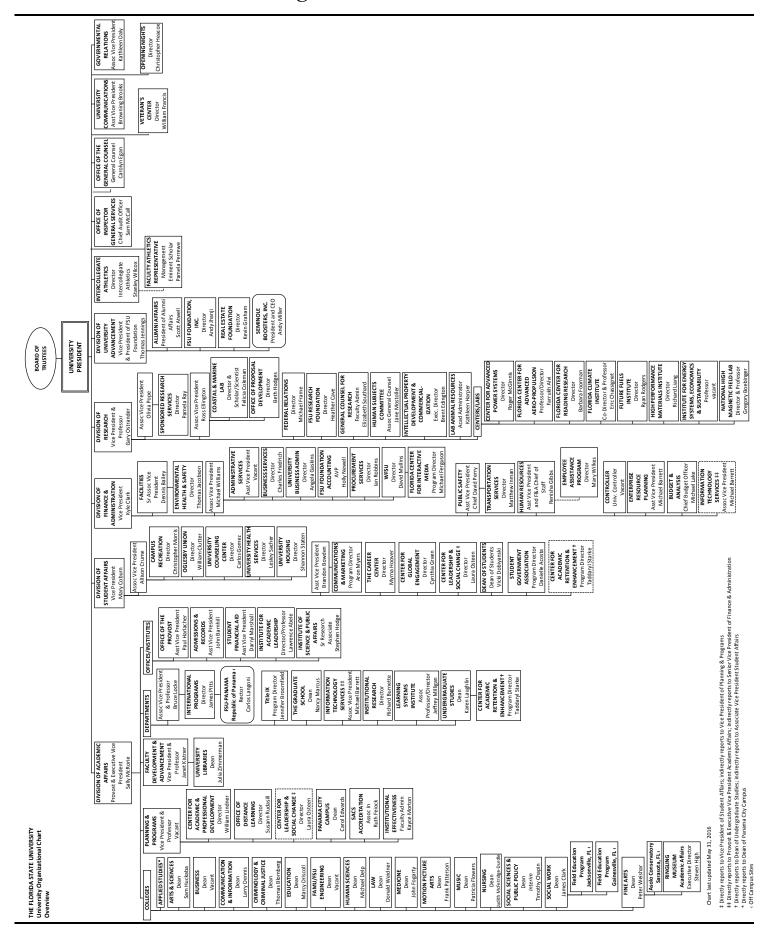
Billy Francis

Elizabeth E. Hirst

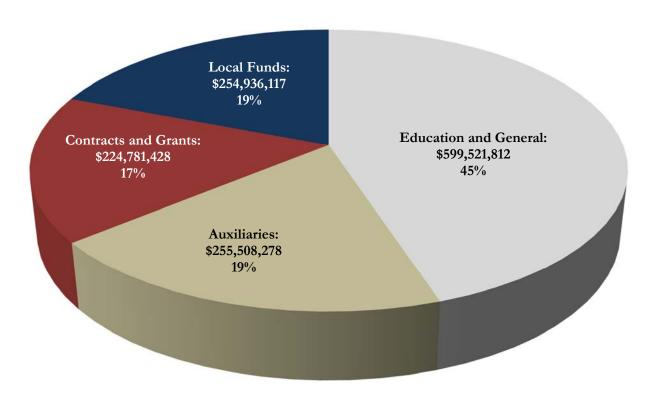
Stan Wilcox

Online Resource: A directory for the senior administration team of Florida State is available online at http://president.fsu.edu/staff/

Organizational Structure



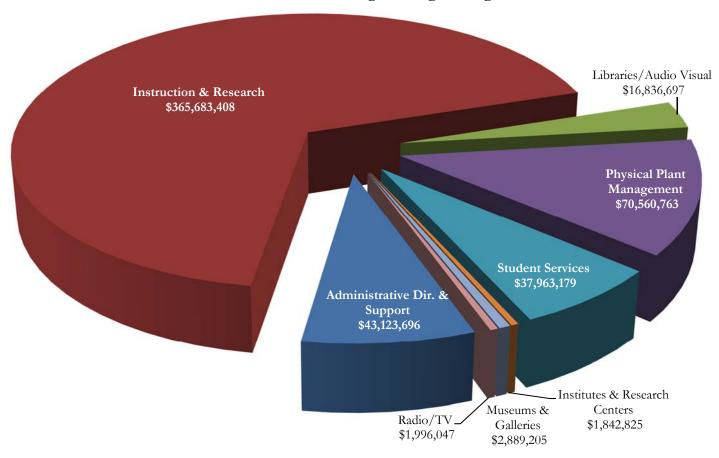
Operating Budget 2015-16



	Budget	% of Total
Education and General		
Non-Medicine	\$540,895,820	
Medicine	\$45,626,307	
Medical	<u>\$12,999,685</u>	
Education and General Total	\$599,521,812	44.9%
Auxiliary Enterprises		
Working Capital	\$54,986,911	
Auxiliary Operations	\$167,837,158	
Debt Services	<u>\$23,051,306</u>	
Auxiliary Enterprises Total	\$245,875,375	18.4%
Auxiliary (Florida Medical Practice Plan)	\$9,632,903	0.7%
Contracts and Grants		
Sponsored Research	\$211,252,388	
Developmental Research School	<u>\$13,529,040</u>	
Contracts and Grants Total	\$224,781,428	16.8%
Local Funds		
Student Activities	\$20,853,890	
Student Financial Aid	\$140,570,794	
Intercollegiate Athletics	\$86,327,052	
Vending	\$648,149	
Technology Fee	<u>\$6,536,232</u>	
Local Funds Total	\$254,936,117	19.1%
Total	\$1,334,747,635	100.0%

Source: FSU 2015-16 Operating Budget
Online Resource: The Budget Office's website can be accessed online at http://www.budget.fsu.edu/

Florida State University Allocated Resources Chart does not include FAMU/FSU College of Engineering or FSU Medicine



Florida State University (Non-Medicine)	Budget	<u>Percentage</u>
Instruction and Research	\$365,683,408	67.6%
Physical Plant Management	\$70,560,763	13.0%
Administrative Direction & Support Services	\$43,123,696	8.0%
Student Services	\$37,963,179	7.0%
Libraries/Audio Visual	\$16,836,697	3.1%
Museums and Galleries	\$2,889,205	0.5%
Institutes & Research Centers	\$1,842,825	0.3%
Radio/TV	<u>\$1,996,047</u>	0.4%
Total	\$540,895,820	100.0%
Florida State University (Medicine)		
Instruction and Research	\$45,016,910	98.7%
Libraries/Audio Visual	\$518,137	1.1%
Administrative Direction & Support Services	\$91,260	0.2%
Total	\$45,626,307	100.0%
FAMU/FSU College of Engineering		
Instruction and Research	\$11,658,366	89.7%
Physical Plant Management	\$1,341,319	10.3%
Total	\$12,999,685	100.0%

Source: Florida State University 2015-16 Beginning Operating Budget

Online Resource: The Budget Office's website can be accessed online at http://www.budget.fsu.edu/

Faculty Senate

The nature of faculty involvement in the governance system of Florida State University is set forth in the Constitution of the University, which designates the Faculty Senate as the basic legislative body of the institution. This structure has been in place since May, 1931, when an amendment to the institution's constitution establishing the Senate was adopted by the general faculty and approved by the Board of Control of the state. A number of major amendments have been made since that time relating to elections, committees, and other matters. Prior to 1974 the President of the University was the presiding officer of the Senate, but an amendment that year changed the procedure to stipulate that the Senate elect annually its own President from the elected Senators comprising the body.

The Faculty Senate is composed of at least one elected representative from each college and school and one representative each from the Librarians and the Developmental Research School. Except for the two latter representatives, only full-time instructors, assistant professors, associate professors, and professors are eligible for representation in and election to the Senate. Senators serve two-year terms which begin at the April meeting of the Senate, at which time the President of the Senate is elected. The Steering Committee is composed of seven members elected by the voting members of the Senate to staggered twoyear terms; the President of the Senate serves as chair of the committee.

The Faculty Senate formulates measures for maintaining a comprehensive educational policy and for maximum use of the University's intellectual resources. It determines and defines University-wide policies on academic matters, including Liberal Studies policy, admission, grading standards, and requirements for the awarding of degrees. The Senate may also formulate opinions on any subject of interest to the University and adopt resolutions thereon.

Presidents of the Faculty Senate

Waxaa C. Minnials	1072 74	Leo Sandon	1000 00
Wayne C. Minnick	1973-74		1988-90
Fred L. Standley	1974-75	Alan Mabe	1990-92
Wayne C. Minnick	1975-76	Fred Leysieffer	1992-94
James E. Pitts	1976-77	Marilyn Young	1994-96
Gregory R. Choppin	1977-78	Marie Cowart	1996-98
James E. Pitts	1978-79	Robley Light	1998-00
Clifford K. Madsen	1979-80	Karen Laughlin	2000-02
Fred L. Standley	1980-81	Valliere Richard Auzenne	2002-05
Katherine B. Hoffman	1981-82	James Cobbe	2005-07
H. Frederick Kreimer	1982-83	Jayne Standley	2007-09
Steve Edwards	1983-85	Eric C. Walker	2009-11
*H. Frederick Kriemer	1984-85	Sandra Lewis	2011-13
Merrill B. Hintikka	1985-87	Gary Tyson	2013-15
**James E. Pitts	1987-88	Susan Fiorito	2015-

- Elected Senate President for the remainder of Dr. Edwards' term when Edwards became the Dean of the Faculties.
- After the death of Dr. Hintikka on January 1, 1987, Dr. Pitts was authorized to fulfill functions of the President for the remainder of the term. Dr. Pitts was elected President for the 1987-88 term.

2016-2017 Steering Committee

Susan Fiorito (President) Business Todd Adams Arts and Sciences Bridgett Birmingham Strozier Library Eric Chicken Arts and Sciences Melissa Gross Communication & Information

Kristine Harper Arts and Sciences Sandra Lewis Education

Javne Standley Music

Online Resource: The Faculty Senate's website can be accessed online at: http://facsenate.fsu.edu/

External Sources for Research, Service, and Training Funds

Source of Awards

Source Federal Government Percent of all Awards	2012-13 \$154,714,612 77.3%	2013-14 \$174,301,392 75.8%	2014-15 \$149,605,167 74.5%
Central Intelligence Agency	\$239,941	\$0	\$0
Corporation for National & Community Services	\$189,753	\$108,823	\$30,245
Environmental Protection Agency	\$83,722	\$58,743	\$233,724
Federal Emergency Management Agency	\$48,327	\$26,052	\$0
Health & Human Services	\$23,772,449	\$25,405,721	\$31,684,820
National Aeronautics & Space Administration	\$2,248,513	\$2,556,048	\$2,862,420
National Foundation on the Arts & Humanities	\$718,538	\$467,102	27,400
National Science Foundation	\$43,781,040	\$56,829,771	\$53,459,149
Peace Corps	\$12,065	\$12,065	\$12,065
U.S. Department of Agriculture	\$383,189	\$897,916	\$384,147
U.S. Department of Commerce	\$2,119,229	\$2,186,178	\$2,377,644
U.S. Department of Defense	\$22,090,187	\$10,565,781	\$11,363,978
U.S. Department of Education	\$41,288,803	\$60,089,659	\$29,168,066
U.S. Department of Energy	\$9,375,500	\$8,038,707	\$7,733,194
U.S. Department of Homeland Security	\$301,000	\$73,909	\$265,324
U.S. Department of Interior	\$1,333,555	\$437,196	\$578,207
U.S. Department of Justice	\$477,354	\$1,041,800	\$1,114,610
U.S. Department of Labor	***************************************	\$0	\$15,000
U.S. Department of State	\$464,284	\$1,159,101	\$3,085,843
U.S. Department of Transportation	\$1,357,984	\$4,346,824	\$5,209,331
Veterans Administration	\$4,429,177	\$0	\$0
State/Local Government Percent of all Awards	\$18,093,546 9.0%	\$20,988,637 9.1%	\$24,027,821 12.0%
Private and Other Sources Percent of all Awards	\$27,374,539 <i>13.7%</i>	\$34,842,481 <i>15.1%</i>	\$27,195,471 13.5%
TOTAL Awards	\$200,182,697	\$230,132,510	\$200,828,459

General Information on Research Activities

	2012-13	2013-14	2014-15
Proposals Submitted to Prospective Funding Agencies	1,094	1,121	1,263
New Contract or Grant Awards Received	490	461	543
Extensions or Renewals, Continuations, Supplements of Existing Projects	715	725	738
Projects Active During the Fiscal Year	2,136	2,469	2,733
Applications for Copyrights Submitted	0	3	6
Copyrights Granted	0	3	0
Applications for U.S. Patents Submitted*	120	99	104
U.S. Patents Granted	44	39	27

^{*} These numbers indicate U.S. patents only. There have been additional foreign patents applied for and granted.

Source: Annual Report on Contracts and Grants

Online Resource: The Division of Sponsored Research's website can be accessed online at http://www.research.fsu.edu/contractsgrants/

Tallahassee/Leon County, Florida

Brief History of the State of Florida and the City of Tallahassee

Thousands of years of Native American occupancy preceded the European discovery of the Florida peninsula. An estimated 100,000 Native Americans were living here at the time of its discovery by Juan Ponce de Leon in early 1513. As Ponce de Leon's arrival coincided with the Spring Pascua Florida festivities in Spain, he named the new land "Florida," which meant "filled with flowers." La Florida was also explored by another Spanish adventurer – Hernando de Soto. It is believed that de Soto and his army of over 600 men spent the winter of 1539-40 in an abandoned Apalachee Indian village located in what is now the city of Tallahassee.

Prior to 1821, Florida had consisted of two Spanish colonies that were ceded to Great Britain in the settlement of the Seven Years' War (1756-1763). In 1821 President James Monroe appointed Andrew Jackson as territorial governor. One of the new governor's first acts was to organize the territory into two counties, Escambia and St. Johns, with the Suwannee River serving as the dividing line. (In 1822, two more counties were added – Duval in the east and Jackson in the west). The legislative council met at Pensacola, the capital of West Florida, in 1822, and at St. Augustine, the capital of East Florida, in 1823. As these two chief settlements of the territory were separated by 400 miles of wilderness, it was desirable to select a central site as a capital. Two commissioners appointed by Governor William Pope Duval selected the then uninhabited area known as Tallahassee as the site for the permanent capital and the governor proclaimed it the capital on March 4, 1824. The territorial council met there for the first time in November of that year. Tallahassee had been the site of Indian settlements prior to and during the Colonial Era. Its name is a Creek Indian phrase generally believed to mean "old town" or "old fields." Florida was admitted to the union as the twenty-seventh state on March 3, 1845.

Population Statistics

According to the latest US Census estimates, Florida ranks 3rd population in the United States of America, Leon county ranks 22nd in population in the state of Florida and Tallahassee is the 7th largest city in the state.

	Tallahassee	Leon County	<u>Florida</u>	United States
Population 2015 (estimated US Census)	189,907	286,272	20,271,272	321,418,820
Population 2010 (actual US Census)	181,376	275,487	18,801,310	308,745,538
Male	85,358	131,134	9,189,355	151,781,326
Female	96,018	144,353	9,611,955	156,964,212
Median Age	26.1	29.6	40.7	37.2
White	104,171	173,480	14,109,162	223,553,265
African American	63,475	83,520	2,999,862	28,929,319
Asian	6,653	8,053	454,821	14,674,252
American Indian/Alaskan Native	443	775	71,458	2,932,248
Native Hawaiian/Pacific Islander	100	140	12,286	540,013
Other Race	2,361	3,397	681,144	19,107,368
Two or More Races	4,173	6,122	472,577	9,009,073
Hispanic or Latino (of any race)	11,346	15,361	4,223,806	50,477,594
Renter-occupied housing units	58.6%	45.6%	32.6%	34.9%

Source: United States Census Bureau

Tallahassee/Leon County Weather Facts

The average annual mean temperature at Tallahassee is 67.7°F; the average annual high temperature is 79.6°F, and the average annual low temperature is 55.8°F. July is typically the hottest month, with an average high temperature of 92.1°F and an average low temperature of 72.0°F. January is the coldest month, with average high and low temperatures of 63.5°F and 39.0°F, respectively. The official record-high temperature is 105°F, which was observed on June 15, 2011. The official record-low temperature is -2°F, which was observed on February 13, 1899, which gives Tallahassee the distinction of being the only location in Florida ever to have recorded a sub-zero temperature. Since that morning in 1899, the lowest temperature recorded in the modern historical record since 1948 was 6°F on January 21, 1985.

The average annual total rainfall is 58.87 inches. July ranks historically as the wettest month, with an average total rainfall of 7.83 inches, and October ranks as the driest month, with an average total rainfall of 2.91 inches. Summer is the wettest season, and autumn is the driest. The record 24-hour total rainfall is 10.13 inches, which occurred on June 11-12, 2001. The average annual snowfall is a trace. Although snow flurries are seen every few years, measurable snow (0.1 inch or greater, by definition) is seldom observed in Tallahassee, having occurred only five times since 1938 and last occurred on December 22-23, 1989, when 1.0 inch was recorded. The largest snowfall ever observed was 2.8 inches on February 12-13, 1958.

In 2015, the temperature ranged from a minimum of 22°F (on February 22) to a maximum of 100°F (July 12, July 13, July 28, and July 29). The annual mean temperature registered 71.8°F, which was some 4.1°F above average and made 2015 the warmest year on record since 1948. In particular, the warmest spring (March through May), fourth-warmest summer (June through August), and warmest autumn (September through November) were observed. Moreover, April, May, July, November, and December were the warmest of their respective months; March was the third warmest; and August was the fourth warmest. Total rainfall for 2015 was 54.38 inches, which was some 4.49 inches below average, making 2015 rank as 22nd driest on record since 1948.

For the latest National Weather Service forecast or marine forecast, call the Weatherline Forecast Service at 850-942-8851. For additional climate information for Tallahassee or other locations in Florida, visit climatecenter.fsu.edu.

Source: Florida Climate Center/Center for Ocean-Atmospheric Prediction Studies (http://coaps.fsu.edu)

Students



Photo: FSU Photo Lab

The University Center surrounds Doak Campbell Stadium and houses many FSU administrative offices including the Visitor Service Center, Registrar, Financial Aid, and Admissions.

Student Characteristics, Fall 2015

HIGHLIGHTS

- Enrollment was 41,473 with 78.3 percent undergraduates, 18.9 percent graduates, 2.8 percent unclassified
- 81.9 percent of all students were Floridians, and 92.6 percent were from the United States
- Seventeen Florida counties contributed over 500 students each (in descending order): Leon, Broward, Palm Beach, Miami-Dade, Hillsborough, Orange, Pinellas, Duval, Brevard, Seminole, Bay, St. Johns, Lee, Sarasota, Okaloosa, Collier, and Volusia
- Students from all 50 states and the District of Columbia were in attendance
- Eighteen states contributed 100 or more students each (in descending order): Florida, Georgia, Virginia, New York, New Jersey, North Carolina, Texas, Pennsylvania, Maryland, Illinois, California, Ohio, Alabama, Tennessee, Massachusetts, Connecticut, Michigan, and South Carolina
- Eighteen foreign countries contributed 30 or more students each (in descending order): China, Panama, India, South Korea, Venezuela, Columbia, Brazil, Canada, United Kingdom, Turkey, Iran, Japan, Haiti, Jamaica, Mexico, Taiwan, Cuba, and Peru
- Women accounted for 55.0 percent of the total enrollment
- Minorities, including students who reported two or more races, made up 32.8 percent of the student enrollment who reported ethnicity. Of those 12,642 students, 55.3 percent were Hispanic, 26.2 percent Black, 8.1 percent Asian, 1.1 percent Native American/Alaskan/Hawaiian, and 9.2 percent reported two or more races
- Foreign students comprised 5.6 percent of the total enrollment; 1.6 percent of all students did not report ethnicity
- Average age of all students was 22.5; of undergraduates, 20.9; of graduates, 28.5; of unclassified students, 26.5
- Students enrolled full-time represented 85.3 percent of those in attendance
- The middle 50 percent High School GPA for the Summer/Fall 2015 Freshman class was 3.7-4.2; middle 50 percent SAT scores were 1140-1270; and middle 50 percent ACT composite scores were 25-29
- Since the Goldwater Scholarship and Excellence in Education Program was established by Congress in 1986, a total of twenty-one students from Florida State University have been honored:

1990: Michael Owens	1999: Minesh Bacrania	2008: Rebecca Stone
1992: Krishna Nayak	2000: Johan Gonzalez	2009: Alan Kuhnle
1994: James Thompson	2000: Christina Oberlin	2010: Vivek Pal
1995: William Huttner	2001: Ronald Hills	2010: Kristen Ramsey
1995: Darren Oldson	2001: Daniel Roberts	2012: Daniel Stribling
1996: Gabriel Bouch	2002: Dan Warren	2013: Matthew Vedrin
1998: Jenifer Austin	2002: Keola Wierschem	2015: Molly Gordon
1998: Frederick Hankins	2007: Priya Pal	

• Standard tuition and fees charged for one credit hour (main campus) in 2015-16 (does not include \$20 per semester student affairs facility use fee):

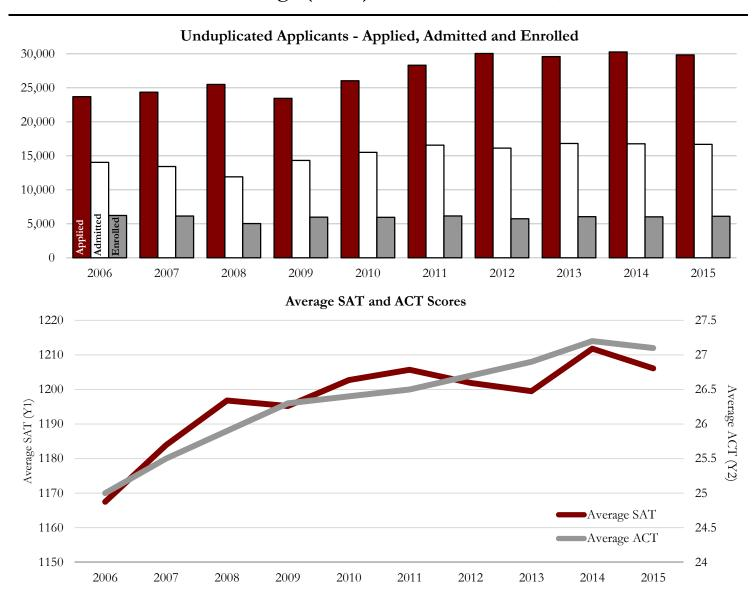
	Florida Residents	Non-Florida Residents
Undergraduate	\$215.55	\$721.10
Graduate	\$479.32	\$1,110.72
Law	\$688.11	\$1,355.18
Medical (annual block fee)	\$24,610.70	\$60,161.79

Merit, Achievement, and Hispanic Finalists

	National Merit Scholars			Achiev	Achievement Scholars			Hispanic Scholars			Total		
	2013	2014	2015	2013	2014	2015	2013	2014	2015	2013	2014	2015	
New Freshmen	14	7	22	0	0	0	0	0	0	14	7	22	
Other Undergraduates	<u>61</u>	<u>38</u>	<u>24</u>	<u>6</u>	<u>4</u>	<u>1</u>	<u>10</u>	<u>6</u>	0	<u>77</u>	<u>48</u>	<u>25</u>	
Total	75	45	46	6	4	1	10	6	0	91	55	47	

Source: Fall Preliminary Student Instruction File (SIFP)

First-Time-in-College (FTIC) Admission Statistics, 2006-2015



	Und	uplicated Appli	cants	Enrolled Students								
Summer/ Fall	Applied	Admitted	Enrolled	Number Taking SAT	Average SAT 2	Average SAT 3	Number Taking ACT	Average ACT				
2006	23,687	14,027	6,222	3,696	1167.5		2,526	25.0				
2007	24,343	13,415	6,133	3,385	1183.9		2,748	25.5				
2008	25,485	11,901	5,027	2,486	1196.8		2,541	25.9				
2009	23,439	14,308	5,967	3,091	1195.2		2,881	26.3				
2010	26,037	15,498	5,952	2,797	1202.7		3,155	26.4				
2011	28,313	16,561	6,145	2,750	1205.7	1802.9	3,395	26.5				
2012	30,040	16,124	5,738	2,610	1201.9	1800.1	3,128	26.7				
2013	29,579	16,803	6,048	2,652	1199.5	1795.7	3,396	26.9				
2014	30,266	16,763	6,021	2,541	1211.8	1814.2	3,480	27.2				
2015	29,828	16,674	6,100	2,493	1206.1	1804.5	3,607	27.1				

Note: Applied consists of unduplicated applications for the summer and fall terms. Enrolled students are FIICs attending in the fall semester or the previous summer who continue into the fall.

New Student Headcount by Residency

		2013-1	14			2014-15			2015-	-16		
	<u>Summer</u>	<u>Fall</u>	<u>Spring</u>	Year	<u>Summer</u>	<u>Fall</u>	<u>Spring</u>	Year	<u>Summer</u>	<u>Fall</u>	<u>Spring</u>	Year
FTICs												
In-state	2,164	3,541	131	5,836	2,232	3,264	120	5,616	2,527	2,999	109	5,63
Out-of-State	52	439	11	502	77	655	13	<u>745</u>	113	481	<u>15</u>	60
Total	2,216	3,980	142	6,338	2,309	3,919	133	6,361	2,640	3,480	124	6,24
Transfers-Florid	•											
In-state	266	1,532	632	2,430	317	1,461	631	2,409	240	1,386	620	2,24
Out-of-State	3	17	11	31	9	20	19	48	2	27	<u>10</u>	3
Total	269	1,549	643	2,461	326	1,481	650	2,457	242	1,413	630	2,28
Transfers-Florid	a Community	/State/J	unior Col	llege w/o	ut AA							
In-state	30	158	349	537	34	105	292	431	19	93	281	39
Out-of-State	_1	4	11	<u>16</u>	_1	2	14	<u>17</u>	_0	7	12	_1
Total	31	162	360	553	35	107	306	448	19	100	293	41
Transfers-Others	3											
In-state	84	286	137	507	70	274	133	477	56	302	140	49
Out-of-State	<u>55</u>	49	_28	132	<u>14</u>	_69	_24	107	<u>11</u>	62	<u>58</u>	13
Total	139	335	165	639	84	343	157	584	67	364	198	62
Transfers-Total												
In-state	380	1,976	1,118	3,474	421	1,840	1,056	3,317	315	1,781	1,041	3,13
Out-of-State	<u>59</u>	70	50	179	_24	91	57	172	<u>13</u>	96	80	18
Total	439	2,046	1,168	3,653	445	1,931	1,113	3,489	328	1,877	1,121	3,32
Seeking a Secon	d Baccalaurea	ate										
In-state	50	38	19	107	34	51	44	129	48	97	81	22
Out-of-State	<u>_6</u>	_7	_0	13	<u>6</u>	_3	_7	<u>16</u>	<u>10</u>	8	_6	2
Total	56	45	19	120	40	54	51	145	58	105	87	250
Undergraduate 7	Γotal											
In-state	2,594	5,555	1,268	9,417	2,687	5,155	1,220	9,062	2,890	4,877	1,231	8,99
Out-of-State	117	516	61	694	107	749	77	933	136	585	101	
Total	2,711	6,071	1,329	10,111	2,794	5,904	1,297	9,995	3,026	5,462	1,332	9,820
Law (JD-seeking	,,											
In-state	33	201	5	239	0	194	3	197	7	178	6	193
Out-of-State	_1	32	_0	33	0	<u>29</u>	0	<u>29</u>	<u>1</u>	_28	0	_2
Total	34	233	5	272	0	223	3	226	8	206	6	220
Medicine (MD-s	eeking)											
In-state	114	1	0	115	118	0	0	118	117	0	0	11
Out-of-State	<u> </u>	<u>0</u>	_0	5	2	0	_0	2	2	<u>0</u>	_0	
Total	119	1	0	120	120	0	0	120	119	0	0	11
Graduate (exclud	des Profession	nal)										
In-state	483	1,007	355	1,845	355	924	247	1,526	269	1,100	353	1,72
Out-of-State	<u>119</u>	832	<u>115</u>	<u>1,066</u>	92	734	83	909	82	792	<u>102</u>	97
Total	602	1,839	470	2,911	447	1,658	330	2,435	351	1,892	455	2,69
Graduate Total												
In-state	630	1,209	360	2,199	473	1,118	250	1,841	393	1,278	359	2,03
Out-of-State	<u>125</u>	864	<u>115</u>	1,104	<u>94</u>	763	83	940	<u>85</u>	820	<u>102</u>	1, 00
Total	755	2,073	475	3,303	567	1,881	333	2,781	478	2,098	461	3,03
Total All Studen												
In-state	3,224	6,764	1,628	11,616	3,160	6,273		10,903	3,283	6,155	1,590	11,02
Out-of-State	242	<u>1,380</u>	<u> 176</u>	<u>1,798</u>	201	1,512	<u>160</u>	<u>1,837</u>	221	<u>1,405</u>	203	1,82
Total	3,466	8,144	1,804	13,414	3,361	7,785	1,630	12,776	3,504	7,560	1,793	12,85

New Student Distribution by Residency

		2013-1	14			2014-	15			2015-	16	
	<u>Summer</u>	<u>Fall</u>	Spring	Year	<u>Summer</u>	<u>Fall</u>	Spring	Year	<u>Summer</u>	<u>Fall</u>	<u>Spring</u>	Year
FTICs	0= =0/	00.004		0.	a - = a /		00.00	00.00		0.4.004	.=	00.00
In-state	97.7%	89.0%	92.3%	92.1%	96.7%		90.2%		95.7%		87.9%	
Out-of-State	2.3%	11.0%	7.7%			16.7%	9.8%			13.8%	12.1%	
Total	100.0%	100.0%	100.0%	100.0%	100.0%	100.0%	100.0%	100.0%	100.0%	100.0%	100.0%	100.0%
Transfers-Florid												
In-state	98.9%	98.9%	98.3%	98.7%	97.2%		97.1%			98.1%		98.3%
Out-of-State	1.1%	1.1%	1.7%			1.4%	2.9%			1.9%	1.6%	
Total	100.0%	100.0%	100.0%	100.0%	100.0%	100.0%	100.0%	100.0%	100.0%	100.0%	100.0%	100.0%
Transfers-Florid	a Communit	y/State/]	Junior Co	llege w/c	out AA							
In-state	96.8%	97.5%	96.9%	97.1%	97.1%		95.4%	96.2%	100.0%	93.0%	95.9%	95.4%
Out-of-State	3.2%	2.5%	3.1%	2.9%	2.9%	1.9%	4.6%	3.8%	0.0%	7.0%	4.1%	4.6%
Total	100.0%	100.0%	100.0%	100.0%	100.0%	100.0%	100.0%	100.0%	100.0%	100.0%	100.0%	100.0%
Transfers-Other	s											
In-state	60.4%	85.4%	83.0%	79.3%	83.3%	79.9%	84.7%	81.7%	83.6%	83.0%	70.7%	79.2%
Out-of-State	39.6%	14.6%	17.0%	20.7%	16.7%	20.1%	15.3%	18.3%	16.4%	17.0%	29.3%	20.8%
Total	100.0%	100.0%	100.0%		100.0%	100.0%	100.0%	100.0%			100.0%	100.0%
Transfers-Total												
In-state	86.6%	96.6%	95.7%	95.1%	94.6%	95.3%	94.9%	95.1%	96.0%	94.9%	92.9%	94.3%
Out-of-State	13.4%	3.4%	4.3%	4.9%		4.7%	5.1%			5.1%		5.7%
Total	100.0%	100.0%		100.0%			100.0%			100.0%	100.0%	
Seeking a Secon	d Baccalaure 89.3%	84.4%	100.0%	89.2%	QE 00/	94.4%	96 20/	89.0%	o 2 00/	92.4%	02 10/	90.4%
In-state Out-of-State		15.6%	0.0%				13.7%				6.9%	
Total	100.0%	100.0%	100.0%				100.0%				100.0%	
		100.070	100.070	100.070	100.070	100.070	100.070	100.070	100.070	100.070	100.070	100.070
Undergraduate '		04.50/	05.407	02.40/	07.00/	07.20/	0.4.407	00.70/	05.50/	00.20/	00.40/	04.707
In-state	95.7%	91.5%	95.4%	93.1%	96.2%		94.1%			89.3%	92.4%	
Out-of-State	4.3%	8.5%	4.6%	6.9%		12.7%	5.9%			10.7%	7.6%	
Total	100.0%	100.0%	100.0%	100.0%	100.0%	100.0%	100.0%	100.0%	100.0%	100.0%	100.0%	100.0%
Law (JD-seeking												
In-state	97.1%	86.3%	100.0%	87.9%			100.0%		87.5%		100.0%	
Out-of-State	2.9%	13.7%	0.0%	12.1%		13.0%		12.8%		13.6%	0.0%	
Total	100.0%	100.0%	100.0%	100.0%	0.0%	100.0%	100.0%	100.0%	100.0%	100.0%	100.0%	100.0%
Medicine (MD-s	seeking)											
In-state	95.8%	100.0%	0.0%	95.8%	98.3%	0.0%	0.0%	98.3%	98.3%	0.0%	0.0%	98.3%
Out-of-State	4.2%	0.0%	0.0%	4.2%	<u>1.7%</u>	0.0%	0.0%	1.7%	1.7%	0.0%	0.0%	1.7%
Total	100.0%	100.0%	0.0%	100.0%	100.0%	0.0%	0.0%	100.0%	100.0%	0.0%	0.0%	100.0%
Graduate (exclu	des Professio	onal)										
In-state	80.2%	54.8%	75.5%	63.4%	79.4%	55.7%	74.8%	62.7%	76.6%	58.1%	77.6%	63.8%
Out-of-State	19.8%	45.2%	24.5%	36.6%	_20.6%	44.3%		37.3%	_23.4%	41.9%	22.4%	
Total	100.0%	100.0%	100.0%				100.0%			100.0%	100.0%	
Graduate Total												
In-state	83.4%	58.3%	75.8%	66.6%	83 4%	59.4%	75.1%	66.2%	82.2%	60.9%	77.9%	66.8%
Out-of-State	16.6%	41.7%	24.2%	33.4%		40.6%	24.9%			39.1%	22.1%	
Total	100.0%	100.0%	100.0%				100.0%				100.0%	
					, , , , ,				, 0			/ 0
Total All Studen		02.407	00.207	07.707	04.007	00.707	00.207	05.207	00 507	04 407	00.707	05.007
In-state	93.0%	83.1%	90.2%	86.6%	94.0%			85.3%		81.4%	88.7%	
Out-of-State	7.0% 100.0%	16.9% 100.0%	9.8% 100.0%	13.4%		<u>19.4%</u>	<u>9.8%</u> 100.0%	14.7% 100.0%		18.6% 100.0%	11.3% 100.0%	
Total			111111111/0	111111111111111111111111111111111111111	1111111111/0	111111111/0	11111 119/0	111111111/0	111111111/	111111111111111111111111111111111111111	111111111/	

Source: Final Student Instruction (SIF) files

Headcount Enrollment, Fall Semesters

By Gender Male Female Total	20 18,796 22,914 41,710	11 45.1% 54.9%	18,516 22,785 41,301	12 44.8% 55.2%	18,669 22,808 41,477	45.0% 55.0%	18,829 22,944 41,773	14 45.1% 54.9%	18,664 22,809 41,473	15 45.0% 55.0%	
By Ethnicity*	<u>20</u>	<u>11</u>	<u>20</u>	<u>12</u>	20	<u>13</u>	20	<u>14</u>	<u>2015</u>		
Non-Res. Alien	1,843	4.5%	1,773	4.4%	2,017	4.9%	2,179	5.2%	2,278	5.6%	
Hispanic	5,560	13.5%	5,733	14.1%	6,226	15.0%	6,669	16.0%	6,995	17.2%	
American Indian	161	0.4%	133	0.3%	159	0.4%	116	0.3%	87	0.2%	
Asian	1,186	2.9%	1,105	2.7%	1,039	2.5%	1,036	2.5%	1,021	2.5%	
Black	3,775	9.2%	3,599	8.9%	3,506	8.5%	3,384	8.1%	3,316	8.1%	
Native Hawaiian	0	0.0%	14	0.1%	65	0.2%	61	0.1%	55	0.1%	
White	27,778	67.7%	27,347	67.4%	26,872	64.8%	26,598	63.7%	25,871	63.4%	
Two or More Races	730	1.8%	851	2.1%	847	2.0%	1,066	2.6%	1,168	2.9%	
Subtotal	41,033		40,555		40,731		41,109		40,791		
Not Reported	677		746		<u>746</u>		664		682		
Total	41,710		41,301		41,477		41,773		41,473		

^{*}See the race/ethnicity entry in this book's glossary for information on the reporting methodology required by the U.S. Dept. of Education.

By Level	<u>20</u>	<u>11</u>	<u>20</u>	<u>12</u>	<u>20</u>	<u>13</u>	<u>20</u>	<u>14</u>	<u>20</u>	<u>15</u>
Freshman	5,634	13.5%	5,242	12.7%	5,817	14.0%	5,470	13.1%	5,594	13.5%
Sophomore	6,532	15.7%	6,427	15.6%	6,520	15.7%	6,713	16.1%	6,907	16.7%
Junior	8,944	21.4%	9,096	22.0%	8,897	21.5%	8,984	21.5%	8,796	21.2%
Senior	10,741	25.8%	11,178	27.1%	11,042	26.6%	11,454	27.4%	11,162	26.9%
Graduate	8,486	20.3%	8,155	19.7%	8,035	19.4%	7,972	19.1%	7,819	18.8%
Unclassified	1,373	3.3%	1,203	2.9%	<u>1,166</u>	2.8%	1,180	2.8%	1,195	2.9%
Total	41,710		41,301		41,477		41,773		41,473	
By Status	<u>20</u>	<u>11</u>	<u>20</u>	<u>12</u>	<u>20</u>	<u>13</u>	<u>20</u>	<u>14</u>	<u>20</u>	<u>15</u>
Full-time	35,238	84.5%	35,014	84.8%	35,137	84.7%	35,387	84.7%	35,389	85.3%
Part-time	6,472	15.5%	<u>6,287</u>	15.2%	<u>6,340</u>	15.3%	<u>6,386</u>	15.3%	<u>6,084</u>	14.7%
Total	41,710		41,301		41,477		41,773		41,473	
By Campus	<u>20</u>	<u>11</u>	<u>20</u>	<u>12</u>	<u>20</u>	<u>13</u>	<u>20</u>	<u>14</u>	<u>20</u>	<u>15</u>
Main	38,108	91.4%	37,830	91.6%	39,563	95.4%	40,117	96.0%	39,536	95.3%
Panama City	1,043	2.5%	976	2.3%	970	2.3%	856	2.0%	961	2.3%
Other, Florida	43	0.1%	38	0.1%	298	0.7%	139	0.3%	251	0.6%
Florence	45	0.1%	25	0.1%	39	0.1%	23	0.1%	47	0.1%
London	89	0.2%	106	0.2%	105	0.3%	99	0.2%	105	0.3%
Valencia	In Other-	Overseas	In Other-	-Overseas	91	0.2%	144	0.3%	126	0.3%
Panama	369	0.9%	361	0.9%	401	1.0%	388	0.9%	443	1.1%
Other, Overseas	94	0.2%	114	0.3%	10	0.0 + %	7	0.0 + %	4	0.0+%
	- '									
Distance Learning	<u>1,919</u>	4.6%	1,851	4.5%	0	0.0%	0	0.0%	0	0.0%

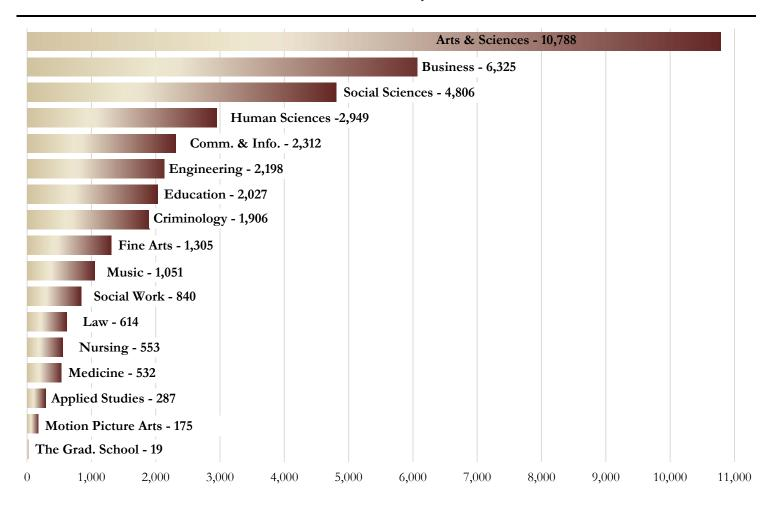
Note: Main campus does not include students taking one or more classes off campus. 39,818 students took at least one course on Florida State University's main campus in fall 2015. Distance Learning is no longer considered a campus beginning in fall 2013.

By Age		<u>2011</u>			<u>2012</u>			<u>2013</u>			<u>2014</u>			<u>2015</u>	
	$\mathbf{U}\mathbf{G}$	G	N	UG	G	N	$\mathbf{U}\mathbf{G}$	G	N	UG	G	N	UG	G	N
17 & below	45	0	28	39	1	26	35	0	27	34	0	45	47	0	33
18-19	10,310	1	236	9,985	0	243	10,203	1	279	10,485	2	262	10,526	2	273
20-22	16,872	685	450	17,418	684	357	17,615	746	339	17,753	710	364	17,872	780	342
23-25	2,822	2,853	186	2,716	2,728	187	2,692	2,808	174	2,736	2,783	156	2,528	2,609	181
26-30	1,006	2,577	167	954	2,506	129	925	2,419	97	869	2,456	111	809	2,429	118
31-35	345	1,061	94	372	1,027	82	349	972	61	331	981	66	292	977	61
36-40	182	507	60	181	477	47	180	448	39	155	443	36	146	454	52
41 & above	269	802	152	278	732	132	277	641	150	258	_597	140	239	568	135
Total	31,851	8,486	1,373	31,943	8,155	1,203	32,276	8,035	1,166	32,621	7.972	1,180	32,459	7,819	1,195

Key: UG – Undergraduate Students G – Graduate Students N – Unclassified Students

Source: Fall Preliminary Student Instruction Files (SIFP); full reports can be accessed online at: ir.fsu.edu/student/headcount.htm

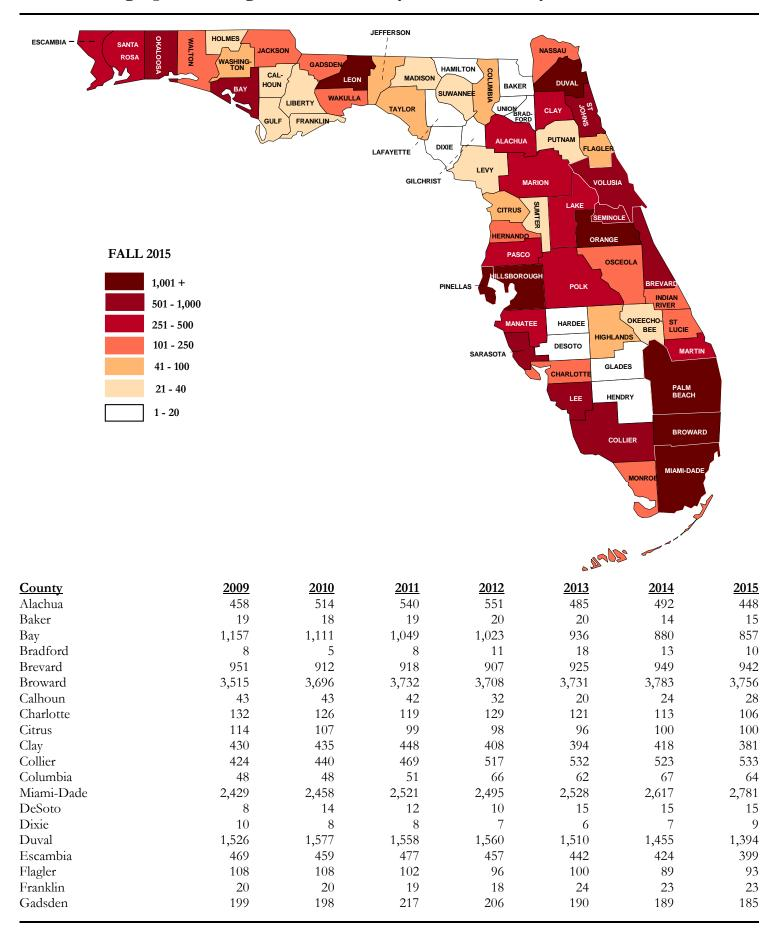
Headcount Enrollment, Fall Semesters



	<u>2011</u>		<u>2012</u>		<u>2013</u>		<u>2014</u>		<u>2015</u>	
College			İ		1		1		i	
Applied Studies	41	0.1%	129	0.3%	299	0.7%	285	0.7%	287	0.7%
Arts & Sciences	10,712	25.7%	10,593	25.6%	10,696	25.8%	10,959	26.2%	10,788	26.0%
Business	5,843	14.0%	5,822	14.1%	5,755	13.9%	5,999	14.4%	6,325	15.3%
Communication and Information	2,614	6.3%	2,531	6.1%	2,479	6.0%	2,466	5.9%	2,312	5.6%
Criminology & Criminal Justice	1,766	4.2%	1,812	4.4%	1,915	4.6%	1,895	4.5%	1,906	4.6%
Education	2,221	5.3%	2,187	5.3%	2,127	5.1%	2,118	5.1%	2,027	4.9%
Engineering	1,980	4.7%	2,051	5.0%	2,183	5.3%	2,268	5.4%	2,198	5.3%
Fine Arts	1,540	3.7%	1,479	3.6%	1,419	3.4%	1,342	3.2%	1,305	3.1%
The Graduate School	8	0.0%	12	0.0+%	16	0.0+%	18	0.0+%	19	0.0+%
Human Sciences	3,021	7.2%	3,246	7.9%	3,280	7.9%	2,972	7.1%	2,949	7.1%
Law	734	1.8%	704	1.7%	709	1.7%	665	1.6%	614	1.5%
Medicine (M.D. Students)	476	1.2%	476	1.2%	481	1.2%	482	1.2%	483	1.2%
Medicine (non-M.D. Students)	43	0.1%	45	0.1%	46	0.1%	45	0.1%	49	0.1%
Motion Picture Arts	174	0.4%	220	0.5%	211	0.5%	215	0.5%	175	0.4%
Music	1,160	2.8%	1,149	2.8%	1,141	2.8%	1,082	2.6%	1,051	2.5%
Nursing	670	1.6%	451	1.1%	406	1.0%	388	0.9%	553	1.3%
Social Sciences & Public Policy	4,886	11.7%	4, 770	11.5%	4,692	11.3%	4,789	11.5%	4,806	11.6%
Social Work	815	2.0%	894	2.2%	842	2.0%	917	2.2%	840	2.0%
Special/Undecided	3,006	7.2%	2,730	6.6%	2,780	6.7%	2,868	6.9%	2,786	6.7%
Total	41,710	100.0%	41,301	100.0%	41,477	100.0%	41,773	100.0%	41,473	100.0%

Source: Fall Preliminary Student Instruction File (SIFP)

Geographical Origin of Students by Florida County, Fall Semesters

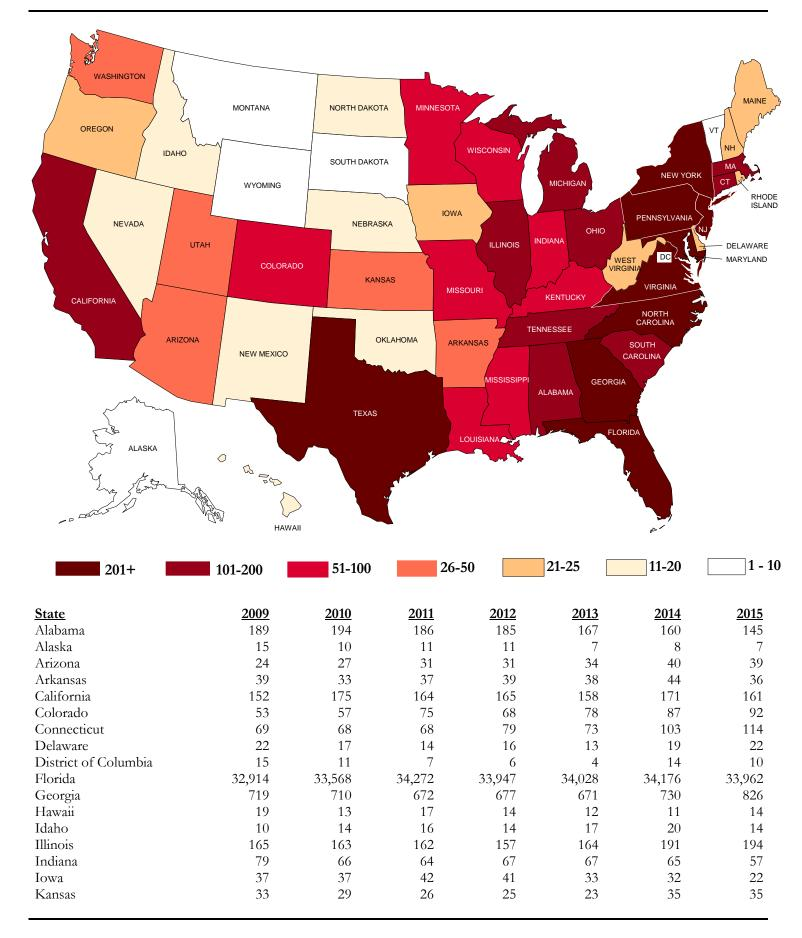


Geographical Origin of Students by Florida County, Fall Semesters

County	<u>2009</u>	<u>2010</u>	<u>2011</u>	<u>2012</u>	<u>2013</u>	<u>2014</u>	<u>2015</u>
Gilchrist	11	9	9	19	25	17	16
Glades	2	3	7	5	7	9	6
Gulf	59	51	44	34	28	36	40
Hamilton	11	5	11	10	9	10	7
Hardee	14	12	15	13	9	11	18
Hendry	20	13	14	19	26	22	16
Hernando	120	142	124	116	115	111	112
Highlands	56	57	54	57	43	41	54
Hillsborough	2,089	2,115	2,166	2,090	2,094	2,173	2,223
Holmes	44	38	39	37	42	36	40
Indian River	165	178	174	171	177	205	208
Jackson	161	153	164	159	147	142	118
Jefferson	75	78	71	67	69	68	67
Lafayette	8	5	10	10	8	11	12
Lake	254	277	289	274	262	248	277
Lee	562	591	593	569	590	623	647
Leon	5,153	5,211	5,065	4,831	5,103	4,978	4,818
Levy	17	17	19	21	22	26	21
Liberty	21	23	23	21	18	26	27
Madison	44	43	48	38	41	36	23
Manatee	341	368	413	447	444	469	483
Marion	239	264	288	289	294	288	288
Martin	281	289	331	358	398	415	434
Monroe	93	104	100	105	121	128	134
Nassau	98	107	98	93	101	118	113
Okaloosa	604	628	675	654	642	595	545
Okeechobee	20	21	22	22	19	19	23
Orange	1,561	1,584	1,656	1,690	1,709	1,721	1,717
Osceola	214	214	239	227	242	229	209
Palm Beach	2,386	2,484	2,474	2,524	2,601	2,721	2,843
Pasco	364	392	422	422	419	435	455
Pinellas	1,485	1,470	1,541	1,559	1,534	1,548	1,487
Polk	520	502	544	521	485	498	495
Putnam	33	28	28	23	25	25	23
St. Johns	649	681	728	702	709	726	771
St. Lucie	196	194	211	216	205	212	203
Santa Rosa	386	369	381	391	371	362	363
Sarasota	529	538	596	604	609	634	624
Seminole	954	1,022	1,064	1,069	1,038	1,018	925
Sumter	18	25	19	1,007	17	1,016	25
Suwannee	49	49	45	45	44	31	36
Taylor	47	47	51	57	52	43	41
Union	8	5	6	10	8	7	
Volusia	8 488	5 525	580	592	o 565	536	4 511
Wakulla	182	169	186	187	168	182	159
	131		153	187 144	108		
Walton Washington		124 67	153 <u>74</u>	144 <u>74</u>	121 71	116 62	108
Florida Counties Total	<u>64</u> 32,894	33,568	$\frac{-\frac{74}{4}}{34,272}$	33,918	$\frac{-\frac{71}{34,002}}{34,002}$	34,176	<u>54</u> 33,962
Non-Florida	4,693	4, 534	4,545	4, 520	4,4 90	4,806	4,902
Non-USA	4,693 2,668	4,534 2,736	4,545 2,893	4,520 2,863	4,490 2,985	4,806 2,791	2,609
Total	40,255	40,838	41,710	41,301	41,447	41,773	41,473

Source: Fall Preliminary Student Instruction File (SIFP)

Geographical Origin of Students by State, Fall Semesters



Geographical Origin of Students by State, Fall Semesters

State	2009	2010	2011	2012	2013	2014	2015
Kentucky	<u>2007</u> 77	71	70	<u>2012</u> 59	62	61	60
Louisiana	115	86	75	67	74	62	63
Maine	19	16	21	20	20	23	25
Maryland	161	142	142	151	154	195	204
Massachusetts	144	119	115	116	122	101	116
Michigan	115	115	110	114	100	115	111
Minnesota	40	46	45	49	51	61	52
Mississippi	60	57	63	64	58	55	53
Missouri	72	58	55	52	62	60	58
Montana	7	6	5	6	6	8	7
Nebraska	26	24	31	27	18	11	16
Nevada	18	19	24	20	19	18	14
New Hampshire	22	17	18	24	26	24	23
New Jersey	180	176	154	185	218	279	290
New Mexico	20	16	20	22	22	18	15
New York	256	235	232	220	232	318	319
North Carolina	243	234	229	255	212	240	272
North Dakota	12	9	12	9	18	21	15
Ohio	168	163	176	156	142	149	147
Oklahoma	29	26	24	24	22	20	18
Oregon	25	23	23	22	24	21	25
Pennsylvania	246	206	205	222	215	211	210
Rhode Island	22	12	15	14	11	16	24
South Carolina	125	122	117	119	105	107	106
South Dakota	8	12	10	8	6	4	6
Tennessee	134	116	112	101	117	119	136
Texas	231	230	246	241	246	244	229
Utah	26	24	22	26	25	27	30
Vermont	13	8	8	10	5	5	4
Virginia	384	374	331	329	337	341	337
Washington	61	50 27	48	54	51	48	42
West Virginia	21	27	26	30	27 77	20	21
Wisconsin	57 7	70	67	78		64	63
Wyoming States Total	37,587	6 38,102	4 38,817	$\frac{2}{38,438}$	$\frac{1}{38,483}$	38,982	38,864
Other U.S. Citizens							
(e.g. military born overseas)	124	129	111	129	157	***	***
U.S. Territories and Possessions							
Guam	0	1	2	1		2	0
Puerto Rico	22	15	19	15		12	18
U.S. Virgin Islands	_2	_2	$\frac{3}{24}$	_3		_2	0
Territories & Possessions Total	24	18	24	19	**	16	18
*Non-U.S.A.	<u>2,520</u>	<u>2,589</u>	<u>2,758</u>	<u>2,715</u>	<u>2,837</u>	<u>2,775</u>	<u>2,591</u>
Total	40,255	40,838	41,710	41,301	41,477	41,773	41,473

Source: Fall Preliminary Student Instruction File (SIFP)

^{*}Non-U.S.A. students include foreign students and resident aliens.

^{**}For 2013, U.S. territories are included in the U.S. Totals: Puerto Rico (17), U.S. Virgin Islands (2), and Guam (2).

^{***}For 2014 and later, other U.S. citizens were assigned to appropriate states.

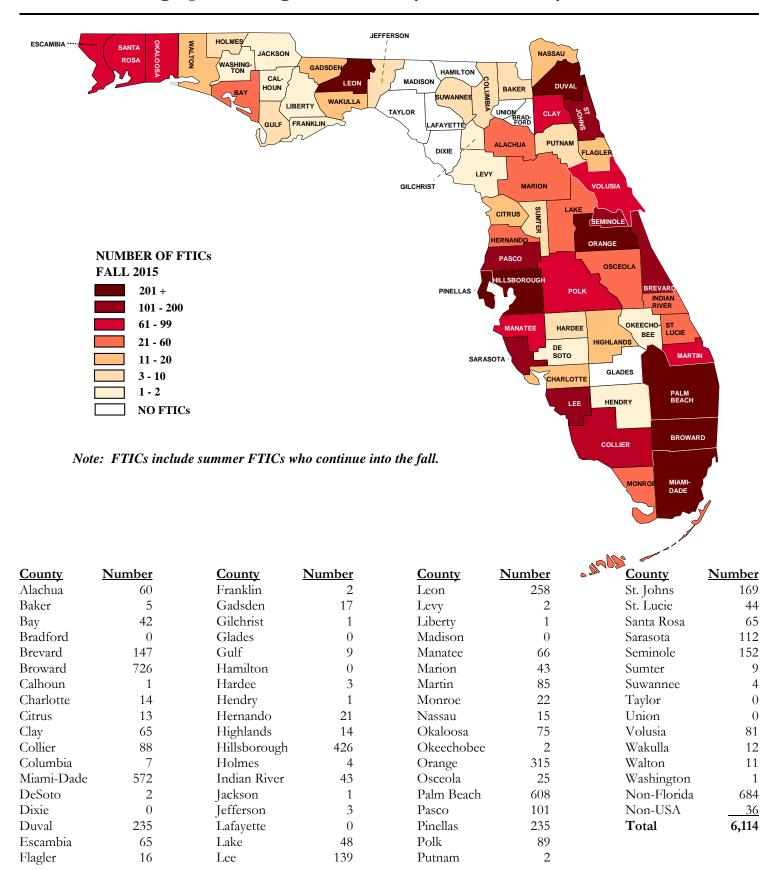
Geographical Origin of Students by Country, Fall 2015

Country	<u>Total</u>	Country	<u>Total</u>	Country	<u>Total</u>
Afghanistan	2	Guyana	2	Poland	6
Anguilla	1	Haiti	51	Portugal	4
Argentina	17	Honduras	22	Puerto Rico	18
Armenia	1	Hong Kong	10	Romania	6
Aruba	2	Hungary	1	Russia	20
Australia	8	Iceland	2	Saint Kitts and Nevis	1
Austria	3	India	185	Saint Lucia	3
Bahamas	11	Indonesia	10	St. Vincent and the Grenadines	1
Bahrain	2	Iran	56	Saudi Arabia	25
Bangladesh	18	Iraq	3	Serbia, Republic of	3
Barbados	2	Ireland	9	Singapore	7
Belarus	1	Israel	7	Slovakia	2
Belgium	3	Italy	16	South Africa	17
Belize	2	Jamaica	51	Spain	28
Bermuda	1	Japan	55	Sri Lanka	2
Bolivia	11	Jordan	7	Sudan	1
Brazil	111	Kazakhstan	4	Suriname	2
Bulgaria	7	Kenya	7	Sweden	7
Burkina Faso	2	Korea, Republic of	164	Switzerland	4
Cameroon	1	Kosovo	1	Syria	2
Canada	108	Kuwait	2	Taiwan	41
Chad	1	Lebanon	8	Tanzania	6
Chile	18	Lithuania	3	Thailand	10
China	608	Macedonia, Republic of	2	Togo	10
Colombia	150	Macau	1	Trinidad & Tobago	16
Democratic Republic/Congo	130	Malawi	1	Tunisia Tunisia	10
Costa Rica	9		5	Turkey	60
Cote d'Ivoire	2	Malaysia Mali	1	Turks & Caicos Islands	1
Cuba	37	Mauritania	1	Ukraine	13
	1	Mexico	51	United Arab Emirates	2
Cyprus		Moldova	2		68
Czech Republic Denmark	2		1	United Kingdom United States	
Dominica	2	Montenegro, Republic of Morocco			38,415
	3		1	Uruguay	4
Dominican Republic	8	Myanmar	2	Uzbekistan	2
Ecuador	22	Namibia	1	Venezuela V	155
Egypt	5	Nepal	13	Vietnam	11
El Salvador	26	Netherlands	12	Zambia	2
Eritrea	1	Netherlands Antilles	11	Zimbabwe	3
Estonia	3	New Zealand	4	77 . 1	44 450
Ethiopia	4	Nicaragua	8	Total	41,473
Finland	2	Nigeria	28		
France	12	Norway	7		
Federal Republic of Germany	25	Pakistan	22		
Ghana	8	Panama	320		
Greece	6	Paraguay	1		
Grenada	2	Peru	34		
Guatemala	10	Philippines	16		

Note: Countries are those listed by students at the time of their enrollment. Actual names for the countries are taken from the internal file documentation and may not accurately reflect the current name or status of a particular nation. 3,058 students from 131 countries other than the United States were enrolled in Fall 2015. This number includes 2,278 Non-Resident Aliens.

Source: Fall Preliminary Student Instruction File (SIFP)

Geographical Origin of FTICs by Florida County, Fall 2015



Source: Fall Preliminary and Summer Final Student Instruction Files

Online Resource: FTIC enrollment reports can be accessed online at: ir.fsu.edu/student/headcount.htm

First Time in College (FTIC) Students by High School and State, Fall 2015

High Schools Contr	ibuting 29 or More I	FTIC Students b	FTIC Students by State		
High School	<u>City</u>	Number	<u>State</u>	Number	
Lawton Chiles	Tallahassee	84	Alabama	11	
Cypress Bay	Weston	81	Alaska	2	
Spanish River	Boca Raton	70	Arizona	2	
Coral Reef	Miami	61	Arkansas	1	
Boca Raton Community	Boca Raton	60	California	14	
Miami Palmetto	Miami	54	Colorado	7	
H. B. Plant	Tampa	54		19	
Jupiter Community Sr.	Jupiter	53	Connecticut		
St. Thomas Aquinas	Ft. Lauderdale	52	Delaware	1	
Lincoln	Tallahassee	51	District of Columbia	1	
Winter Park	Winter Park	51	Florida	5,394	
Marjory S. Douglas	Parkland	50	Georgia	162	
Newsome	Lithia	49	Hawaii	4	
William R Boone	Orlando	44	Illinois	22	
Leon	Tallahassee	43	Indiana	3	
Riverview	Riverview	42	Kansas	5	
Park Vista Community	Lake Worth	42	Kentucky	4	
West Boca Raton Community	Boca Raton	41	Louisiana	4	
Alexander Dreyfoos	West Palm Beach	40	Maine	3	
Pine View	Osprey	39	Maryland	36	
Creekside	St. Johns	39	Massachusetts	18	
Fleming Island	Orange Park	38	Michigan	8	
Paxon School	Jacksonville	36	Minnesota	4	
Christopher Columbus	Miami	36	Mississippi	3	
George Steinbrenner	Lutz	36	* *		
Western	Davie	35	Missouri	3	
Coral Gables	Coral Gables	34	Nebraska	5	
Ponte Vedra	Ponte Vedra	34	New Hampshire	2	
Fort Myers	Fort Myers	33	New Jersey	50	
Seminole	Sanford	33	New York	56	
Cardinal Gibbons	Ft. Lauderdale	32	North Carolina	42	
Archbishop Edward McCarthy	Southwest Ranches	32	Ohio	17	
Suncoast	Riviera Beach	32	Oklahoma	3	
Niceville	Niceville	31	Pennsylvania	32	
Bartram Trail	Jacksonville	30	Rhode Island	3	
Jensen Beach	Jensen Beach	30	South Carolina	10	
St. Petersburg	St. Petersburg	30	Tennessee	26	
Gulf Coast	Naples	30	Texas	26	
Vero Beach	Vero Beach	30	Utah	1	
Viera	Viera	30	Vermont	1	
Pompano Beach	Pompano Beach	29	Virginia	58	
Martin County	Stuart	29	v iigiina	38	

29

1,809

4,265

6,114

16

24

Note: FTICs include summer FTICs who continue into the fall. Source: Fall Preliminary and Summer Final Student Instruction Files

43 High Schools Contributing 29 or More FTICs

Unknown, or High School Not Found on List

1,138 High Schools Contributing 28 or Fewer FTICs

Online Resource: FTIC enrollment reports can be accessed online at ir.fsu.edu/student/headcount.htm

Wellington

Washington

Wisconsin

Wyoming

Non-USA

Total

West Virginia

3

1

10

1

<u> 36</u>

6,114

Home Schooled

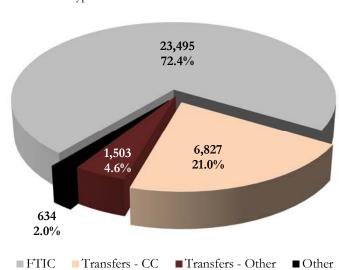
Total

Wellington

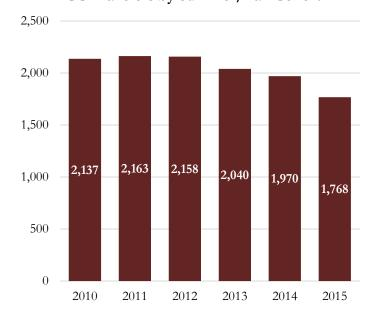
Florida Community/Junior/State College Transfers to FSU

Source of Fall 2015 Undergraduates

Type of Student at Most Recent Admission



CC Transfers by Summer/Fall Cohort



Florida Community/State College Transfers by Summer/Fall Cohort

	County	Community/State College	<u>2010</u>	<u>2011</u>	<u>2012</u>	<u>2013</u>	<u>2014</u>	<u>2015</u>
1.	Broward	Broward College	61	75	65	77	68	51
2.	Jackson	Chipola College	52	56	54	53	49	38
3.	Marion	College of Central Florida	19	28	17	20	19	16
4.	Volusia	Daytona State College	32	36	32	34	27	20
5.	Brevard	Eastern Florida State College	41	43	41	47	40	34
6.	Lee	Edison State College	22	35	22	24	23	17
7.	Columbia	Florida Gateway College	10	7	13	8	7	12
8.	Monroe	Florida Keys Community College	4	1	0	3	3	0
9.	Duval	Florida State College at Jacksonville	74	66	70	66	68	36
10.	Bay	Gulf Coast State College	216	190	235	171	148	141
11.	Hillsborough	Hillsborough Community College	21	22	28	32	38	25
12.	St. Lucie	Indian River State College	33	36	30	38	39	28
13.	Lake	Lake-Sumter State College	10	8	7	9	10	12
14.	Manatee	State College of Florida, Manatee-Sarasota	31	43	40	29	37	27
15.	Miami-Dade	Miami-Dade College	71	78	90	105	87	113
16.	Madison	North Florida Community College	10	17	17	16	10	15
17.	Okaloosa	Northwest Florida State College	62	74	56	55	31	38
18.	Palm Beach	Palm Beach State College	70	70	73	72	60	47
19.	Pasco	Pasco-Hernando State College	13	24	16	21	15	13
20.	Escambia	Pensacola State College	39	23	27	32	22	27
21.	Polk	Polk State College	13	22	21	12	11	9
22.	Putnam	St. Johns River State College	24	9	11	14	16	5
23.	Pinellas	St. Petersburg College	63	53	63	54	76	34
24.	Alachua	Santa Fe College	62	68	65	40	56	42
25.	Seminole	Seminole State College of Florida	12	21	26	20	33	17
26.	Highlands	South Florida College	9	8	7	3	7	12
27.	Leon	Tallahassee Community College	986	982	970	922	908	874
28.	Orange	Valencia College	77	68	62	63	62	65
	Total		2,137	2,163	2,158	2,040	1,970	1,768

Note: The cohort consists of community/state college transfers from the fall semester and the previous summer who continue into the fall. Source: Fall Preliminary Student Instruction Files (SIFP)

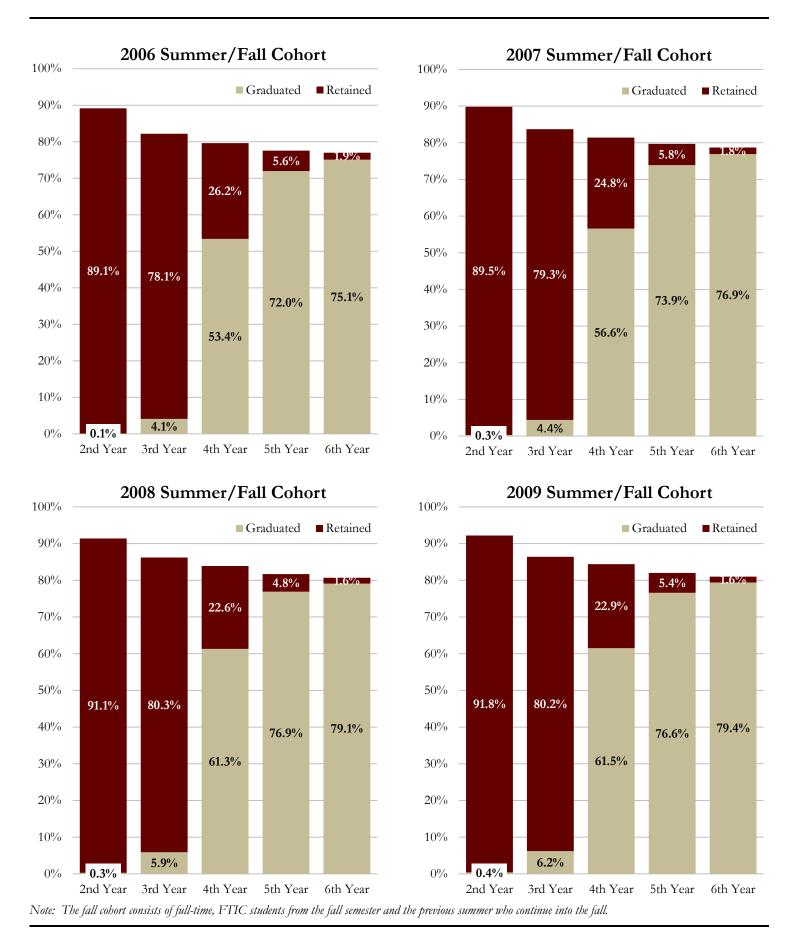
Retention & Graduation Rates for Full-Time FTICs

<u>Year</u>		<u>2005</u>	<u>2006</u>	<u>2007</u>	<u>2008</u>	<u>2009</u>	<u>2010</u>	<u>2011</u>	<u>2012</u>	<u>2013</u>	<u>2014</u>
1st	Number Enrolled	6,074	6,202	6,116	5,004	5,936	5,964	6,149	5,749	6,096	6,068
	Total Graduated	1	0	0	0	1	0	0	0	0	0
	Percent Graduated	0.0+%	0.0%	0.0%	0.0%	0.0+%	0.0%	0.0%	0.0%	0.0%	0.0%
2^{nd}	Number Re-Enrolled	5,351	5,533	5,491	4,574	5,470	5,529	5,630	5,266	5,658	
	Total Graduated	9	9	16	16	24	26	34	27	36	
	Percent Graduated	0.2%	0.2%	0.3%	0.3%	0.4%	0.4%	0.6%	0.5%	0.6%	
	Number Retained	5,352	5,533	5,491	4,574	5,471	5,529	5,630	5,266	5,658	
	Percent Retained	88.1%	89.2%	89.8%	91.4%	92.2%	92.7%	91.6%	91.6%	92.8%	
$3^{\rm rd}$	Number Re-Enrolled	4,911	5,092	5,105	4,298	5,105	5,144	5,249	4,998		
	Total Graduated	216	248	252	277	341	289	352	371		
	Percent Graduated	3.7%	4.1%	4.4%	5.9%	6.2%	5.3%	6.3%	6.9%		
	Number Retained	4,921	5,101	5,121	4,314	5,130	5,170	5,283	5,025		
	Percent Retained	81.0%	82.3%	83.7%	86.2%	86.4%	86.7%	85.9%	87.4%		
4 th	Number Re-Enrolled	4,527	4,679	4,709	3,903	4,644	4,708	4,759			
	Total Graduated	2,769	3,053	3,190	2,773	3,284	3,263	3,429			
	Percent Graduated	49.3%	53.4%	56.5%	61.3%	61.5%	60.0%	62.1%			
	Number Retained	4,753	4,936	4,977	4,196	5,010	5,023	5,147			
	Percent Retained	78.3%	79.6%	81.4%	83.9%	84.4%	84.2%	83.7%			
5 th	Number Re-Enrolled	1,662	1,501	1,417	1,022	1,218	1,285				
	Total Graduated	1,293	1,154	1,060	781	897	991				
	Percent Graduated	70.6%	72.0%	73.9%	76.9%	76.6%	77.0%				
	Number Retained	4,657	4,811	4,875	4,088	4,868	4,886				
	Percent Retained	76.7%	77.6%	79.7%	81.7%	82.0%	81.9%				
Adjus	ted Cohort (retention/gradu	ation perce	ntages be	low this p	oint are b	ased on a	djusted c	ohort)			
	Original Cohort	6,074	6,202	6,116	5,004	5,936					
	Allowable Exclusions*	22	11	8	11	11					
	Adjusted Cohort	6,052	6,191	6,108	4,993	5,925					
6 th	Number Re-Enrolled	296	304	286	184	252					
	Total Graduated	181	187	179	107	160					
	Percent Graduated	73.8%	75.1%	76.9%	79.2%	79.4%					
	Number Retained	4,584	4,768	4,804	4,031	4,799					
	Percent Retained	75.7%	77.0%	78.7%	80.7%	81.0%					
7th	Number Re-Enrolled	100	98	103	70						
	Total Graduated	56	46	43	42						
	Percent Graduated	74.8%	75.9%	77.6%	80.0%						
	Number Retained	4,569	4,749	4,800	4,024						
	Percent Retained	75.5%	76.7%	78.6%	80.6%						
8 th	Number Re-Enrolled	42	54	53							
	Total Graduated	24	24	29							
	Percent Graduated	75.2%	76.3%	78.1%							
	Number Retained	4,567	4,751	4,793							
	Percent Retained	75.5%	76.7%	78.5%							

^{*} Allowable exclusions for FTIC students include those who left to serve in the military, or any members of the original cohort who are deceased or permanently disabled

Note: The fall cohort consists of full-time, FTIC students from the fall semester and the previous summer who continue into the fall. Students are followed through the end of summer so that each year begins with fall and ends with summer semester. The number re-enrolled is the number of students from the original fall cohort that were enrolled in the fall, spring or summer semester of the year indicated. The percent graduated is cumulative. Retention includes the number who re-enrolled plus the graduates of previous years.

Retention & Graduation Rates for Full-Time FTICs

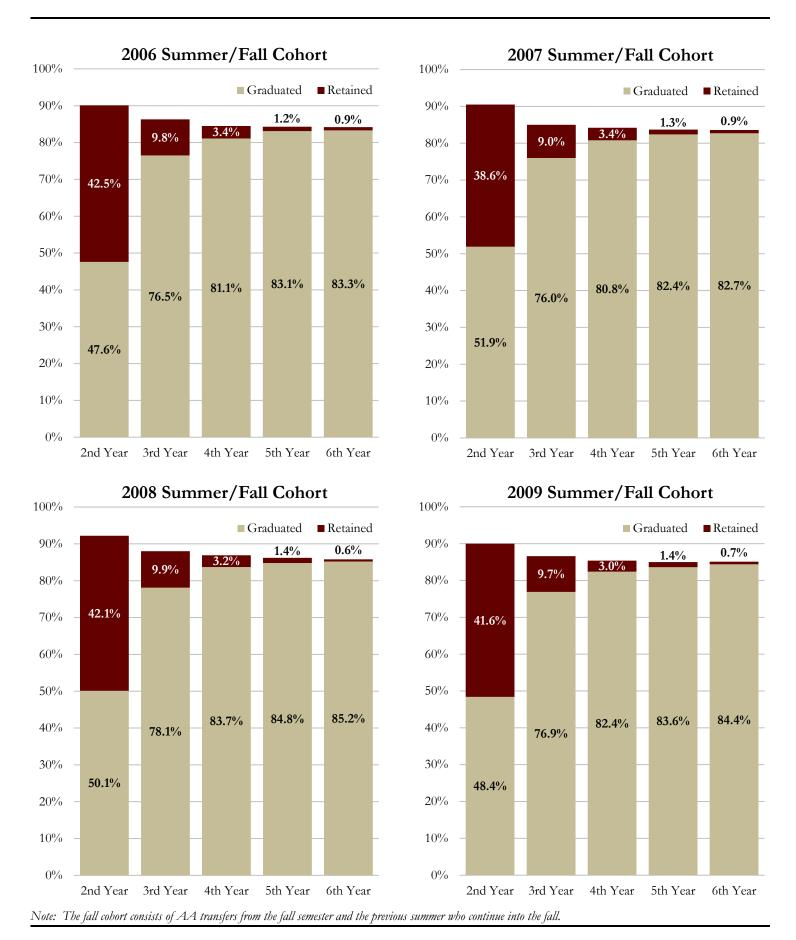


Retention & Graduation Rates for Full-Time Transfers

Year		<u>2005</u>	<u>2006</u>	<u>2007</u>	<u>2008</u>	<u>2009</u>	<u>2010</u>	<u>2011</u>	<u>2012</u>	<u>2013</u>	<u>2014</u>
1st	Number Enrolled	1,168	1,089	1,132	1,237	1,656	1,570	1,557	1,378	1,484	1,408
	Total Graduated	16	24	24	28	26	26	17	18	12	10
	Percent Graduated	1.4%	2.2%	2.1%	2.3%	1.6%	1.7%	1.1%	1.3%	0.8%	0.7%
2 nd	Number Re-Enrolled	1,033	957	1,000	1,112	1,478	1,405	1,369	1,222	1,312	
	Total Graduated	540	494	564	592	775	674	649	593	641	
	Percent Graduated	47.6%	47.6%	51.9%	50.1%	48.4%	44.6%	42.8%	44.3%	44.0%	
	Number Retained	1,049	981	1,024	1,140	1,504	1,431	1,386	1,240	1,324	
	Percent Retained	89.8%	90.1%	90.5%	92.2%	90.8%	91.2%	89.0%	90.0%	89.2%	
$3^{\rm rd}$	Number Re-Enrolled	438	422	374	468	633	626	621	559		
	Total Graduated	299	315	272	346	473	463	455	395		
	Percent Graduated	73.2%	76.5%	76.0%	78.1%	76.9%	74.1%	72.0%	73.0%		
	Number Retained	994	940	962	1,088	1,434	1,326	1,287	1,170		
	Percent Retained	85.1%	86.3%	85.0%	88.0%	86.6%	84.5%	82.7%	84.9%		
4 th	Number Re-Enrolled	114	87	93	109	141	125	138			
	Total Graduated	70	50	55	69	91	82	83			
	Percent Graduated	79.2%	81.1%	80.8%	83.7%	82.4%	79.3%	77.3%			
	Number Retained	969	920	953	1,075	1,415	1,288	1,259			
	Percent Retained	83.0%	84.5%	84.2%	86.9%	85.5%	82.0%	80.9%			
5^{th}	Number Re-Enrolled	40	35	32	31	42	47				
	Total Graduated	20	22	18	14	20	23				
	Percent Graduated	80.9%	83.1%	82.4%	84.8%	83.6%	80.8%				
	Number Retained	965	918	947	1,066	1,407	1,292				
	Percent Retained	82.6%	84.3%	83.7%	86.2%	85.0%	82.3%				
6^{th}	Number Re-Enrolled	16	12	13	12	24					
	Total Graduated	6	2	3	6	12					
	Percent Graduated	81.4%	83.3%	82.7%	85.3%	84.4%					
	Number Retained	961	917	946	1,061	1,409					
	Percent Retained	82.3%	84.2%	83.6%	85.8%	85.1%					
7^{th}	Number Re-Enrolled	12	6	12	9						
	Total Graduated	8	1	10	5						
	Percent Graduated	82.1%	83.4%	83.6%	85.7%						
	Number Retained	963	913	948	1,064						
	Percent Retained	82.5%	83.8%	83.7%	86.0%						
8^{th}	Number Re-Enrolled	2	5	3							
	Total Graduated	1	3	2							
	Percent Graduated	82.2%	83.7%	83.7%							
	Number Retained	961	913	949							
	Percent Retained	82.3%	83.8%	83.8%							
9 th	Number Re-Enrolled	3	3								
	Total Graduated	2	2								
	Percent Graduated	82.4%	83.8%								
	Number Retained	963	914								
	Percent Retained	82.5%	83.9%								

Note: The fall cohort consists of full-time, AA transfers from the fall semester and the previous summer who continue into the fall. Students are followed through the end of summer so that each year begins with fall and ends with summer semester. The number re-enrolled is the number of students from the original fall cohort that were enrolled in the fall, spring or summer semester of the year indicated. The percent graduated is cumulative. Retention includes the number who re-enrolled plus the graduates of previous years.

Retention & Graduation Rates for Full-Time Transfers



Total Student Credit Hours by Course Level & Class Level, Fall 2015

All Student Credit Hours Produced, Fundable and Non-Fundable

Level of Course

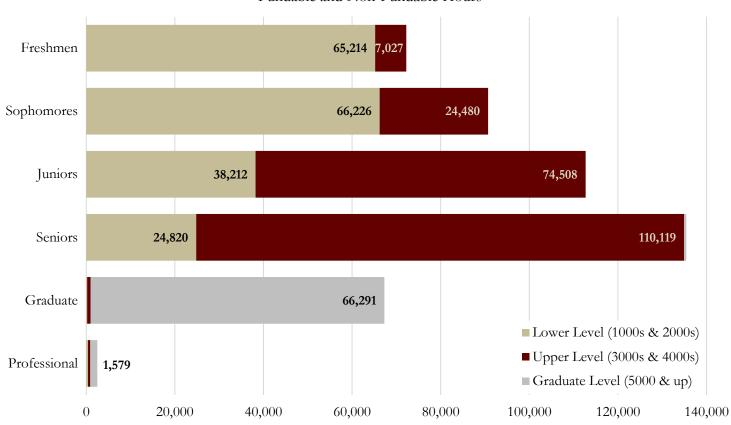
								Thesis/	
Class of Student	<u>Headcount</u>	<u>1000</u>	<u>2000</u>	<u>3000</u>	<u>4000</u>	<u>5000</u>	6000+	<u>Diss</u>	<u>Total</u>
Freshman	5,594	28,493	36,721	6,311	716	0	0	0	72,241
Sophomore	6,907	19,992	46,234	20,330	4,150	0	0	0	90,706
Junior	8,796	9,305	28,907	51,475	23,033	27	0	0	112,747
Senior	11,162	6,852	17,968	51,209	58,910	480	15	0	135,434
Graduate – Masters	3,892	74	121	262	460	29,708	2,457	928	34,010
Graduate – Specialists	123	0	0	0	0	1,004	303	0	1,307
Graduate – Doctoral	2,725	12	0	6	55	11,594	5,355	8,177	25,199
Graduate – J.D.	596	3	0	9	0	2,898	5,171	3	8,084
Graduate – M.D.	483	0	0	0	0	0	8,013	0	8,013
Special – High School	38	33	119	40	19	0	3	0	214
Special – Post HS	699	1,765	2,262	2,064	852	89	42	0	7,074
Special – Post Bacc	<u>458</u>	73	185	203	241	<u>1,459</u>	117	0	<u>2,278</u>
Total	41,473	66,602	132,517	131,909	88,436	47,259	21,476	9,108	497,307

Note: All fee waivers included

Source: Fall Preliminary Student Instruction File (SIFP)

Fall 2015 Student Credit Hours Produced

Fundable and Non-Fundable Hours



Note: Professional students include those seeking Medical Doctorates and Juris Doctorates.

State Fundable Student Credit Hours by Department, Fall 2015

AP - College of Applied Studies	<u>Lower</u> 60	<u>Upper</u> 1,454	<u>Grad I</u> 687	Grad II 3	<u>Total</u> 2,204
Percent of University Student Credit Hours	0.0%+	0.7%	2.1%	0.0%+	0.5%
APCOMM - Professional Communication	60	81	0	0	141
APNRS - Nurse Anesthesia	0	0	648	0	648
APPSS - Public Safety and Security	0	798	12	3	813
APREC - Recreation and Leisure Studies	0	575	27	0	602
AS - College of Arts & Sciences	129,784	68,616	5,084	12,765	216,449
Percent of University Student Credit Hours	69.0%	32.7%	15.4%	37.7%	46.5%
ASANT - Anthropology	1,902	1,188	0	0	3,090
ASBIO - Biological Sciences	12,501	7,164	144	1,025	20,834
ASCHM - Chemistry and Biochemistry	11,336	3,003	25	1,683	16,047
Classical Languages, Literature, & Civilization Subtotal:	2,632	4,032	212	315	7,191
ASCLS - Classics	2,244	3,996	140	258	6,638
ASCLSGK - Greek	52	9	24	21	106
ASCLSLT - Latin	336	27	48	36	447
ASCMS - Scientific Computing	0	202	132	352	686
ASCOP - Computer Science	4,707	5,819	896	524	11,946
ASENG - English	12,084	9,271	445	1,072	22,872
ASEOS - Earth, Ocean & Atmospheric Science	5,306	1,626	634	636	8,202
ASGFD - Geophysical Fluid Dynamics	0	0	0	114	114
ASHIS - History	5,688	4,693	261	504	11,146
ASHPS - History & Philosophy of Science	0	252	3	6	261
ASHUM_INT - Humanities	2,221	1,962	8	43	4,234
Modern Languages Subtotal:	12,887	4,403	542	391	18,223
ASMLL – Modern Languages, general	0	310	183	81	574
ASMLLARA - Arabic	356	108	12	12	488
ASMLLCHI - Chinese	332	348	18	0	698
ASMLLFRE - French	2,100	603	48	87	2,838
ASMLLGER - German	900	321	87	30	1,338
ASMLLHBR - Hebrew	188	0	0	0	188
ASMLLITL - Italian ASMLLIPN - Japanese	1,006 592	312 385	42 14	3 0	1,363 991
ASMLLPOR - Portuguese	60	129	6	6	201
ASMLLFOR - Fortuguese ASMLLRUS - Russian	332	579	54	9	974
ASMLLSLA - Slavic	0	159	0	0	159
ASMLLSPN - Spanish	7,021	1,149	78	163	8,411
ASMOB_INT - Molecular Biophysics	0	0	23	237	260
ASMTH - Mathematics	19,479	1,989	307	1,106	22,881
ASPHI - Philosophy	5,760	2,081	90	394	8,325
ASPHY - Physics	8,756	1,007	76	1,513	11,352
ASPSY - Psychology	7,682	15,223	309	1,435	24,649
ASREL - Religion	4,451	3,342	144	494	8,431
ASTIC - Statistics	8,726	1,359	833	1,121	12,039
AS_INT - Arts and Sciences, Interdisciplinary	3,666	0	0	0	3,666
BU - College of Business	8,984	41,998	2,557	457	53,986
Percent of University Student Credit Hours	4.8%	20.0%	7.9%	1.3%	11.6%
BUACC - Accounting	4,959	4,851	627	87	10,524
BUESIS - Entrepreneurship, Strategy, & Info. Systems	513	3,997	186	75	4,771
BUFIN - Finance	0	8,250	798	103	9,151
BUHSP - Hospitality Administration	242	3,290	42	0	3,574
BUMAN - Management	66	6,651	153	93	6,963
BUMRK - Marketing	0	8,712	352	78	9,142
BURIR - Risk Mgmt/Ins, Real Estate & Legal Studies	3,204	6,237	399	21	9,861

State Fundable Student Credit Hours by Department, Fall 2015

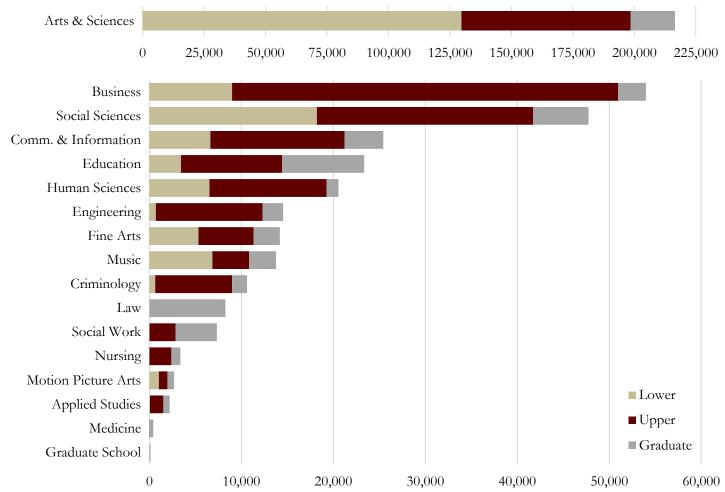
	Lower	<u>Upper</u>	Grad I	Grad II	Total
CI - College of Communication and Information	6,631	14,584	3,728	487	25,430
Percent of University Student Credit Hours	3.5%	6.9%	11.5%	1.4%	5.5%
CICOM - Communication	4,572	9,603	1,051	187	15,413
CICSI - Communication Disorders	1,231	1,599	1,058	57	3,945
CILIS - Information	828	3,382	1,619	243	6,072
CR - College of Criminology & Criminal Justice Percent of University Student Credit Hours	630 <i>0.3%</i>	8,360 <i>4.0%</i>	942 <i>2.9%</i>	681 2.0%	10,613 2.3%
ED - College of Education	3,427	11,001	4,493	4,429	23,350
Percent of University Student Credit Hours	1.8%	5.2%	13.9%	12.9%	5.0%
EDLPS - Educational Leadership & Policy Studies	804	267	1,129	1,050	3,250
EDPLS - Educational Psychology & Learning Systems	414	1,909	909	2,737 209	5,969 5,262
EDSPM - Sport Mgmt. Recreational Mgmt.& Physical Ed. EDTED - Teacher Education	1,224 985	2,816 6,009	1,013 1,442	433	5,262 8,869
		*			
EG - College of Engineering Percent of University Student Credit Hours	693 <i>0.4%</i>	11,604 5.5%	984 <i>3.0%</i>	1,254 <i>3.6%</i>	14,535 3.1%
EGCBE - Chemical and Biomedical Engineering	36	1,932	3.0 % 87	183	2,238
EGCEE - Civil and Environmental Engineering	360	2,513	148	94	3,115
EGECE - Electrical and Computer Engineering	75	2,327	297	339	3,038
EGIND - Industrial and Manufacturing Engineering	142	1,119	167	271	1,699
EGMCH - Mechanical Engineering	80	3,713	285	367	4,445
VA - College of Fine Arts	5,337	5,978	2,371	495	14,181
Percent of University Student Credit Hours	2.8%	2.8%	7.3%	1.4%	3.0%
VAAED - Art Education	0	117	494	197	808
VAAHS - Art History	1,137	1,248	281	220	2,886
VAART - Art	1,463	1,573	341	3	3,380
VADAN - Dance	1,103	729	272	3	2,107
VAIND - Interior Design	420	1,050	242	0	1,712
VATHE - School of Theatre	1,214	1,261	741	72	3,288
GR - The Graduate School	0	0	18	102	120
Percent of University Student Credit Hours	0.0%	0.0%	0.1%	0.3%	0.0%+
HS - College of Human Sciences	6,533	12,725	780	515	20,553
Percent of University Student Credit Hours	3.5%	6.1%	2.4%	1.5%	4.4%
HSFCS - Family and Child Sciences	2,913	3,547	135	243	6,838
HSNES - Nutrition, Food & Exercise Science HSRMP - Retail Merchandising & Product Development	2,816 804	5,849 3,329	598 47	272 0	9,535 4,180
LW - College of Law Percent of University Student Credit Hours	0 0.0%	0 0.0%	253 <i>0.8%</i>	8,013 <i>23.3%</i>	8,266 1.8%
MD - College of Medicine (non-M.D.)	0	33	120	266	419
Percent of University Student Credit Hours	0.0%	0.0%+	0.4%	0.8%	0.1%
MD - College of Medicine	0	33	108	0	141
MDHSI - Health Sciences Interdisciplinary	0	0	12	266	278
MP - College of Motion Picture Arts	1,026	935	722	0	2,683
Percent of University Student Credit Hours	0.5%	0.4%	2.2%	0.0%	0.6%
MU - College of Music	6,848	3,980	1,358	1,578	13,764
Percent of University Student Credit Hours	3.6%	1.9%	4.2%	4.6%	3.0%
NR - College of Nursing	0	2,381	152	832	3,365
Percent of University Student Credit Hours	0.0%	1.1%	0.5%	2.4%	0.7%
SW - College of Social Work	12	2,841	4,308	175	7,336
Percent of University Student Credit Hours	0.0%+	1.4%	13.3%	0.5%	1.6%
· · · · · · · · · · · · · · · · · · ·					

State Fundable Student Credit Hours by Department, Fall 2015

SS - College of Social Sciences and Public Policy Percent of University Student Credit Hours SSAFA_INT - African American Studies SSAST_INT - Asian Studies SSECO - Economics SSGEO - Geography	Lower 18,208 9.7% 84 0 9,435 2,877	<u>Upper</u> 23,522 11.2% 56 0 5,164 2,067	Grad I 3,837 11.8% 0 6 220 288	Grad II 2,182 6.3% 0 0 644 266	Total 47,749 10.3% 140 6 15,463 5,498
SSHPR - Health Policy Research	0	0	159	0	159
SSIAF_INT - International Affairs	83	1,582	286	9	1,960
SSISS_INT - Interdisciplinary Social Science	35	376	75	0	486
SSPAD - School of Public Administration & Policy	0	1,782	1,155	267	3,204
SSPOS - Political Science	1,965	5,274	500	350	8,089
SSREE_INT – Russian & East European Studies	0	0	2	0	2
SSSOC - Sociology	3,321	6,483	225	492	10,521
SSURP - Urban & Regional Planning	408	738	921	154	2,221
UNIVERSITY TOTALS	188,173	210,002	32,394	34,434	465,003

MD - College of Medicine (M.D. Instruction)

State Fundable Student Credit Hours, Fall 2015



Source: Fall Final Student Instruction File, All Campus

Online Resource: The student credit hour and FTE reports can be accessed online at ir.fsu.edu/sch/studentcredithours.htm

Grad III

8,006

Total

8,006

State Fundable Student Credit Hours and Headcount by Level/Semester

State Fun	dable Stud	ent Credit	Hours			Headcount I	Headcount Enrollments					
2009-10	Summer	Fall	Spring	Total	Annual FTE	2009-10	Summer	Fall	Spring			
Lower	50,765	181,522	166,513	398,800	9,970.0	Lower	4,499	11,372	9,469			
Upper	66,113	210,960	212,893	489,966	12,249.2	Upper	12,574	19,019	19,536			
Grad I	22,300	39,494	35,510	97,304	3,040.8	Graduate	5,667	8,553	8,103			
Grad II	15,283	32,009	31,189	78,481	<u>2,452.5</u>	Unclassified	<u>1,148</u>	<u>1,207</u>	1,071			
Total	154,461	463,985	446,105	1,064,551	27,712.4	Total	23,888	40,151	38,179			
2010-11*	Summer	Fall	Spring	Total	Annual FTE	2010-11	Summer	Fall	Spring			
Lower	51,453	188,642	173,045	413,140	10,328.5	Lower	4,505	11,806	9,978			
Upper	63,890	208,848	212,965	485,703	12,142.6	Upper	12,137	19,124	19,879			
Grad I	20,146	36,442	33,336	89,924	2,810.1	Graduate	5,784	8,482	8,062			
Grad II	17,023	34,618	33,894	<u>85,535</u>	<u>2,673.0</u>	Unclassified	<u>1,205</u>	<u>1,303</u>	<u>1,126</u>			
Total	152,512	468,550	453,894	1,074,302	27,954.2	Total	23,631	40,715	39,045			
2011-12	Summer	Fall	Spring	Total	Annual FTE	2011-12	Summer	Fall	Spring			
Lower	54,847	195,887	177,279	428,013	10,700.3	Lower	4,422	12,089	10,122			
Upper	63,289	208,172	212,996	484,457	12,111.4	Upper	12,550	19,664	20,437			
Grad I	18,529	36,206	34,128	88,863	2,777.0	Graduate	5,663	8,450	8,119			
Grad II	<u>17,507</u>	<u>35,465</u>	34,149	<u>87,121</u>	<u>2,722.5</u>	Unclassified	<u>1,426</u>	<u>1,354</u>	<u>1,061</u>			
Total	154,172	475,730	458,552	1,088,454	28,311.2	Total	24,061	41,557	39,739			
2012-13	Summer	Fall	Spring	Total	Annual FTE	2012-13	Summer	Fall	Spring			
Lower	52,192	189,576	175,927	417,695	10,442.4	Lower	4,286	11,586	9,517			
Upper	60,667	211,987	214,032	486,686	12,167.2	Upper	12,632	20,310	21,271			
Grad I	18,517	34,125	32,307	84,949	2,654.7	Graduate	5,615	8,139	7,780			
Grad II	<u>17,111</u>	34,416	33,573	<u>85,100</u>	<u>2,659.4</u>	Unclassified	<u>1,161</u>	<u>1,191</u>	<u>1,064</u>			
Total	148,487	470,104	455,839	1,074,430	27,923.6	Total	23,694	41,226	39,632			
2013-14	Summer	Fall	Spring	Total	Annual FTE	2013-14	Summer	Fall	Spring			
Lower	49,806	186,224	165,985	402,015	10,050.4	Lower	4,147	12,020	9,910			
Upper	60,387	213,334	216,798	490,519	12,263.0	Upper	12,823	20,125	21,159			
Grad I	16,525	32,300	31,406	80,231	2,507.2	Graduate	5,534	8,035	7,711			
Grad II	<u>17,312</u>	35,728	33,547	<u>86,587</u>	<u>2,705.8</u>	Unclassified	977	<u>1,131</u>	<u>1,025</u>			
Total	144,030	467,586	447,736	1,059,352	27,526.4	Total	23,481	41,311	39,805			
2014-15	Summer	Fall	Spring	Total	Annual FTE	2014-15	Summer	Fall	Spring			
Lower	49,437	186,731	169,598	405,766	10,093.1	Lower	4,591	12,024	10,224			
Upper	57,274	215,238	216,547	489,059	12,313.9	Upper	12,67 0	20,559	21,025			
Grad I	16,448	33,005	31,173	80,626	2,532.3	Graduate	5,347	7,967	7,559			
Grad II	<u>17,393</u>	34,808	33,589	<u>85,790</u>	<u>2,715.2</u>	Unclassified	<u>1,068</u>	<u>1,187</u>	<u>1,093</u>			
Total	140,552	469,782	450,907	1,061,241	27,654.5	Total	23,676	41,737	39,901			
2015-16	Summer	Fall	Spring	Total	Annual FTE	2015-16	Summer	Fall	Spring			
Lower	51,474	188,173	173,798	413,445	10,336.1	Lower	5,107	12,441	10,157			
Upper	57,572	210,002	208,831	476,405	11,910.1	Upper	12,806	19,967	20,925			
Grad I	16,103	32,394	31,995	80,492	2,515.4	Graduate	5,174	7,814	7,606			
Grad II	<u>17,789</u>	34,434	33,568	<u>85,791</u>	<u>2,681.0</u>	Unclassified	<u> 1,076</u>	<u>1,205</u>	<u>1,114</u>			
Total	142,938	465,003	448,192	1,056,133	27,442.6	Total	24,163	41,427	39,802			

^{*} Beginning in summer 2010, all credit hours for doctorate-seeking students are classified as Grad II, regardless of status as a beginning or advanced graduate.

Source: Final Student Instruction Files (SIF)

	2009-10	<u>2010-11</u>	<u>2011-12</u>	2012-13	2013-14	2014-15
College of Applied Studies Total Upper			69.2 60.3	118.5 112.0	147.3 143.2	131.1 128.9
Graduate			8.9	6.5	4.1	2.2
Professional Communication Upper						2.0 2.0
Public Safety & Security Upper			35.9 34.6	66.7 66.4	91.1 90.8	83.8 83.2
Graduate			1.3	0.3	0.3	0.6
Recreation & Leisure Studies Upper Graduate			33.3 25.7 7.6	51.8 45.6 6.2	56.2 52.4 3.8	45.3 43.7 1.6
College of Arts and Sciences Total	11,870.2	12,121.3	12,294.0	12,182.8	12,153.5	12,274.2
Lower	6,709.6	6,810.2	6,948.6	6,754.5	6,729.1	6,802.4
Upper	3,756.4	3,905.8	3,904.7	4,026.8	3,968.1	4,022.0
Graduate	1,404.2	1,405.3	1,440.7	1,401.5	1,456.3	1,449.8
Arts & Sciences, Interdisciplinary Lower Upper					165.5 148.4 17.1	222.8 203.0 19.8
Anthropology	258.6	260.9	191.7	175.2	173.5	198.2
Lower	119.1	136.3	132.8	108.6	113.6	130.4
Upper	125.9	111.6	55.3	66.3	59.9	67.8
Graduate	13.6	13.0	3.6	0.3	0.0	0.0
Biological Science	1,055.6	1,052.1	1,084.8	1,126.2	1,096.7	1,137.8
Lower Upper	615.5 338.2	611.1 341.4	608.4 361.0	626.5 386.1	603.0 374.1	623.9 398.7
Graduate	101.9	99.6	115.4	113.6	119.6	115.1
Chemistry and Biochemistry	863.5	870.4	905.6	932.5	917.6	924.0
Lower	593.3	597.6	621.1	647.9	630.6	627.2
Upper	131.1	134.1	137.9	142.1	141.7	146.4
Graduate	139.1	138.7	146.6	142.5	145.3	150.4
Classics Subtotal	382.4	400.3	387.4	369.6	396.7	381.0
Lower Upper	86.5 261.1	87.7 280.4	65.5 286.7	75.6 259.7	104.8 250.6	122.8 216.6
Graduate	34.8	32.2	35.2	34.3	41.3	41.6
Classics	320.2	336.5	331.6	316.4	351.3	346.7
Lower	40.7	38.3	24.2	37.9	71.0	98.7
Upper	256.5	275.4	281.6	254.6	247.5	213.5
Graduate	23.0	22.8	25.8	23.9	32.8	34.5
Greek	16.2	15.6	13.7	12.4	10.1	7.2
Lower	9.4	9.4	7.7	5.7	5.0	2.3
Upper Graduate	1.7 5.1	2.0 4.2	1.4 4.6	1.9 4.8	0.9 4.2	1.1 3.8
Latin Lower	46.0 36.4	48.2 40.0	42.1 33.6	40.8 32.0	35.3 28.8	27.1 21.8
Upper	2.9	3.0	3.7	3.2	2.2	2.0
Graduate	6.7	5.2	4.8	5.6	4.3	3.3
Computer Science	592.3	616.0	685.1	690.4	701.4	793.8
Lower	349.5	342.2	362.3	343.4	312.2	358.9
Upper	145.6	183.2	222.4	253.8	278.2	321.1
Graduate	97.2	90.6	100.4	93.2	111.0	113.8
Earth, Ocean & Atmospheric Science*		481.2	521.8	519.9	533.6	473.3
Lower		316.1 59.1	331.9 83.1	317.9 93.9	309.8 106.0	261.6 108.7
Upper Graduate		106.0	106.8	108.1	106.9 116.9	108.7
Graduate		100.0	100.0	100.1	110.7	103.1

^{*}The departments of Geological Sciences, Meteorology, and Oceanography merged to form Earth, Ocean & Atmospheric Science in 2010-11.

	<u>2009-10</u>	<u>2010-11</u>	<u>2011-12</u>	2012-13	2013-14	<u>2014-15</u>
College of Arts and Sciences (continued) English Lower Upper Graduate	1,437.7 770.9 531.5 135.3	1,471.3 751.9 582.9 136.5	1,451.6 712.8 601.9 136.9	1,406.3 653.8 622.4 130.1	1,363.5 653.1 577.1 133.3	1,324.1 637.8 565.7 120.6
Geological Sciences Lower Upper Graduate	153.9 122.2 8.3 23.4					
History Lower Upper Graduate	921.6 493.7 299.9 128.0	913.6 481.3 317.7 114.6	833.2 440.3 296.8 96.1	815.0 427.4 292.9 94.8	728.3 361.0 289.5 77.8	700.2 315.5 321.0 63.8
Honors Lower	1.1 1.1	0.0 0.0	1.0 1.0	1.1 1.1	0.0 0.0	0.0 0.0
Humanities Lower Upper Graduate	505.5 143.3 314.0 48.2	402.6 113.9 259.1 29.6	329.5 97.8 211.7 20.0	294.8 95.7 188.4 10.7	263.0 92.3 163.4 7.3	220.3 78.7 134.8 6.8
Mathematics Lower Upper Graduate	1,191.9 988.4 106.1 97.4	1,220.8 1,021.7 102.6 96.5	1,254.5 1,028.5 115.5 110.5	1,267.2 1,033.1 126.1 108.0	1,249.1 1,014.5 138.2 96.4	1,235.5 1,003.0 134.0 98.5
Meteorology Lower Upper Graduate	124.8 49.9 23.3 51.6					
Modern Languages Subtotal: Lower Upper Graduate	994.6 717.5 204.2 72.9	1,069.7 749.1 240.4 80.2	1,091.7 777.4 243.2 71.1	1,073.6 754.1 257.2 62.3	1,090.0 783.5 239.4 67.1	1,052.6 740.6 245.1 66.9
Arabic Lower Upper Graduate	26.8 21.7 3.0 2.1	28.4 22.8 3.1 2.5	23.8 20.9 1.7 1.2	20.0 14.7 3.5 1.8	27.3 22.6 3.8 0.9	23.0 16.4 5.6 1.0
Chinese Lower Upper Graduate	49.6 35.3 13.6 0.7	50.8 31.1 18.7 1.0	58.2 36.0 20.9 1.3	54.6 33.6 20.2 0.8	53.9 28.5 24.2 1.2	40.0 21.0 18.2 0.8
French Lower Upper Graduate	167.5 120.6 29.7 17.2	182.0 126.6 35.3 20.1	177.7 128.8 34.0 14.9	182.1 130.3 38.5 13.3	172.3 127.6 32.2 12.5	175.7 122.1 42.5 11.1
German Lower Upper Graduate	67.1 47.0 14.2 5.9	73.5 50.2 17.0 6.3	77.2 53.4 19.1 4.7	86.5 59.0 21.9 5.6	79.5 54.6 17.9 7.0	74.1 49.7 16.7 7.7
Hebrew Lower Upper Graduate	8.6 7.9 0.7 0.0	8.8 8.0 0.8 0.0	8.0 8.0 0.0 0.0	12.1 8.7 3.4 0.0	7.3 7.3 0.0 0.0	5.6 5.6 0.0 0.0
Italian Lower Upper Graduate	110.1 87.9 15.1 7.1	111.5 87.8 17.6 6.1	119.5 93.3 20.5 5.7	113.5 85.3 23.6 4.6	108.1 79.4 23.0 5.7	94.4 68.5 20.5 5.4

	2009-10	<u>2010-11</u>	<u>2011-12</u>	<u>2012-13</u>	2013-14	<u>2014-15</u>
College of Arts and Sciences (continued)						
Modern Languages (continued)	47.6	54.6	65.2	62.2	59.9	52.8
Japanese Lower	33.7	35.5	41.7	41.1	39.9 39.2	33.0
Upper	13.3	18.1	22.1	20.5	20.0	18.8
Graduate	0.6	1.0	1.4	0.6	0.7	1.0
Modern Languages, general	16.6	20.8	24.1	24.6	21.8	25.7
Lower	0.0	0.1	0.0	0.0	0.7	0.0
Upper	8.3	12.4	11.1	9.5	19.1	10.4
Graduate	12.5	11.6	13.5	12.3	15.8	15.3
Portuguese	11.1	10.2	12.2	12.2	16.3	10.9
Lower	4.7	3.9	3.1	5.9	7.0	5.0
Upper	5.0	7.0	8.0	8.6	4.5	5.4
Graduate	0.5	1.3	1.1	1.8	0.5	0.5
Russian	42.7	49.4	49.1	53.3	51.0	54.7
Lower	19.6	21.3	22.8	24.3	21.4	20.6
Upper Graduate	18.1 5.0	23.6 4.5	21.4 4.9	23.6 5.4	26.4 3.2	27.5 6.6
Slavic	5.7	8.0	6.8	7.6	9.6	10.5
Upper Graduate	5.5 0.2	7.6 0.4	6.8 0.0	7.4 0.2	9.6 0.0	10.1 0.4
Spanish	437.9	466.4	469.4	443.6	473.5	485.1
Lower	339.1 77.7	361.8 79.2	369.4 77.6	351.2 76.5	395.2 58.7	398.6 69.4
Upper Graduate	21.1	25.4	22.4	15.9	19.6	17.1
		2011		10.5	17.0	1771
Oceanography Lower	212.1 167.0					
Lower Upper	9.8					
Graduate	35.3					
Philosophy	347.5	353.6	350.0	278.0	331.8	363.0
Lower	182.1	192.5	193.1	133.1	191.9	218.7
Upper	129.2	125.3	119.0	113.1	104.3	109.4
Graduate	36.2	35.8	37.9	31.8	35.6	34.9
Physics	518.4	572.3	592.9	606.9	616.8	659.9
Lower	379.6	401.9	411.5	412.7	418.0	453.6
Upper	40.4	47.8	49.1	56.3	56.1	49.1
Graduate	98.4	122.6	132.3	137.9	142.7	157.2
Psychology	1,335.9	1,371.2	1,372.9	1,402.5	1,405.7	1,407.3
Lower	378.7	349.6	368.6	355.3	343.6	343.8
Upper	802.7	868.8	851.5	888.6	907.4	910.0
Graduate	154.5	152.8	152.8	158.6	154.7	153.5
Religion	435.4	467.9	495.2	423.2	453.3	473.6
Lower	195.7	224.6	233.3	182.7	221.1	243.8
Upper Graduate	200.2 39.5	201.6 41.7	207.0 54.9	190.6 49.9	177.4 54.8	176.9 52.9
Scientific Computing	56.8	105.7	173.1	209.2	46.2	45.8
Lower	6.5 19.0	62.0 5.6	123.9 16.2	155.9 19.8	0.0 14.0	0.0 12.1
Upper Graduate	31.3	38.1	33.0	33.5	32.2	33.7
Statistics	425.7	464.5	542.6	553.8	577.2	616.9
Lower Upper	349.1 29.1	370.7 37.1	438.8 39.8	429.7 58.8	427.9 63.6	439.0 72.8
Graduate	47.5	56.7	64.0	65.3	85.7	104.9

College of Arts and Sciences (continued)	<u>2009-10</u>	<u>2010-11</u>	<u>2011-12</u>	<u>2012-13</u>	2013-14	<u>2014-15</u>
Interdepartmental Programs and Institutes:						
American and Florida Studies	37.3	1.0	0.3	0.3	0.0	0.0
Lower	0.0	0.0	0.0	0.0	0.0	0.0
Upper	35.4	0.1	0.0	0.0	0.0	0.0
Graduate	1.9	0.9	0.3	0.3	0.0	0.0
Geophysical Fluid Dynamics Graduate	1.7 1.7	2.4 2.4	3.8 3.8	6.5 6.5	8.6 8.6	8.8 8.8
History and Philosophy of Science	1.4	7.1	7.1	10.7	9.8	12.8
Upper	1.4	7.1	7.1	10.7	9.4	12.1
Graduate	0.0	0.0	0.0	0.0	0.4	0.7
Molecular Biophysics	14.5	17.0	18.9	19.8	25.3	22.7
Graduate	14.5	17.0	18.9	19.8	25.3	22.7
College of Business Total	3,075.3	3,242.6	3,486.4	3,445.6	3,127.2	3,038.9
Lower	314.8	566.5	828.7	923.3	624.5	511.2
Upper	2,496.7	2,390.5	2,324.0	2,239.5	2,287.1	2,295.5
Graduate	263.8	285.6	333.7	282.8	215.6	232.2
Accounting	600.2	567.4	568.9	599.4	577.6	598.2
Lower	237.6	225.3	239.6	297.0	272.0	278.9
Upper	307.2	290.9	266.2	249.4	259.8	257.6
Graduate	55.4	51.2	63.1	53.0	45.8	61.7
Business Administration	7.6	8.9	8.7	7.3	1.5	0.0
Lower	6.9	5.4	5.0	2.6	0.0	0.0
Upper	0.7	3.5	3.7	4.7	1.5	0.0
Dedman School of Hospitality	245.5	578.4	929.3	1,026.2	690.9	379.0
Lower	64.8	329.8	578.3	617.8	294.2	86.2
Upper	180.7	248.5	351.0	408.4	396.7	292.8
Graduate	0.0	0.1	0.0	0.0	0.0	0.0
Entrepreneurship, Strategy & Information Lower Upper	Systems*					209.5 14.9 172.0
Graduate		2011 15 I4.		(22.6
* Entrepreneurship, Strategy & Info. Sys. began as d	_			ms from otner ac	eparimenis in in	e College.
Finance	621.9	586.4	562.8	525.5	517.6	523.2
Upper	562.4	520.0	475.8	450.5	455.8	461.0
Graduate	59.5	66.4	87.0	75.0	61.8	62.2
Management Information Systems	32.7	1.6	0.4	0.3	0.3	0.0
Upper	19.1	0.0	0.0	0.0	0.0	0.0
Graduate	13.6	1.6	0.4	0.3	0.3	0.0
Management	618.0	653.4	616.7	547.4	559.2	404.4
Lower	5.5	5.9	5.9	5.9	9.8	1.4
Upper Graduate	561.8 50.7	570.3	534.5	482.7	506.4	371.8
		77.2	76.3	58.8	43.0	31.2
Marketing	516.7	460.5	438.4	420.3	415.2	456.9
Upper	465.3	403.8	372.3	353.8	368.0	420.6
Graduate	51.4	56.7	66.1	66.5	47.2	36.3
Risk Mgmt/Insurance, Real	420 5	2064	261.4	210.2	265.2	465.5
Estate & Business Law Lower	432.7 0.0	386.1 0.0	361.4 0.0	319.2 0.0	365.3 48.6	467.7 130.0
Lower Upper	399.5	353.7	320.6	290.0	48.6 299.2	319.4
Graduate	33.2	32.4	40.8	29.2	17.5	18.3
College of Communication and Information Total	1,624.7	1,624.9	1,599.7	1,579.9	1,565.0	1,543.2
Lower	329.1 735.4	327.0 775.5	344.4 776.2	356.2 781.3	336.9 827.5	372.2 787.1
Upper Graduate	560.2	775.5 522.4	479.1	/81.3 442.4	827.5 400.6	787.1 383.9
Graduate	300.4	J44. †	ਜ / ੭.1	774.7	+00.0	303.9

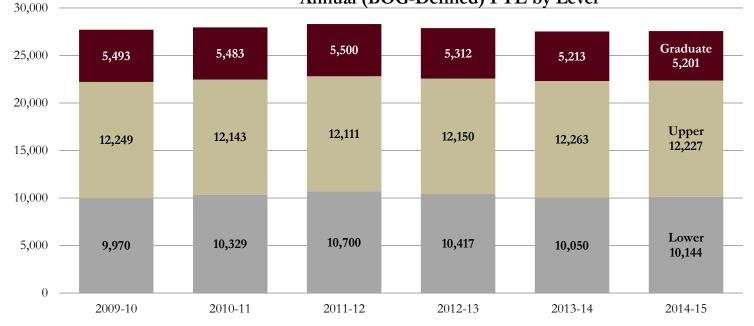
	2009-10	<u>2010-11</u>	<u>2011-12</u>	<u>2012-13</u>	2013-14	<u>2014-15</u>
College of Communication and Information* (contin Communication	uea) 887.5	929.0	938.5	944.0	925.4	929.6
Lower	270.0	265.2	271.7	283.0	255.5	280.5
Upper	498.4	544.4	549.4	543.9	562.6	543.5
Graduate	119.1	119.4	117.4	117.1	107.3	105.6
Communication Disorders	246.4	253.7	267.7	266.9	276.0	276.3
Lower	44.3	52.7	60.8	61.6	65.1	69.1
Upper	86.6	84.3	84.7	85.6	92.0	87.2
Graduate	115.5	116.7	122.2	119.7	118.9	120.0
Information	490.8	442.2	393.6	369.0	363.6	337.3
Lower	14.8	9.1	11.9	11.6	16.3	22.6
Upper	150.4	146.8	142.2	151.8	173.0	156.4
Graduate	325.6	286.3	239.5	205.6	174.3	158.3
* The College of Communication and the College of Information me.	rged to form the C	College of Comn	nunication and	Information ef	<i>fective 2009-10</i>).
College of Criminology & Criminal Justice	633.3	706.2	665.8	634.7	640.7	706.0
Lower	63.8	57.4	51.2	49.5	52.9	63.9
Upper	466.3	555.1	524.0	493.1	496.7	536.4
Graduate	103.2	93.7	90.7	92.1	91.1	105.7
College of Education Total	1,792.5	1,648.0	1,533.3	1,562.9	1,555.4	1,574.3
Lower	214.2	219.2	201.2	199.1	202.2	211.4
Upper	774.8	645.9	579.8	640.7	646.0	668.5
Graduate	803.5	782.9	752.3	723.1	707.2	694.4
Educational Leadership & Policy Stds	218.9	251.8	249.1	228.1	223.6	224.0
Lower	38.5	44.4	42.8	41.6	39.9	43.8
Upper	12.7	13.0	13.7	16.2	17.6	14.2
Graduate	167.7	194.4	192.6	170.3	166.1	166.0
Ed. Psychology and Learning Systems	422.4	413.9	416.6	415.1	400.9	426.6
Lower	32.8	33.7	33.9	34.0	32.5	37.4
Upper	109.7	93.7	80.6	88.1	89.1	112.6
Graduate	279.9	286.5	302.1	293.0	279.3	276.6
School of Teacher Education	677.1	583.8	558.6	594.3	579.7	572.0
Lower	25.5	25.0	25.0	32.7	43.1	44.2
Upper	410.6	367.8	366.3	395.5	366.4	359.2
Graduate	241.0	191.0	167.3	166.1	170.2	168.6
Sport Management, Recreation		•••				
Management and Physical Education	474.1	398.4	308.8	325.4	351.3	351.7
Lower Upper	117.4 241.8	116.1 171.3	99.4 119.1	90.8 140.9	86.7 172.9	86.0 182.5
Graduate	114.9	111.0	90.3	93.7	91.7	83.2
College of Engineering Total	646.8	654.0	706.4	722.4	773.2	842.7
Lower	37.5 481.7	34.5 488.3	35.0 530.2	29.1 549.9	32.7 595.7	31.2 637.9
Upper Graduate	127.6	131.2	141.2	143.4	144.8	173.6
			68.0			
Chemical & Biomedical Engineering Lower	68.3 0.7	60.7 0.9	1.0	83.0 0.9	105.0 0.0	126.6 0.0
Upper	52.0	43.8	49.1	65.8	87.6	104.5
Graduate	15.6	16.0	17.9	16.3	17.4	22.1
Civil & Environmental Engineering	213.0	205.2	212.9	187.6	149.5	156.3
Lower	21.6	18.5	18.8	10.1	14.5	17.8
Upper	175.4	169.1	173.6	156.4	116.2	116.6
G r aduate	16.0	17.6	20.5	21.1	18.8	21.9
Electrical & Computer Engineering	136.5	140.1	160.8	181.7	183.4	177.1
Lower	9.2	9.6	9.3	11.2	9.4	4.6
Upper	88.9	91.6	110.7	128.0	135.0	129.5
Graduate	38.4	38.9	40.8	42.5	39.0	43.0

	2009-10	<u>2010-11</u>	2011-12	<u>2012-13</u>	2013-14	<u>2014-15</u>
College of Engineering (continued)						
Industrial & Manufacturing Engineering	62.4	60.8	59.3	60.3	71.5	90.1
Lower Upper	6.0 33.8	5.4 38.2	6.0 35.1	6.9 33.3	7.3 41.9	7.1 45.3
Graduate	22.6	17.2	18.2	20.1	22.3	37.7
Mechanical Engineering Lower	166.6 0.0	187.1 0.0	205.7 0.0	209.8 0.0	263.7 1.5	292.7 1.8
Upper	131.6	145.6	161.8	166.4	215.0	242.0
Graduate	35.0	41.5	43.9	43.4	47.2	48.9
College of Fine Arts Total	975.8	972.6	953.8	862.2	842.7	800.5
Lower	339.6	358.5	354.6	299.0	315.7	304.5
Upper	419.1	404.0	391.3	367.7	328.8	296.1
Graduate	217.1	210.1	207.9	195.5	198.2	200.0
Art	256.8	234.3	236.6	193.7	184.4	179.5
Lower	130.4	136.6	139.4	101.7	87.1	81.5
Upper	108.5	80.4	77.7	79.0	82.2	77.5
Graduate	17.9	17.3	19.5	13.0	15.1	20.5
Art Education	66.7	61.4	49.9	52.5	52.6	53.1
Upper	15.6	10.6	2.0	1.4	0.7	2.0
Graduate	51.1	50.8	47.9	51.1	51.9	51.1
Art History	159.1	178.3	190.1	177.7	180.8	152.7
Lower	2.2	6.5	10.1	20.9	46.5	51.6
Upper	126.8	138.7	139.5	117.0	98.9	66.6
Graduate	30.1	33.1	40.5	39.8	35.4	34.5
Dance	160.0	154.5	156.6	149.2	129.5	126.1
Lower	94.9	87.1	84.0	76.7	69.8	66.4
Upper	43.0	47.9	53.9	56.0	44.3	39.8
Graduate	22.1	19.5	18.7	16.5	15.4	19.9
Interior Design	110.3	108.2	96.5	94.3	91.5	94.7
Lower	24.8	23.9	20.7	18.7	22.5	24.4
Upper	54.0	54.2	52.7	53.0	40.8	48.4
Graduate	31.5	30.1	23.1	22.6	28.2	21.9
School of Theatre	222.9	235.9	224.2	194.8	203.8	194.4
Lower	87.3	104.4	100.3	81.0	89.7	80.6
Upper	71.2	72.2	65.7	61.3	61.9	61.6
Graduate	64.4	59.3	58.2	52.5	52.2	52.2
College of Human Sciences Total	1,546.1	1,496.1	1,493.6	1,415.2	1,401.5	1,302.4
Lower	440.5	430.2	422.2	374.4	369.9	392.2
Upper	982.7	939.6	946.3	913.2	903.7	799.7
Graduate	122.9	126.3	125.1	127.6	127.9	110.6
Family and Child Sciences	581.3	601.3	585.6	520.9	489.7	453.3
Lower	236.1	249.6	227.9	193.8	198.2	218.8
Upper	308.5 36.7	314.3 37.4	319.3 38.4	285.7	256.5 35.0	207.7
Graduate				41.4		26.8
Nutrition, Food, & Exercise Science	601.8	597.1	620.6	623.5	635.0	597.9
Lover	153.3 375.4	142.8 379.4	154.6 397.9	139.9 412.9	135.7 423.7	143.3 384.4
Upper Graduate	73.4	74.9	68.1	70.7	75.6	70.2
	363.0	297.8	287.5	270.8	276.8	251.2
Retail Merchandising & Product Dev't Lower	363.0 51.1	297.8 37.8	287.5 39.8	270.8 40.7	276.8 36.0	251.2 29.9
Upper	298.8	246.0	229.1	214.6	223.5	207.7
Graduate	13.1	14.0	18.6	15.5	17.3	13.6

	<u>2009-10</u>	<u>2010-11</u>	<u>2011-12</u>	<u>2012-13</u>	<u>2013-14</u>	<u>2014-15</u>
College of Law	709.9	709.9	670.4	652.1	639.3	602.3
Graduate	709.9	709.9	670.4	652.1	639.3	602.3
College of Medicine Total (non-M.D.) Lower	29.8 0.0	36.7 2.3	33.8 0.9	39.4 0.9	39.6 0.8	44.4 3.4
Upper	1.5	2.4	0.9	2.3	3.4	3.5
Graduate	28.3	32.0	32.0	36.2	35.4	37.5
College of Medicine	9.3	13.7	12.4	14.5	14.0	13.1
Lower Upper	0.0 1.5	2.3 2.4	0.9 0.9	0.9 1.5	0.8 3.4	0.7 2.6
Graduate	7.8	9.0	10.6	12.1	9.8	9.8
Health Sciences Interdisciplinary	20.5	23.0	21.4	24.9	25.6	31.4
Lower	0.0 0.0	0.0	0.0	0.0 0.8	0.0	2.7 0.9
Upper Graduate	20.5	0.0 23.0	0.0 21.4	24.1	0.0 25.6	27.8
College of Motion Picture Arts	163.2	169.5	167.9	166.8	186.6	188.6
Lower	38.7	41.4	40.3	37.8	42.0	51.5
Upper Graduate	53.3 71.2	54.7 73.4	54.6 73.0	55.1 73.9	74.1 70.5	68.1 69.0
College of Music	842.5	840.8	839.7	803.0	783.6	784.2
Lower	372.0	382.4	389.6	363.5	339.0	336.0
Upper	233.8	215.5	212.2	213.8	220.8	230.2
Graduate	236.7	242.9	237.9	225.7	223.8	218.0
College of Nursing	277.6 219.6	238.4 184.3	245.0 190.2	227.5 168.4	231.7 169.3	229.7 165.0
Upper Graduate	58.0	54.1	54.8	59.1	62.4	64.7
College of Social Sciences & Public Policy Total	3,055.8	2,982.8	2,975.4	2,875.9	2,846.1	2,909.8
Lower	1,107.0	1,094.5	1,078.6	1,023.0	998.6	1,063.9
Upper Graduate	1,447.3 501.5	1,401.2 487.1	1,421.0 475.8	1,391.8 461.2	1,399.0 448.5	1,393.4 452.4
African American Studies	25.3	24.1	22.6	18.1	12.8	19.8
Lower	15.3	14.3	14.2	12.8	9.5	12.8
Upper	10.0	9.8	8.4	5.3	3.3	7.0
Asian Studies	1.0	3.4	3.3	0.3	0.2	2.1
Upper Graduate	0.5 0.5	0.9 2.5	0.5 2.8	0.1 0.2	0.0 0.2	1.8 0.3
Demography	1.5	2.7	3.5	1.6	0.9	1.4
Graduate	1.5	2.7	3.5	1.6	0.9	1.4
Economics	765.1	773.0	818.6	823.4	806.3	861.6
Lower	415.0	435.4	473.1	470.3	460.8	484.7
Upper Graduate	287.8 62.3	274.1 63.5	278.4 67.2	282.5 70.6	274.0 71.5	310.1 66.8
Geography	424.2	440.6	410.4	389.3	347.2	345.5
Lower	223.7	222.9	200.1	174.8	166.2	193.4
Upper Graduate	140.8 59.7	164.3 53.4	166.2 44.1	166.6 47.9	137.1 43.9	114.4 37.7
Interdisciplinary Social/Health Sci.	2.7	5.2	2.9	1.7	1.7	2.9
Graduate	2.7	5.2	2.9	1.7	1.7	2.9
International Affairs	42.5	43.1	73.7	94.4	93.3	105.7
Lower Upper	0.0 20.9	0.0 21.7	0.0 55.5	0.0 68.9	0.0 73.2	2.1 86.0
Graduate	21.6	21.4	18.2	25.5	20.1	17.6
Political Science	736.4	666.8	641.2	571.8	563.1	488.5
Lower	219.9	205.5	182.1	166.9	141.4	132.4
Upper Graduate	428.0 88.5	391.9 69.4	381.2 77.9	329.1 75.8	355.0 66.7	290.3 65.8
Staduate	00.5	U.T	11.7	13.0	00.7	05.0

	2009-10	<u>2010-11</u>	<u>2011-12</u>	2012-13	2013-14	<u>2014-15</u>	
College of Social Sciences & Public Policy Total (conti	inued)						
Russian & East European Studies	0.5	0.2	0.0	0.2	0.2	0.3	
Graduate	0.5	0.2	0.0	0.2	0.2	0.3	
Social Sciences, Interdisciplinary	14.7	11.3	17.4	12.6	16.9	26.5	
Lower	0.0	0.0	0.0	0.0	2.6	4.6	
Upper	6.0	4.4	5.0	4.7	4.5	13.8	
Graduate	8.7	6.9	12.4	7.4	9.8	8.1	
School of Public Admin. & Policy	217.1	204.3	193.5	185.6	190.8	230.8	
Upper	103.2	86.4	83.2	86.8	88.1	102.0	
Graduate	113.9	117.9	110.3	98.8	102.7	128.8	
Sociology	637.5	623.3	632.7	634.3	653.2	666.0	
Lower	186.1	176.9	183.8	174.6	180.0	189.8	
Upper	397.4	398.4	395.4	404.0	419.5	423.8	
Graduate	54.0	48.0	53.5	55.7	53.7	52.4	
Urban and Regional Planning	187.3	184.9	155.6	142.7	159.7	158.9	
Lower	47.0	39.5	25.2	23.6	38.1	44.1	
Upper	52.7	49.3	47.3	43.8	44.4	44.3	
Graduate	87.6	96.1	83.1	75.3	77.2	70.5	
College of Social Work	469.0	510.5	577.2	591.6	590.4	588.9	
Lower	3.2	4.5	5.4	7.5	6.2	0.6	
Upper	180.6	180.0	195.9	195.6	199.7	193.9	
Graduate	285.2	326.0	375.9	388.5	384.5	394.4	
The Graduate School					3.1	9.8	
Graduate					3.1	9.8	
University Totals	27,712.5	27,954.2	28,311.3	27,878.8	27,526.4	27,571.1	
Lower	9,970.0	10,328.5	10,700.3	10,417.1	10,050.4	10,144.1	
Upper	12,249.2	12,142.6	12,111.4	12,150.2	12,263.0	12,226.5	
Graduate	5,493.3	5,483.1	5,499.5	5,311.5	5,213.0	5,200.5	

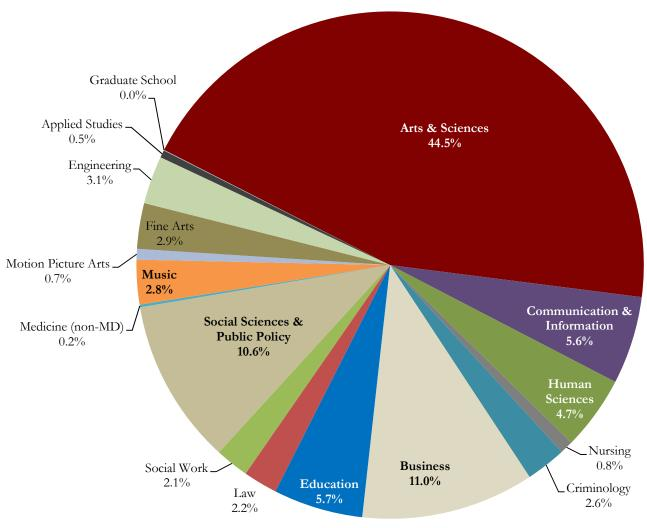
Annual (BOG-Defined) FTE by Level



Note: A BOG-Defined FTE is represented by 40 annual hours at the undergraduate class level; 32 annual hours at the graduate class level. Source: Final Student Instruction Files, State Fundable Student Credit Hours Report, All Campus
Online Resource: The student credit hour and FTE reports can be accessed online at ir.fsu.edu/sch/studentcredithours.html

Annual State Fundable FTE Enrollment by College

2014-15 Annual BOG-Defined State Fundable FTE



College	<u>2009-10</u>	<u>2010-11</u>	<u>2011-12</u>	<u>2012-13</u>	<u>2013-14</u>	<u>2014-15</u>
College of Applied Studies			69.2	118.5	147.3	131.1
College of Arts & Sciences	11,870.4	12,121.2	12,293.9	12,182.0	12,153.5	12,274.2
College of Business	3,075.4	3,242.6	3,486.4	3,445.4	3,127.2	3,038.9
College of Communication & Information	1,624.7	1,624.8	1,599.7	1,579.8	1,564.8	1,543.2
College of Criminology & Criminal Justice	633.2	706.2	665.8	634.7	640.7	706.0
College of Education	1,792.4	1,648.0	1,533.2	1,562.9	1,555.4	1,574.3
College of Engineering	646.8	654.0	706.4	722.2	773.2	842.7
College of Fine Arts	975.7	972.6	953.7	862.0	842.6	800.5
The Graduate School					3.1	9.8
College of Human Sciences	1,546.2	1,496.1	1,493.6	1,415.2	1,401.5	1,302.4
College of Law	709.9	709.9	670.4	652.1	639.3	602.3
College of Medicine (non-M.D.)	29.8	36.7	33.8	39.4	39.6	44.4
College of Motion Picture Arts	163.3	169.5	167.8	166.8	186.6	188.7
College of Music	842.4	840.8	839.7	803.0	783.5	784.2
College of Nursing	277.5	238.4	245.0	227.5	231.7	229.7
College of Social Sciences & Public Policy	3,055.8	2,982.8	2,975.4	2,875.9	2,846.1	2,909.8
College of Social Work	469.0	<u>510.5</u>	577.2	591.7	<u>590.4</u>	588.9
University Totals	27,712.4	27,954.2	28,311.2	27,878.8	27,526.4	27,571.1

Source: Final Students Instruction Files, State Fundable Student Credit Hours Report, All Campus

Headcount Summaries by Academic Department

College / Department Applied Studies Percent of University Headcount Public Safety & Security Recreation, Tourism & Events Professional Communication Nursing Anesthesia	L 34 0.3% 16 7 11	FALI <u>U</u> 253 1.3% 104 60 89	2013 <u>G</u> 12 0.1% 0 0 12	Total 299 0.7% 120 67 112	L 27 0.2% 7 7 7	FALI <u>U</u> 248 1.2% 99 57 92	2014 <u>G</u> 10 0.1% 0 0 10	Total 285 0.7% 106 64 115	L 12 0.1% 4 4 4 0	FALL <u>U</u> 216 1.1% 82 43 91 0	2015 <u>G</u> 59 0.8% 0 0 11 48	Total 287 0.7% 86 47 106 48
Arts & Sciences Percent of University Headcount Anthropology Biological Sciences	3,143 <i>25.5%</i> 23 1,163	5,804 29.1% 40 1,119	1,749 21.8% 0 114	10,696 25.8% 63 2,396	3,187 26.2% 25 1,296	5,997 <i>29.3%</i> 61 1,087	1,775 22.3% 0 112	10,959 26.2% 86 2,495	3,212 25.7% 23 1,163	5,806 29.1% 68 996	1,770 22.6% 0 105	10,788 26.0% 91 2,264
Biological Science Chemistry & Biochemistry Classics	212	304 44	140 46	656 99	186	331 40	151 44	668	238	322 31	162 43	722
Computer Science	177	481	166	824	202	576	171	949	255	601	144	1,000
Earth, Ocean & Atmos. Science English	123 404	289 1,042	172 186	584 1,632	106 326	299 1,048	164 170	569 1,544	127 315	260 941	146 171	533 1,427
Geophysical Fluid Dynamics History	0 102	0 319	13 116	13 537	0 74	0 287	10 95	10 456	0 72	0 262	12 83	12 417
History & Philosophy of Sci. Interdisciplinary Humanities	0 37	0 186	6 24	6 247	0 54	0 201	3 17	3 272	0 52	0 256	2 8	2 316
Mathematics Modern Languages	125 52	287 140	133 65	545 257	147 45	302 154	144 72	593 271	173 35	311 142	156 73	640 250
Molecular Biophysics Neuroscience (Biology or Psych.)	0	0	23 0	23 0	0	0	19 1	19 1	0	$0 \\ 0$	18 1	18 1
Philosophy Physics	28 39	96 111	40 142	164 292	22 45	84 102	41 155	147 302	19 65	88 106	48 156	155 327
Psychology Religion	625 8	1,211 65	163 57	1,999 130	613 8	1,253 68	164 58	2,030 134	630 7	1,267 48	161 66	2,058 121
Scientific Computing Sec. Science / Math Teaching	6	12 0	45 4	63 4	7 0	11 0	40 7	58 7	3	13 0	42 6	58 6
Statistics Women's Studies	10 In	58 icluded in	94	162	15 8	63 30	137	215 38	22 5	65 29	167 0	254 34
Business	2,099	3,141	515	5,755	2,182	3,337	480	5,999	2,336	3,453	536	6,325
Percent of University Headcount Accounting	17.0% 37	15.8% 577	6.4% 81	<i>13.9%</i> 695	<i>17.9%</i> 25	16.3% 568	6.0% 83	14.4% 676	18.7% 157	<i>17.3%</i> 539	6.9% 73	15.3% 769
Business Administration Rysiness Administration (BC)	9 Included	113 I in Busine	317	439	7	Disperso 55	ed Below 0	62	0	Disperse 59	d Below 0	59
Business Administration (PC) Business Administration (MBA)	Included	l in Busine	ess Admir	nistration	0	0	242	242	0	0	261	261
Business Administration (PhD) Entrepreneurship, Strategy, Info. Sys.	Included	l in Busine	ess Admir	nistration	0 3	0 1 2 9	46 24	46 156	0 101	0 160	43 31	43 292
Finance Hospitality Administration	57 242	697 573	29 0	783 815	26 203	790 505	36 0	852 708	352 178	924 416	32 0	1,308 594
Management	27	299	41	367	12	332	40	384	201	349	44	594
Management Information Systems Marketing	1 37	71 518	43 24	115 579	24	Moved i 599	6 E313 9	632	267	Moved to 694	52 ES13	1,013
Risk Mgmt/Insurance, Real Estate and Legal Studies	9	90	0	99	3	129	0	132	30	169	0	199
Business, NFA Communication & Information	1,677 723	219 1,003	7 53	1,896 2,479	1,879 751	230 1,020	0 695	2,109	1,050 694	143 1,019	0 599	1,193
Percent of University Headcount	123 5.9%	5.0%	9.4%	6.0%	6.2%	5.0%	8.7%	2,466 5.9%	5.6%	5.1%	599 7.7%	2,312 5.6%
Communication	68	483	180	731	52	489	170	711	267	503	143	913
Communication Disorders	108 428	151 12	156	415 440	127 481	156 10	165	448	94 241	160	136	390 247
Communication, NFA Information Studies	119	357	0 417	893	91	365	0 360	491 816	92	6 350	0 320	762
Criminology & Criminal Justice	512	1,217	186	1,915	451	1,227	217	1,895	494	1,160	252	1,906
Percent of University Headcount Criminology & Crim. Justice	<i>4.2%</i> 512	6.1% 1,217	2.3% 186	4.6% 1,915	<i>3.7%</i> 451	6.0% 1,227	2.7% 217	4.5% 1,895	4.0% 494	5.8% 1,160	<i>3.2%</i> 252	4.6% 1,906

KEY: L – Undergraduate Lower; U – Undergraduate Upper; G – Graduate; NFA – Not Formally Admitted

Headcount Summaries by Academic Department

	_	FALI	_			FALI			_	FALL	_	
College / Department	<u>L</u>	<u>U</u>	<u>G</u>	Total	<u>L</u>	<u>U</u>	<u>G</u>	Total	<u>L</u>	<u>U</u>	<u>G</u>	Total
Education	414	648	1,065	2,127	398	671	1,049	2,118	360	657	1,010	2,027
Percent of University Headcount Ed. Psych. & Learning Systems	3.4% ()	3.2% ()	<i>13.3%</i> 368	<i>5.1%</i> 368	3.3% ()	3.3% ()	<i>13.2%</i> 376	5.1% 376	2.9% ()	3.3% ()	<i>12.9%</i> 336	<i>4.9%</i> 336
Sport Management, Recreation	U	U	300	300	U	U	370	370	U	U	330	330
Mgmt. & Physical Education	130	191	155	476	150	223	137	510	162	227	138	527
Ed. Leadership & Policy Studies	0	0	265	265	0	0	257	257	0	0	256	256
School of Teacher Education	284	457	277	1,018	248	448	279	975	198	430	280	908
				ŕ								
Engineering	772	1,165	246	2,183	728	1,245	295	2,268	674	1,228	296	2,198
Percent of University Headcount	6.3%	5.8%	3.1%	<i>5.3%</i>	6.0%	6.1%	3.7%	5.4%	5.4%	6.2%	3.8%	5.3%
Mechanical Engineering	36 24	296 218	68 50	400 292	174 121	359 258	67 46	600 425	196 138	364 254	73 42	633 434
Civil & Environmental Eng. Chemical & Biomedical Eng.	24 19	199	25	243	107	258	36	401	163	263	36	462
Industrial & Manufacturing Eng.	14	63	31	108	44	75	71	190	49	203 96	63	208
Electrical & Computer Eng.	18	207	72	297	78	243	75	396	111	250	82	443
Engineering, NFA	661	182	0	843	204	52	0	256	17	1	0	18
Fine Arts	363	753	303	1,419	320	714	308	1,342	333	674	298	1,305
Percent of University Headcount	2.9%	3.8%	3.8%	<i>3.4%</i>	2.6%	3.5%	3.9%	3.2%	2.7%	3.4%	3.8%	3.1%
Art	137	367	29	533	103	347	31	481	98	319	31	448
Art History	0 21	0 82	82 52	82 155	0 17	0 74	75 56	75 147	0 17	0	74 53	74
Art History Dance	31	62	52 22	115	30	74 44	30	104	37	60 35	24	130 96
Interior Design	62	82 82	35	179	55	96	34	185	71	103	32	206
Theatre	112	160	83	355	115	153	82	350	110	157	84	351
Theatre	112	100	0.5	333	113	133	02	330	110	137	07	
The Graduate School	0	0	16	16	0	0	18	18	0	0	19	19
Percent of University Headcount	0.0%	0.0%	0.2%	0.0+%	0.0%	0.0%	0.2%	0.0+%	0.0%	0.0%	0.2%	0.0+%
Human Sciences	1,218	1,888	174	3,280	1,023	1,790	159	2,972	1,097	1,713	139	2,949
Percent of University Headcount	9.9%	9.5%	2.2%	7.9%	8.4%	8.8%	2.0%	7.1%	8.8%	8.6%	1.8%	7.1%
Retail Merch./Product Dev.	154	376	15	545	155	350	14	519	154	330	6	490
Nutrition, Food &												
Exercise Science	895	1,098	120	2,113	706	1,109	111	1,926	762	974	97	1,833
Family & Child Sciences	169	414	39	622	162	331	34	527	181	409	36	626
_												
Law	0	0	709	709	0	0	665	665	0	0	614	614
Percent of University Headcount	0.0%	0.0%	8.8%	1.7%	0.0%	0.0%	8.3%	1.6%	0.0%	0.0%	7.9%	1.5%
Medicine	0	0	527	527	0	0	527	527	0	0	532	532
Percent of University Headcount	0.0%	0.0%	6.6%	1.3%	0.0%	0.0%	6.6%	1.3%	0.0%	0.0%	6.8%	1.3%
Health Sciences Interdisc.	0	0	34	34	0	0	32	32	0	0	49	49
Medicine	0	0	493	493	0	0	495	495	0	0	483	483
Motion Picture Arts	46	104	61	211	46	106	63	215	38	74	63	175
Percent of University Headcount	0.4%	0.5%	0.8%	0.5%	0.4%	0.5%	0.8%	0.5%	0.3%	0.4%	0.8%	0.4%
·												
Music	280	467	394	1,141	267	443	372	1,082	263	443	345	1,051
Percent of University Headcount	2.3%	2.3%	<i>4.9%</i>	2.8%	2.2%	2.2%	4.7%	2.6%	2.1%	2.2%	4.4%	2.5%
Music Music, Liberal Studies	216 64	324 143	389 5	929 212	234 33	310 133	367 5	911 171	206 57	305 138	339 6	850 201
Music, Liberal Studies	04	143	3	212	33	133	J	1/1	37	130	Ü	201
Nursing	94	227	85	406	90	217	81	388	286	172	95	553
Percent of University Headcount	0.8%	1.1%	1.1%	1.0%	0.7%	1.1%	1.0%	0.9%	2.3%	0.9%	1.2%	1.3%
Nursing	94	227	85	406	90	217	81	388	286	172	95	553
Social Sciences & Public Policy	1,030	2,945	717	4,692	1,017	3,076	696	4,789	1,080	3,077	649	4,806
Percent of University Headcount	8.3%	14.8%	8.9%	11.3%	8.3%	15.1%	8.7%	11.5%	8.6%	15.4%	8.3%	11.6%
African American Studies	1	7	0	8	1	7	0	8	3	6	0	9
Asian Studies	7	20	16	43	0	24	15	39	1	19	11	31
Demography	0	0	5	5	0	0	11	11	0	0	6	6
Economics	158	402	82	642	175	468	72	715	193	465	65	723

KEY: L – Undergraduate Lower; U – Undergraduate Upper; G – Graduate; NFA – Not Formally Admitted

Headcount Summaries by Academic Department

		FALL	2013			FALL	2014		1	FALI	L 2015	
College / Department	<u>L</u>	<u>U</u>	<u>G</u>	Total	<u>L</u>	<u>U</u>	<u>G</u>	Total	<u>L</u>	<u>U</u>	<u>G</u>	Total
Social Sciences & Public Policy (co	ontinued)											
Geography	38	207	54	299	51	217	47	315	45	224	55	324
International Affairs	337	728	72	1,137	328	765	66	1,159	309	720	58	1,087
Latin American/Caribbean Study	2	11	0	13	0	8	0	8	1	10	0	11
Political Science	340	636	98	1,074	337	645	86	1,068	377	644	86	1,107
School of Public Admin./Policy	0	0	186	186	0	0	195	195	0	0	161	161
Public Health	0	0	32	32	0	0	36	36	0	0	55	55
Russian & E. European Studies	0	1	11	12	2	1	6	9	0	3	4	7
Social Science	106	618	0	724	83	599	0	682	109	649	0	758
Sociology	41	315	58	414	40	342	57	439	42	337	63	442
Urban & Regional Planning	0	0	103	103	0	0	105	105	0	0	85	85
Social Work	84	235	523	842	91	264	562	917	86	211	543	840
Percent of University Headcount	0.7%	1.2%	6.5%	2.0%	0.7%	1.3%	7.0%	2.2%	0.7%	1.1%	6.9%	2.0%
Undecided	1,525	89	0	1,614	1,605	83	0	1,688	1,536	55	0	1,591
Percent of University Headcount	12.4%	0.4%	0.0%	<i>3.9%</i>	13.2%	0.4%	0.0%	4.0%	12.3%	0.3%	0.0%	3.8%
Total Degree Seeking Percent of University Headcount	12,337 <i>100.0%</i>	19,939 <i>100.0%</i>	8,035 100.0%	40,311 <i>97.2%</i>	12,183 100.0%	20,438 100.0%	7,972 100.0%	40,593 <i>97.2%</i>	12,501 100.0%	19,958 100.0%	7,819 100.0%	40,278 <i>97.1%</i>
9200-Non-degree seeking Percent of University Headcount	<i>0</i> .0%	<i>O</i> 0.0%	<i>0</i> 0.0%	1,166 2.8%	0.0%	<i>O</i> .0%	<i>O</i> .0%	1,180 2.8%	0.0%	<i>0</i> .0%	<i>O</i> 0.0%	1,195 2.9%
University Totals	12,337	19,939	8,035	41,477	12,183	20,438	7,972	41,773	12,501	19,958	7,819	41,473

KEY: L – Undergraduate Lower; U – Undergraduate Upper; G – Graduate; NFA – Not Formally Admitted

Source: Fall Preliminary Student Instruction Files (SIFP)

Online Resource: The headcount reports can be accessed online at: ir.fsu.edu/student/headcount.htm

45,000 40,000 Graduate 7,972 8,035 8,486 8,155 8,529 7,819 8,511 8,174 8,557 35,000 8,370 30,000 25,000 Upper 19,939 20,438 17,883 18,384 19,704 20,274 19,958 19,168 19,053 18,180 20,000 15,000 10,000 Lower 13,175 13,124 12,147 11,837 12,337 12,183 11,669 11,404 11,464 12,501 5,000 Non-Degree 1,241 1,322 1,373 1,203 1,166 1,180 1,195

2010

2011

Headcount by Level - Fall Semesters

2013

2014

2015

2012

2006

2007

2008

2009

Headcount Summaries by College, Fall Semesters

Degree Sought	<u>Fall 2011</u>	Fall 2012	Fall 2013	<u>Fall 2014</u>	Fall 2015	% Change 2011 to 2015
University Totals	41,710	41,301	41,477	41,773	41,473	-0.6%
Bachelor's - Lower	12,147	11,669	12,337	12,183	12,501	2.9%
Bachelor's - Upper	19,704	20,274	19,939	20,438	19,958	1.3%
Master's	4,431	4,237	4,045	4,020	3,892	-12.2%
Specialist's	131	102	114	99	123	-6.1%
Doctoral	2,723	2,647	2,688	2,726	2,725	0.1%
Juris Doctoral	725	693	707	645	596	-17.8%
Medical Doctoral	476	476	481	482	483	1.5%
Unclassified	1,373	1,203	1,166	1,180	1,195	-13.0%
College of Applied Studies	41	129	299	285	287	600.0%
Bachelor's - Lower	1	3	34	27	12	1,100.0%
Bachelor's - Upper	40	126	253	248	216	440.0%
Master's			12	10	59	N/A
College of Arts & Sciences	10,712	10,593	10,696	10,959	10,788	0.7%
Bachelor's - Lower	3,371	2,999	3,143	3,187	3,212	-4.7%
Bachelor's - Upper	5,560	5,858	5,804	5,997	5,806	4.4%
Master's	507	500	485	509	481	-5.1%
Doctoral	1,274	1,236	1,264	1,266	1,289	1.2%
College of Business	5,843	5,822	5,755	5,999	6,325	8.2%
Bachelor's - Lower	1,879	1,931	2,099	2,182	2,336	24.3%
Bachelor's - Upper	3,336	3,308	3,141	3,337	3,453	3.5%
Master's	572	524	456	424	481	-15.9%
Doctoral	56	59	59	56	55	-1.8%
College of Communication & Information	2,614	2,531	2,479	2,466	2,312	-11.6%
Bachelor's – Lower	669	651	723	751	694	3.7%
Bachelor's – Upper	1,018	1,065	1,003	1,020	1,019	0.1%
Master's	815	711	654	607	524	-35.7%
Specialist's	13	10	12	7	4	-69.2%
Doctoral	99	94	87	81	71	-28.3%
College of Criminology & Criminal Justice	1,766	1,812	1,915	1,895	1,906	7.9%
Bachelor's - Lower	462	461	512	451	494	6.9%
Bachelor's - Upper	1,121	1,181	1,217	1,227	1,160	3.5%
Master's	115	106	118	142	173	50.4%
Doctoral	68	64	68	75	79	16.2%
College of Education	2,221	2,187	2,127	2,118	2,027	-8.7%
Bachelor's – Lower	398	430	414	398	360	-9.5%
Bachelor's – Upper	700	691	648	671	657	-6.1%
Master's	603	615	567	554	499	-17.2%
Specialist's	118	92	102	91	119	0.8%
Doctoral	402	359	396	404	392	-2.5%
College of Engineering	1,980	2,051	2,183	2,268	2,198	11.0%
Bachelor's - Lower	614	683	772	728	674	9.8%
Bachelor's - Upper	1,118	1,123	1,165	1,245	1,228	9.8%
Master's	130	115	110	134	136	4.6%
Doctoral	118	130	136	161	160	35.6%
College of Fine Arts	1,540	1,479	1,419	1,342	1,305	-15.3%
Bachelor's - Lower	424	382	363	320	333	-21.5%
Bachelor's - Upper	799	796	753	714	674	-15.6%
Master's	246	238	238	242	231	-6.1%
Specialist's	0	0	0	1	0	N/A
Doctoral	71	63	65	65	67	-5.6%

Headcount Summaries by College, Fall Semesters

<u>Degree Sought</u>	<u>Fall 2011</u>	<u>Fall 2012</u>	Fall 2013	<u>Fall 2014</u>	Fall 2015	% Change 2011 to 2015
College of Human Sciences	3,021	3,246	3,280	2,972	2,949	-2.4%
Bachelor's - Lower	1,044	1,199	1,218	1,023	1,097	5.1%
Bachelor's - Upper	1,819	1,869	1,888	1,790	1,713	-5.8%
Master's	96	112	110	100	85	-11.5%
Doctoral	62	66	64	59	54	-12.9%
The Graduate School	8	12	16	18	19	137.5%
Master's	8	2	2	1	2	-75.0%
Doctoral	0	10	14	17	17	N/A
College of Law	734	704	709	665	614	-16.3%
Master's	9	11	2	20	18	100.0%
Juris Doctoral	725	693	707	645	596	-17.8%
College of Medicine	519	521	527	527	532	2.5%
Master's	13	13	12	13	12	-7.7%
Doctoral	30	32	34	32	37	23.3%
Medical Doctoral	476	476	481	482	483	1.5%
College of Motion Picture Arts	174	220	211	215	175	0.6%
Bachelor's – Lower	40	61	46	46	38	-5.0%
Bachelor's – Upper	71	93	104	106	74	4.2%
Master's	63	66	61	63	63	0.0%
College of Music	1,160	1,149	1,141	1,082	1,051	-9.4%
Bachelor's - Lower	329	307	280	267	263	-20.1%
Bachelor's - Upper	417	443	467	443	443	6.2%
Master's	219	219	222	195	171	-21.9%
Doctoral	195	180	172	177	174	-10.8%
College of Nursing	670	451	406	388	553	-17.5%
Bachelor's - Lower	285	124	94	90	286	0.4%
Bachelor's - Upper	295	239	227	217	172	-41.7%
Master's	20	21	21	18	20	0.0%
Doctoral	70	67	64	63	75	7.1%
College of Social Sciences & Public Police		4,770	4,692	4,789	4,806	-1.6%
Bachelor's - Lower	971	872	1,030	1,017	1,080	11.2%
Bachelor's - Upper	3,120 544	3,173 460	2,945	3,076	3,077	-1.4% -23.0%
Master's Doctoral	251	265	477 240	454 242	419 230	-23.0% -8.4%
College of Social Work	815	894	842	917	840	3.1%
Bachelor's - Lower	64 253	88 260	84 235	91 264	86 211	34.4% -16.6%
Bachelor's - Upper Master's	471	524	498	534	518	10.0%
Doctoral	27	22	25	28	25	-7.4%
Special/Undecided	3,006	2,730	2,780	2,868	2,786	-7.3%
Special/Undecided Bachelor's - Lower	1,596	2,730 1,478	2,780 1,525	2,606 1,605	2,780 1,536	-3.8%
Bachelor's - Upper	37	49	1,323	83	1,330	48.6%
Unclassified	1,373	1,203	1,166	1,180	1,195	-13.0%
	-,0.0	-,	-,	-,	-,0	

Source: Fall Preliminary Student Instruction Files (SIFP)

Degrees Awarded by Program: 2014-15 (Summer, Fall, Spring)

CIP Code - Degree Program	Bachelor's	Master's	Doctoral	Specialist	<u>JD</u>	<u>MD</u>	<u>Total</u>
University Totals	8,421	2,153	444	49	259	114	11,440
College of Applied Studies	74	7	0	0	0	0	81
Percent of All University Degrees	0.9%	0.3%	0.0%	0.0%	0.0%	0.0%	0.7%
090900 - Professional Communication	22	7	0	0	0	0	29
310301 - Rec. & Leisure Services Admin.	19	0	0	0	0	0	19
430107 - Public Safety and Security	33	0	0	0	0	0	33
College of Arts & Sciences	2,204	349	191	0	0	0	2,744
Percent of All University Degrees	26.2%	16.2%	43.0%	0.0%	0.0%	0.0%	24.0%
030104 - Environmental Science	77	0	0	0	0	0	77
050108 - Middle Eastern Studies 050126 - Italian Studies	5 0	0 7	0	0	0	0	5 7
	103	57	9	0	0	0	169
110101 - Computer & Information Science	0	2	0	0	0	0	2
131205 - Science Teaching		0				0	
160399 - East Asian Languages & Cultures 160400 - Slavic	28 0	3	0	0	0	0	28 3
160400 - Siavic 160402 - Russian	3	0	0	0	0	0	3
160501 - German	3	2	0	0	0	0	5
160901 - German 160901 - French	8	3	1	0	0	0	12
160901 - French 160902 - Italian	o 5	0	0	0	0	0	5
	22	4	3	0	0	0	29
160905 - Spanish 161200 - Classics	17	13	1	0	0	0	31
		0	0	0	0	0	
161202 - Greek 161203 - Latin	1 2	2	0	0	0	0	1 4
	450	16	31	0	0	0	497
230101 - English	430	5	0	0	0	0	497 5
231302 - Creative Writing	71	0		0	0	0	81
240103 - Humanities	368	7	10 14	0	0	0	389
260101 - Biological Sciences	508 53	0	0	0	0	0	53
260202 - Biochemistry	0	0	5	0	0	0	5
260206 - Molecular Biophysics							7
261102 - Biostatistics	0 3	5 0	2	0	0	0	
261104 - Computational Biology 261501 - Neuroscience	0	0	4	0	0	0	3 4
270101 - Neuroscience 270101 - Mathematics	57	44	14	0	0	0	115
			7	0	0	0	73
270501 - Statistics	26 3	40 4	2	0	0	0	/3 9
303001 - Computational Science 380101 - Philosophy	29	5	6	0	0	0	40
380201 - Philosophy 380201 - Religion	29 29	0	5	0	0	0	34
e e				0	0		54 54
400401 - Meteorology	28 24	18	8 18	0	0	0	5 4 48
400501 - Chemistry 400599 - Chemical Science	22	6 0	0	0	0	0	22
		7	_		~	~	
400601 - Geological Sciences	20		2 2	0	0	0	29
400607 - Oceanography	0	13		0	0	0	15
400800 Physics	26	36 0	16 0	0			78
400899 - Physics, Interdisciplinary	8			0	0	0	8
409999 - Geophysical Fluid Dynamics	0	0	1	0	0	0	1
420101 - Psychology	541	35	18	0	0	0	594
430116 - Computer Criminology	7	2	0		0	0	9
450201 - Anthropology	15	0	0	0	0	0	15
521304 - Actuarial Science	43	0	0	0	0	0	43
540101 - History	107	12	12	0	0	0	131
540104 - History & Philosophy of Science	0	1	0	0	0	0	1
College of Business	1,456	257	13	0	0	0	1,726
Percent of All University Degrees	<i>17.3%</i>	11.9%	2.9%	0.0%	0.0%	0.0%	<i>15.1%</i>
520101 - Business Administration	66	132	13	0	0	0	211
520201 - Management	157	15	0	0	0	0	172
520301 - Accounting	217	46	0	0	0	0	263
520801 - Finance	375	37	0	0	0	0	412
520901 - Hospitality Administration	273	0	0	0	0	0	273
521201 - Management Information Systems	24	14	0	0	0	0	38
521401 - Marketing	281	13	0	0	0	0	294
521501 - Real Estate	29 34	0	0	0	0	0	29
521701 - Risk Management - Insurance		0	0	0			34

Degrees Awarded by Program: 2014-15 (Summer, Fall, Spring)

CIP Code - Degree Program	Bachelor's	Master's	<u>Doctoral</u>	Specialist -	JD	MD	Total
College of Communication and Information	533 <i>6.3%</i>	259 <i>12.0%</i>	18 <i>4.1%</i>	5 <i>10.2%</i>	0	0 0.0%	815
Percent of All University Degrees 090702 - Media/Communication Studies	0.3 % 2	12.0% 0	4.1%	10.2% ()	0.0% 0	0.0%	7.1% 2
090900 - Professional Communication	72	62	0	0	0	0	134
090199 - Communication	189	19	7	0	0	0	215
110103 - Information Technology	191	11	0	0	0	0	202
250101 - Library & Information Studies	0	116	8	5	0	0	129
510204 - Communication Sciences & Disorders	79	51	3	0	0	0	133
31020 Communication detences & Disorders	1,7	31	J		· ·		155
College of Criminology & Criminal Justice	536	67	6	0	0	0	609
Percent of All University Degrees	6.4%	3.1%	1.4%	0.0%	0.0%	0.0%	<i>5.3%</i>
430104 - Criminology	522	67	6	0	0	0	595
430116 - Computer Criminology	14	0	0	0	0	0	14
College of Education	311	323	58	44	0	0	736
Percent of All University Degrees	3.7%	15.0%	<i>13.1%</i>	89.8%	0.0%	0.0%	6.4%
130301 - Curriculum and Instruction	0	119	4	4	0.070	0.070	127
130401 - Educational Leadership/Administration	0	26	6	12	0	0	44
130406 - Higher Education	0	25	13	0	0	0	38
130501 - Instructional Systems	0	33	6	1	ő	0	40
130601 - Research & Evaluation Methods	0	0	1	0	0	0	1
130603 - Measurement & Statistics	0	4	4	0	0	0	8
130901 - Foundations of Education	0	12	2	1	0	0	15
131001 - Special Education	23	1	0	0	0	0	24
131009 - Visual Disabilities	15	0	0	0	0	0	15
131101 - Counseling & Human Systems	0	26	9	26	0	0	61
131202 - Elementary Education	78	0	0	0	0	0	78
131210 - Early Childhood Education	26	0	0	0	0	0	26
131305 - English Education	24	0	0	0	0	0	24
131316 - Science Education	0	0	1	0	0	0	1
131317 - Social Science Education	27	0	0	0	0	0	27
310301 - Recreation & Leisure Services Admin.	13	0	0	0	0	0	13
310504 - Sport Management	105	61	8	0	0	0	174
422806 - Educational Psychology	0	16	4	0	0	0	20
Callage of Engineering	337	48	19	0	0	0	404
College of Engineering Percent of All University Degrees	4.0%	2.2%	4.3%	0.0%	0.0%	0.0%	3.5%
140701 - Chemical Engineering	64	5	3	0.070	0.070	0.070	72
140801 - Civil Engineering	85	16	4	0	0	0	105
140901 - Computer Engineering	17	0	0	0	0	0	17
141001 - Electrical Engineering	50	8	7	0	0	0	65
141901 - Mechanical Engineering	102	15	5	0	0	0	122
143501 - Industrial Engineering	19	4	0	0	0	0	23
College of Fine Arts	300	95	5	0	0	0	400
Percent of All University Degrees	3.6%	4.4%	1.1%	0.0%	0.0%	0.0%	3.5%
131302 - Art Education	0	9	3	0	0	0	12
500301 - Dance	22	7	0	0	0	0	29
500399 - American Dance Studies	0	1	0	0	0	0	1
500408 - Interior Design	30	15	0	0	0	0	45
500409 - Graphic Design	2	0	0	0	0	0	2
500501 - Theatre	63	23	0	0	0	0	86
500702 - Studio Art	145	9	0	0	0	0	154
500703 - History & Criticism of Art	38	13	2	0	0	0	53
501002 - Arts Administration - Art	0	2	0	0	0	0	2
512301 - Art Therapy	0	16	0	0	0	0	16
401001 - The Graduate School: Materials Science	0	2	2	0	0	0	4
Percent of All University Degrees	0.0%	0.1%	0.5%	0.0%	0.0%	0.0%	0.0+%
	3.0 / 0	J.170	2.270	0.070	3.070	3.070	

Degrees Awarded by Program: 2014-15 (Summer, Fall, Spring)

CIP Code - Degree Program	Bachelor's	Master's	<u>Doctoral</u>	<u>Specialist</u>	JD	MD	Total
College of Human Sciences	790	54	14	0	0	0	858
Percent of All University Degrees	9.4%	2.5%	3.2%	0.0%	0.0%	0.0%	7.5%
190101 - Human Sciences	0	0	4	0	0	0	4
190701 - Family and Child Sciences	164	1	0	0	0	0	165
190901 - Clothing, Textiles & Merchandising	196 335	15 22	0	0	0	0	211 359
260908 - Exercise Physiology	333 15	0	2	0	0	0	15
510913 - Athletic Training		~	~		ŭ	0	
511505 - Marriage and the Family 513101 - Food & Nutrition	0 13	0	8	0	0	0	8 29
513101 - Food & Nutrition 513102 - Dietetics	67	16 0	0	0	0	0	67
					, and a		
College of Law	0	16	0	0	259	0	275
Percent of All University Degrees	0.0%	0.7%	0.0%	0.0%	<i>100.0%</i>	0.0%	2.4%
220101 - Law	$0 \\ 0$	0 14	0	$0 \\ 0$	259 0	0	259
220202 - American Law for Foreigners 220207 – Environmental Law and Policy	0	2	0	0	0	0	14 2
•				~			
College of Medicine	0	14	6	0	0	114	134
Percent of All University Degrees	0.0%	0.7%	1.4%	0.0%	0.0%	100.0%	1.2%
260102 - Biomedical Science	0	14	6	0	0	0	20
511201 - Medicine	0	0	0	0	0	114	114
College of Motion Picture Arts	44	26	0	0	0	0	70
Percent of All University Degrees	0.5%	1.2%	0.0%	0.0%	0.0%	0.0%	0.6%
500504 - Motion Picture Arts Writing	0	5	0	0	0	0	5
500602 - Motion Picture Arts	44	21	0	0	0	0	65
College of Music	140	104	50	0	0	0	294
Percent of All University Degrees	1.7%	4.8%	<i>11.3%</i>	0.0%	0.0%	0.0%	2.6%
131312 - Music Education	41	28	11	0	0	0	80
500901 - Music (Liberal Arts)	50	2	0	0	0	0	52
500903 - Music Performance	26	46	25	0	0	0	97
500904 - Music Theory & Composition	2	3	7	0	0	0	12
500905 - Musicology	0	2	7	0	0	0	9
500908 - Opera Production	0	2	0	0	0	0	2
501002 - Arts Administration - Music	0	12	0	0	0	0	12
512305 - Music Therapy	21	9	0	0	0	0	30
College of Nursing	114	7	20	0	0	0	141
Percent of All University Degrees	1.4%	0.3%	4.5%	0.0%	0.0%	0.0%	<i>1.2%</i>
513801 - Nursing	114	7	0	0	0	0	121
513818 - Nursing Practice	0	0	20	0	0	0	20
College of Social Sciences & Public Policy	1,439	275	39	0	0	0	1,753
Percent of All University Degrees	17.1%	12.8%	8.8%	0.0%	0.0%	0.0%	15.3%
040301 - Urban & Regional Planning	0	45	5	0	0	0	50
050103 - Asian Studies	9	9	0	0	0	0	18
050105 - Russian & East European Studies	0	4	0	0	0	0	4
050134 - Latin American & Carib. Studies	5	0	0	0	0	0	5
050201 - African-American Studies	5	0	0	0	0	0	5
440401 - Public Administration	0	62	11	0	0	0	73
450101 - Social Science	272	0	0	0	0	0	272
450501 - Demography	0	6	0	0	0	0	6
450601 - Economics	213	29	6	0	0	0	248
450701 - Geography	148	8	4	0	0	0	160
450702 - Geographic Information Science	0	13	0	0	0	0	13
450901 - International Affairs	316	42	0	0	0	0	358
451001 - Political Science	273	37	7	0	0	0	317
451101 - Sociology	198	6	6	0	0	0	210
512201 - Public Health	0	14	0	0	0	0	14
440701 - College of Social Work	143	250	3	0	0	0	396
Percent of All University Degrees	1.7%	11.6%	0.7%	0.0%	0.0%	0.0%	3.5%

Degrees Awarded by College by Year (Summer, Fall, Spring)

	2009-10	<u>2010-11</u>	<u>2011-12</u>	<u>2012-13</u>	<u>2013-14</u>	<u>2014-15</u>	6 Year <u>Change</u>
University Total	10,854	10,981	10,911	11,042	11,032	11,440	5.4%
Baccalaureate	7,926	7,886	7,860	7,938	8,105	8,421	6.2%
Master's	2,203	2,218	2,142	2,316	2,065	2,153	-2.3%
Specialist	42	59	59	52	50	49	16.7%
Doctorate	340	429	444	385	435	444	30.6%
	249	276	288	239	262	259	4.0%
Juris Doctorate Medical Doctorate							
Medical Doctorate	94	113	118	112	115	114	21.3%
College of Applied Studies Percent of All University Degrees				18 <i>0.2%</i>	69 <i>0.6%</i>	81 <i>0.7%</i>	N/A
Baccalaureate				18	65	74	N/A
Master's				0	4	7	N/A
	4.055	2 200	0.060	0.520	0.404	0.744	20.00/
College of Arts & Sciences	1,977	2,209	2,262	2,539	2,481	2,744	38.8%
Percent of All University Degrees	<i>18.2%</i>	20.1%	<i>20.7%</i>	23.0%	22.5%	24.0%	40.20/
Baccalaureate	1,572	1,731	1,789	2,048	2,063	2,204	40.2%
Master's	266	303	278	321	250	349	31.2%
Doctorate	139	175	195	170	168	191	37.4%
College of Business Percent of All University Degrees	1,887 <i>16.3%</i>	1,926 <i>17.4%</i>	1,845 <i>16.9%</i>	1,786 <i>16.2%</i>	1,810 <i>16.4%</i>	1,726 <i>15.1%</i>	-8.5%
Baccalaureate	1,574	1,668	1,553	1,485	1,535	1,456	-7.5%
Master's	295	239	281	293	256	257	-12.9%
	18						
Doctorate	18	19	11	8	19	13	-27.8%
College of Communication & Information Percent of All University Degrees	923 8.5%	855 7.8%	849 7.8%	848 7.7%	824 7.5%	815 7.1%	-11.7%
Baccalaureate	483	445	476	487	497	533	10.4%
Master's	415	385	347	347	300	259	-37.6%
Specialist	5	8	4	2	6	5	0.0%
Doctorate	20	17	22	12	21	18	-10.0%
	420	456	520	F42	F < 0	600	20.50/
College of Criminology & Criminal Justice	439	456	532	513	560	609	38.7%
Percent of All University Degrees	4.0%	4.2%	4.9%	4.6%	5.1%	5.3%	20.00/
Baccalaureate	386	386	480	435	514	536	38.9%
Master's	50	59	47	73	40	67	34.0%
Doctorate	3	11	5	5	6	6	100.0%
College of Education	984	938	796	707	706	736	-25.2%
Percent of All University Degrees	9.1%	8.5%	7.3%	6.4%	6.4%	6.4%	
Baccalaureate	550	430	333	279	278	311	-43.5%
Master's	359	390	343	331	333	323	-10.0%
Specialist	37	51	55	50	44	44	18.9%
Doctorate	38	67	65	47	51	58	52.6%
C.II. CF. :	244	245	255	205	256	40.4	20.00/
College of Engineering	311	315	377	327	376	404	29.9%
Percent of All University Degrees	2.9%	2.9%	3.5%	3.0%	3.4%	3.5%	22.20/
Baccalaureate	253	233	305	257	281	337	33.2%
Master's Doctorate	43 15	61 21	52 20	55 15	72 23	48 19	11.6% 26.7%
Doctorate	13	∠1	20	13	23	17	۷۰.//0
College of Fine Arts	417	454	401	421	399	400	-4.1%
Percent of All University Degrees	3.8%	4.1%	3.7%	3.8%	3.6%	3.5%	
Baccalaureate	317	344	297	305	301	300	-5.4%
Master's	94	97	98	110	85	95	1.1%
Doctorate	6	13	6	6	13	5	-16.7%

Degrees Awarded by College by Year (Summer, Fall, Spring)

							6 Year
	<u>2009-10</u>	<u>2010-11</u>	<u>2011-12</u>	<u>2012-13</u>	<u>2013-14</u>	<u>2014-15</u>	<u>Change</u>
The Graduate School		3	2	3	1	4	N/A
Percent of All University Degrees		0.0+%	0.0+%	0.0+%	0.0+%	0.0+%	
Master's		3	2	3	1	2	N/A
Doctorate						2	N/A
College of Human Sciences	869	847	833	808	777	858	-1.3%
Percent of All University Degrees	8.0%	7.7%	7.6%	7.3%	7.0%	7.5%	
Baccalaureate	800	791	772	747	705	790	-1.3%
Master's	52	34	50	47	57	54	3.8%
Doctorate	17	22	11	14	15	14	-17.6%
College of Law	253	278	291	249	274	275	8.7%
Percent of All University Degrees	2.3%	2.5%	2.7%	2.3%	2.5%	2.4%	
Master's	4	2	3	10	12	16	300.0%
Juris Doctorate	249	276	288	239	262	259	4.0%
College of Medicine	107	130	136	129	135	134	25.2%
Percent of All University Degrees	1.0%	1.2%	1.2%	1.2%	1.2%	1.2%	
Master's	10	13	13	13	13	14	40.0%
Doctorate	3	4	5	4	7	6	100.0%
Medical Doctorate	94	113	118	112	115	114	21.3%
College of Motion Picture Arts	54	50	57	66	55	70	29.6%
Percent of All University Degrees	0.5%	0.5%	0.5%	0.6%	0.5%	0.6%	
Baccalaureate	26	22	30	34	31	44	69.2%
Master's	28	28	27	32	24	26	-7.1%
College of Music	308	320	262	310	290	294	-4.5%
Percent of All University Degrees	2.8%	2.9%	2.4%	2.8%	2.6%	2.6%	
Baccalaureate	164	162	137	139	144	140	-14.6%
Master's	102	110	85	125	102	104	2.0%
Doctorate	42	48	40	46	44	50	19.0%
College of Nursing	258	175	129	138	121	141	-45.3%
Percent of All University Degrees	2.4%	1.6%	1.2%	<i>1.3%</i>	1.1%	1.2%	
Baccalaureate	220	133	108	119	85	114	-48.2%
Master's	38	42	5	4	10	7	-81.6%
Doctorate			16	15	26	20	N/A
College of Social Sciences & Public Policy	1,788	1,755	1,799	1,831	1,783	1,753	-2.0%
Percent of All University Degrees	16.5%	16.0%	16.5%	16.6%	16.2%	<i>15.3%</i>	
Baccalaureate	1,475	1,453	1,468	1,477	1,477	1,439	-2.4%
Master's	281	275	290	312	268	275	-2.2%
Doctorate	32	27	41	42	38	39	21.9%
College of Social Work	279	270	340	349	371	396	41.9%
Percent of All University Degrees	2.6%	2.5%	3.1%	3.2%	3.4%	3.5%	
Baccalaureate	106	88	112	108	129	143	34.9%
Master's	166	177	221	240	238	250	50.6%
Doctorate	7	5	7	1	4	3	-57.1%

Source: Final Student Instruction Files (SIF)
Online Resource: The degrees awarded reports can be accessed online at ir.fsu.edu/degreesawarded/degreesawarded.htm

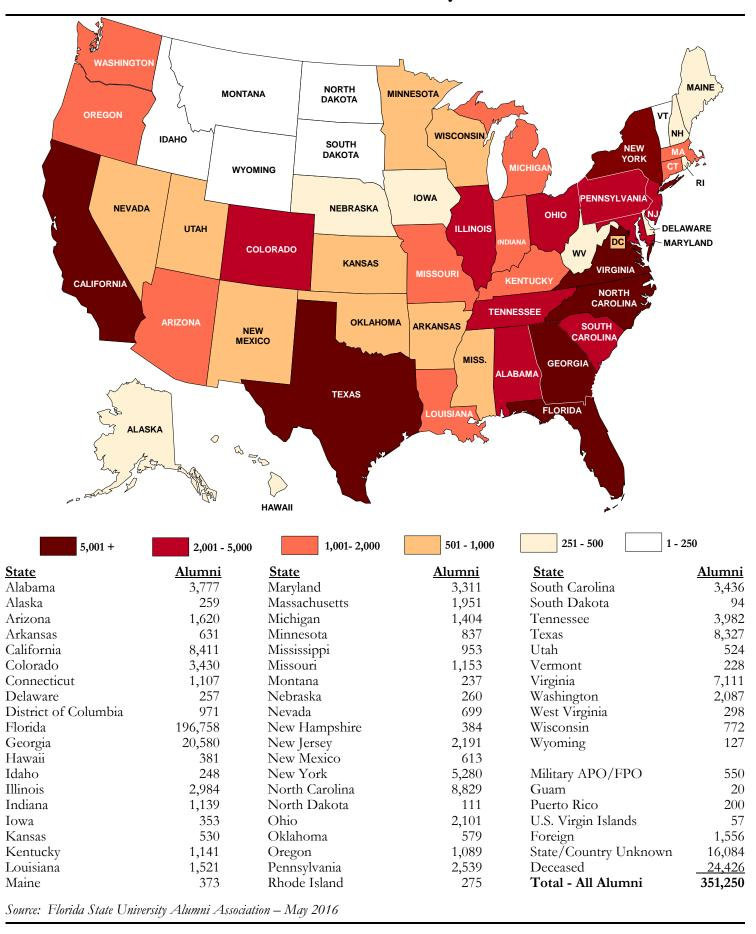
Enrollment History: Headcount by Level

Fall Terms Since 1905

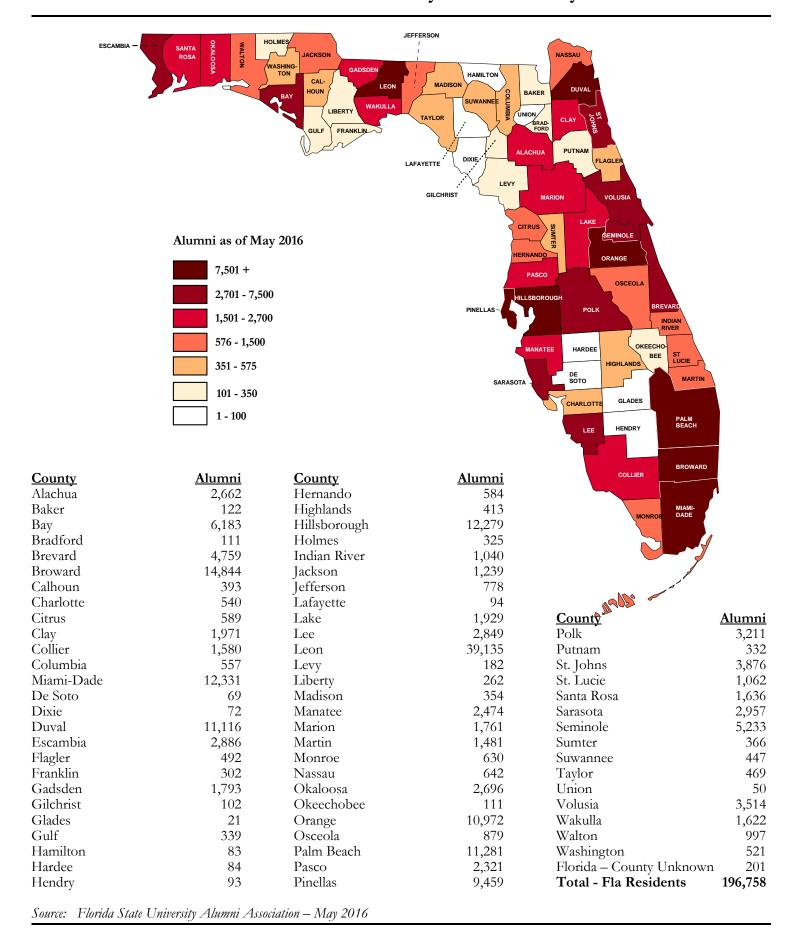
Year	<u>Undergraduate</u>	<u>Graduate</u>	<u>Other</u>	<u>Total</u>	Year	<u>Undergraduate</u>	Graduate	<u>Other</u>	<u>Total</u>
1905	60	0	144	204	1961	7,985	1,432	418	9,835
1906	54	Ö	166	220	1962	8,466	1,577	348	10,391
1907	53	6	181	240	1963	9,020	1,669	372	11,061
1908	64	5	188	257	1964	9,760	2,008	367	12,135
1909	64	0	209	273	1965	10,576	2,177	447	13,200
1910	86	2	192	280	1966	11,395	2,558	366	14,319
1911	131	1	183	315	1967	11,817	3,167	218	15,202
1912	146	5	227	378	1968	12,443	3,611	249	16,303
1913	114	12	264	390	1969	13,054	3,679	287	17,020
1914	110	7	268	385	1970	12,863	3,813	316	16,992
1915	143	6	402	551	1971	13,729	3,905	733	18,367
1916	159	3	457	619	1972	14,367	4,009	784	19,160
1917	236	1	322	559	1973	14,935	3,940	1,515	20,390
1918	321	1	276	598	1974	15,314	4,123	1,600	21,037
1919	367	2	293	662	1975	15,685	4,171	1,808	21,664
1920	357	1	307	665	1976	15,859	4,101	1,644	21,604
1921	419	1	225	645	1977	15,350	4,137	1,412	20,899
1922	694	7	76	777	1978	15,182	4,241	1,628	21,051
1923	873	0	91	964	1979	15,593	4,151	1,717	21,461
1924	1,108	0	100	1,208	1980	16,653	4,314	1,457	22,424
1925	1,296	3	98	1,397	1981	16,972	4,286	1,105	22,363
1926	1,272	5	84	1,361	1982	16,554	4,222	1,244	22,020
1927	1,418	3	13	1,434	1983	15,871	4,071	1,123	21,065
1928	1,563	12	19	1,594	1984	16,035	4,105	1,180	21,320
1929	1,603	10	29	1,642	1985	16,151	4,191	1,416	21,758
1930	1,709	10	68	1,787	1986	17,071	4,319	1,748	23,138
1931	1,697	10	66	1,773	1987	18,062	4,352	1,577	23,991
1932	1,740	18	34	1,792	1988	19,851	4,759	1,415	26,025
1933	1,510	13	37	1,560	1989	21,300	5,182	1,595	28,077
1934	1,574	16	37	1,627	1990	21,341	5,424	1,562	28,327
1935	1,670	13	58 50	1,741	1991	21,300	5,512	1,795	28,607
1936 1937	1,759 1,780	14 20	50 50	1,823 1,850	1992	21,116	5,758	1,638	28,512
1937	1,784	30			1993 1994	21,318	5,715 5,649	1,636	28,669
1936	1,764	30	56 56	1,870 2,044	1994	22,202 22,554	5,856	1,779 1,858	29,630 30,268
1939	1,936	27	56	2,044	1995	22,408	5,929	1,927	30,264
1940	1,956	32	46	2,029	1997	22,850	5,903	1,766	30,519
1941	1,841	21	69	1,931	1998	23,875	5,685	1,633	31,193
1943	1,999	16	64	2,079	1999	25,146	6,215	1,966	33,327
1944	2,177	20	68	2,265	2000	26,422	6,367	1,688	34,477
1945	2,501	16	65	2,582	2001	27,125	6,317	2,020	35,462
1946	2,528	19	36	2,583	2002	28,740	6,605	1,338	36,683
1947*	3,870	104	41	4,015	2003	29,297	6,851	1,180	37,328
1948	4,738	305	100	5,143	2004	30,015	7,456	1,415	38,886
1949	5,014	515	80	5,609	2005	30,418	7,926	1,308	39,652
1950	4,537	779	165	5,481	2006	31,058	8,174	1,242	40,474
1951	4,532	778	166	5,476	2007	31,508	8,529	1,028	41,065
1952	3,825	874	150	4,849	2008	29,644	8,370	1,122	39,136
1953	3,899	847	282	5,028	2009	30,457	8,557	1,241	40,255
1954	4,578	819	253	5,650	2010	31,005	8,511	1,322	40,838
1955	5,304	819	292	6,415	2011	31,851	8,486	1,373	41,710
1956	5,838	861	283	6,982	2012	31,943	8,155	1,203	41,301
1957	6,037	888	278	7,203	2013	32,276	8,035	1,166	41,477
1958	6,195	1,080	240	7,515	2014	32,621	7,972	1,180	41,773
1959	6,714	1,194	271	8,179	2015	32,459	7,819	1,195	41,473
1960	7,365	1,335	319	9,019	I				

^{*}FSU returned to a co-educational institution in 1947 after having been a women's college since 1905. Source: Office of Institutional Research Internal Files (taken from FSCW catalogues and FSU Fact Books)

Residence of Alumni by State



Residence of Alumni by Florida County



Panama City Campus Student Headcount Enrollment, Fall Semesters

The Panama City Campus of Florida State University began operations in 1967 when three universities started offering courses to area students. The University of West Florida was assigned to administer the campus in 1971, and that administrative responsibility was transferred to Florida State University in July, 1982. The Bay County Commission donated a 26 acre waterfront site for constructing new campus facilities to replace buildings loaned by the Bay County School Board and Gulf Coast Community College. Construction of the new campus facilities began in 1983, and the new buildings were ready for use during the 1987 spring semester. The Holley Academic Center opened in spring 2009 and includes 10 teaching laboratories.

Florida State University's newest college, the College of Applied Studies, makes its home at the Florida State University Panama City campus. The College of Applied Studies was established to enable Florida State University Panama City to respond to the educational needs of the citizens of Northwest Florida and beyond.

Students enrolled at the Panama City campus are served by over 40 full-time faculty, plus additional faculty who travel from the Tallahassee campus (http://pc.fsu.edu/Faculty-Staff/Resident-Faculty-Directory).

Student Headcount Enrollment

		FALL	2013			FALL	2014			FALI	2015	
College / Department	<u>L</u>	$\underline{\mathbf{U}}$	<u>G</u>	<u>Total</u>	<u>L</u>	$\underline{\mathbf{U}}$	<u>G</u>	Total	<u>L</u>	$\underline{\mathbf{U}}$	<u>G</u>	Total
Applied Studies	34	242	12	288	26	242	10	278	9	204	59	272
Percent of Panama City Headcount	29.8%	33.2%	<i>14.5%</i>	29.7%	26.0%	<i>37.3%</i>	<i>14.7%</i>	<i>32.5%</i>	18.4%	<i>26.7%</i>	<i>58.4%</i>	28.3%
Nurse Anesthesia	0	0	0	0	0	0	0	0	0	0	48	48
Professional Communication	11	89	12	112	13	90	10	113	4	88	11	103
Public Safety & Security	16	94	0	110	6	96	0	102	4	81	0	85
Recreation, Tourism & Events	7	59	0	66	7	56	0	63	1	35	0	36
Arts & Sciences	21	107	35	163	18	92	28	138	13	256	24	293
Percent of Panama City Headcount	18.4%	14.7%	42.2%	16.8%	18.0%	14.2%	41.2%	16.1%	26.5%	33.5%	23.8%	30.5%
Chemistry	0	0	0	0	0	0	0	0	0	1	0	1
Computer Science	7	32	1	40	6	40	0	46	5	199	0	204
English	0	2	0	2	0	0	0	0	0	0	0	0
History	0	1	0	1	0	1	0	1	0	1	0	1
Humanities	0	0	0	0	0	1	0	1	0	1	0	1
Mathematics	0	2	0	2	0	0	0	0	0	2	0	2
Psychology	14	70	34	118	12	50	28	90	8	52	24	84
Business	15	119	0	134	15	110	1	126	8	97	0	105
Percent of Panama City Headcount	<i>13.2%</i>	<i>16.3%</i>	0.0%	13.8%	15.0%	<i>16.9%</i>	1.5%	14.7%	16.3%	<i>12.7%</i>	0.0%	10.9%
Accounting	2	64	0	66	2	51	0	53	2	31	0	33
Business Administration	6	51	0	57	7	55	0	62	0	59	0	59
Finance	0	0	0	0	0	1	0	1	1	1	0	2
Hospitality Administration	0	1	0	1	0	1	0	1	0	0	0	0
Risk Mgmt/Ins., RE & Legal Std.	0	1	0	1	0	0	1	1	0	0	0	0
Entrepreneurship, Strategy & Info.	0	0	0	0	0	0	0	0	0	1	0	1
Business, NFA	7	2	0	9	6	2	0	8	5	5	0	10
Communication & Information	1	4	0	5	0	1	0	1	0	0	0	0
Percent of Panama City Headcount	0.9%	0.5%	0.0%	0.5%	0.0%	0.2%	0.0%	0.1%	0.0%	0.0%	0.0%	0.0%
Communication	1	3	0	4	0	1	0	1	0	0	0	0
Information Studies	0	1	0	1	0	0	0	0	0	0	0	0
Criminology & Criminal Justice	0	8	1	9	0	3	1	4	1	1	1	3
Percent of Panama City Headcount	0.0%	1.1%	1.2%	0.9%	0.0%	0.5%	1.5%	0.5%	2.0%	0.1%	1.0%	0.3%
Education	10	73	13	96	9	53	5	67	0	60	1	61
Percent of Panama City Headcount	8.8%	10.0%	15.7%	9.9%	9.0%	8.2%	7.4%	7.8%	0.0%	7.9%	1.0%	6.3%
Ed. Leadership & Policy Studies	0	0	1	1	0	0	0	0	0	0	0	0
Sport Mgmt, Rec. Mgmt & P.E.	1	1	1	3	0	0	0	0	0	0	0	0
School of Teacher Education	9	72	11	92	9	53	5	67	0	60	1	61
Engineering	21	97	4	122	23	86	5	114	10	89	2	101
Percent of Panama City Headcount	18.4%	13.3%	4.8%	12.6%	23.0%	13.3%	7.4%	13.3%	20.4%	11.6%	2.0%	10.5%
Civil & Environmental Eng.	6	39	1	46	7	36	0	43	0	20	0	20
Industrial & Manufacturing Eng.	0	0	0	0	0	0	0	0	0	1	0	1
Electrical & Computer Eng.	0	35	3	38	4	46	5	55	0	33	2	35
Engineering, NFÅ	15	23	0	38	12	4	0	16	10	35	0	45
Fine Arts	0	0	0	0	0	1	0	1	0	1	0	1
Percent of Panama City Headcount	0.0%	0.0%	0.0%	0.0%	0.0%	0.2%	0.0%	0.1%	0.0%	0.1%	0.0%	0.1%
Studio Art	0.070	0.070	0.070	0.070	0.070	1	0.070	1	0.070	1	0.070	1
0.0000 1111	9	0	J	9		1	9	1	· ·		0	1

Panama City Campus Student Headcount Enrollment, Fall Semesters

Student Headcount Enrollment (c	cont.)
---------------------------------	--------

		FALI	ـ 2013			FAL	L 2014			FALI	L 2015	
College / Department	<u>L</u>	<u>U</u>	<u>G</u>	Total	<u>L</u>	<u>U</u>	<u>G</u>	<u>Total</u>	<u>L</u>	<u>U</u>	<u>G</u>	<u>Total</u>
Human Sciences	0	2	0	2	0	0	0	0	0	0	0	0
Percent of Panama City Headcount	0.0%	0.3%	0.0%	0.2%	0.0%	0.0%	0.0%	0.0%	0.0%	0.0%	0.0%	0.0%
Family & Child Sciences	0	1	0	1	0	0	0	0	0	0	0	0
Clothing, Textiles & Merch.	0	1	0	1	0	0	0	0	0	0	0	0
Music	0	0	0	0	0	0	0	0	0	0	1	1
Percent of Panama City Headcount	0.0%	0.0%	0.0%	0.0%	0.0%	0.0%	0.0%	0.0%	0.0%	0.0%	1.0%	0.1%
Social Sciences & Public Policy	5	50	0	55	5	41	0	46	3	35	0	38
Percent of Panama City Headcount	4.4%	6.9%	0.0%	5.7%	5.0%	6.3%	0.0%	5.4%	6.1%	4.6%	0.0%	4.0%
Political Science	1	0	0	1	0	0	0	0	0	0	0	0
Social Science	4	49	0	53	5	39	0	44	2	34	0	36
Sociology	0	0	0	0	0	1	0	1	1	1	0	2
International Affairs	0	1	0	1	0	1	0	1	0	0	0	0
Social Work	4	26	18	48	3	20	18	41	1	21	13	35
Percent of Panama City Headcount	3.5%	3.6%	21.7%	4.9%	3.0%	3.1%	26.5%	4.8%	2.0%	2.7%	12.9%	3.6%
Undecided	3	1	0	4	1	0	0	1	4	0	0	4
Percent of Panama City Headcount	2.6%	0.1%	0.0%	0.4%	0.1%	0.0%	0.0%	0.1%	8.2%	0.0%	0.0%	0.4%
Total Degree Seeking	114	729	83	926	100	649	68	817	49	764	101	914
Percent of Panama City Headcount	100.0%	100.0%	100.0%	95.5%	100.0%	100.0%	100.0%	95.4%	100.0%	100.0%	100.0%	95.1%
9200-Non-degree seeking	0	0	0	44	0	0	0	39	0	0	0	47
Percent of Panama City Headcount	0.0%	0.0%	0.0%	4.5%	0.0%	0.0%	0.0%	4.5%	0.0%	0.0%	0.0%	4.9%
PANAMA CITY TOTALS	114	729	83	970*	100	649	68	856*	49	764	101	961*

KEY: L – Undergraduate Lower; U – Undergraduate Upper; G – Graduate; NFA – Not Formally Admitted

Source: Fall Preliminary Student Instruction Files (SIFP)

Origin of Students, Fall 2015

Baker 1 Monroe 2 Arizona 3 China 1 Bay 501 Okaloosa 42 California 1 Cuba 1 Brevard 17 Orange 10 Connecticut 2 Czech Republic 1 Broward 10 Palm Beach 14 District of Columbia 1 Egypt 1 Calhoun 11 Pasco 3 Florida 884 Estonia 1 Charlotte 2 Pine 14 Georgia 7 Haiti 1 Chite 1 Putam	By Co	ounty	By State	By Nation
Leon 57 Virginia 1 Liberty 1 Washington 2 Manatee 4 Non-USA 10	Alachua 7 Baker 1 Bay 501 Brevard 17 Broward 10 Calhoun 11 Charlotte 2 Citrus 2 Collier 1 Miami-Dade 12 Duval 5 Escambia 9 Flagler 4 Franklin 2 Gadsden 2 Gilchrist 1 Gulf 15 Hernando 2 Highlands 1 Holmes 17 Jackson 17 Jefferson 1 Lake 1 Lee 3 Leon 57 Liberty 1	Martin 1 Monroe 2 Okaloosa 42 Orange 10 Palm Beach 14 Pasco 3 Pine 14 Polk 5 Putnam 1 Santa Rosa 3 Sarasota 2 Seminole 5 St. Johns 2 Taylor 3 Volusia 2 Wakulla 1 Walton 29 Washington 21 Non-Florida 67 Non-USA 10	Alabama 17 Arizona 3 California 1 Connecticut 2 District of Columbia 1 Florida 884 Georgia 7 Hawaii 1 Illinois 1 Indiana 1 Kansas 2 Kentucky 1 Louisiana 1 Maryland 1 Michigan 2 Mississippi 3 Nebraska 1 North Carolina 1 New York 4 Ohio 1 Oklahoma 1 Pennsylvania 2 South Carolina 3 Tennessee 3 Texas 4 Virginia 1 Washington 2	Canada 2 China 1 Cuba 1 Czech Republic 1 Egypt 1 Estonia 1 Haiti 1 India 1 Indonesia 1 Kazakhstan 1 Korea, South 1 Mexico 1 Moldova 1 New Zealand 1 Philippines 1 Puerto Rico 1 Russia 3 Serbia 1 Sweden 1 Switzerland 2 Turkey 1 Ukraine 4 United States 930

^{*}Includes Non-degree seeking

Panama City Campus Student Headcount Enrollment, Fall Semesters

By College	2	<u>011</u>	2	<u>012</u>	2	013	2	014	2	015
Applied Studies	36	3.5%	104	10.7%	288	29.7%	278	32.5%	272	28.3%
Arts & Sciences	124	11.9%	141	14.4%	163	16.8%	138	16.1%	293	30.5%
Business	183	17.5%	157	16.1%	134	13.8%	126	14.7%	105	10.9%
Communication & Info.	124	11.9%	128	13.1%	5	0.5%	1	0.1%	0	0.0%
Crim. & Criminal Justice	87	8.3%	11	1.1%	9	0.9%	4	0.5%	3	0.3%
Education	139	13.3%	128	13.1%	96	9.9%	67	7.8%	61	6.3%
Engineering	113	10.8%	118	12.1%	122	12.6%	114	13.3%	101	10.5%
Fine Arts	0	0.0%	0	0.0%	0	0.0%	1	0.1%	1	0.1%
Human Sciences	0	0.0%	0	0.0%	2	0.2%	0	0.0%	0	0.0%
Music	0	0.0%	0	0.0%	0	0.0%	0	0.0%	1	0.1%
Nursing	4	0.4%	2	0.2%	0	0.0%	0	0.0%	0	0.0%
Social Sci. and Public Policy	79	7.6%	60	6.1%	55	5.7%	46	5.4%	38	4.0%
Social Work	80	7.7%	70	7.2%	48	5.0%	41	4.8%	35	3.5%
Special/Undecided	74	7.1%	<u>57</u>	5.8%	48	4.9%	40	<u>4.7%</u>	<u>51</u>	5.3%
Total	1,043	100.0%	976	100.0%	970	100.0%	856	100.0%	961	100.0%
By Gender	2	011	2	012	2	013	2	014	2	<u>015</u>
Female	630	60.4%	589	60.3%	581	59.9%	479	56.0%	485	50.5%
Male	413	39.6%	<u>387</u>	39.7%	389	40.1%	<u>377</u>	44.0%	<u>476</u>	49.5%
Total	1,043	100.0%	976	100.0%	970	100.0%	856	100.0%	961	100.0%
Ry Level	2	011	2	012	2	013	2	014	2	015
By Level	·	<u>011</u>	_	<u>012</u>	_	8 2%		014		015 2 3%
Freshman	5	0.5%	0	0.0%	80	8.2%	54	6.3%	22	2.3%
Freshman Sophomore	5 2	0.5% 0.2%	0 3	0.0% 0.3%	80 34	8.2% 3.5%	54 46	6.3% 5.4%	22 27	2.3% 2.8%
Freshman Sophomore Junior	5 2 297	0.5% 0.2% 28.5%	0 3 308	0.0% 0.3% 31.6%	80 34 275	8.2% 3.5% 28.4%	54 46 209	6.3% 5.4% 24.4%	22 27 223	2.3% 2.8% 23.2%
Freshman Sophomore Junior Senior	5 2 297 528	0.5% 0.2% 28.5% 50.6%	0 3 308 486	0.0% 0.3% 31.6% 49.8%	80 34 275 454	8.2% 3.5% 28.4% 46.8%	54 46 209 440	6.3% 5.4% 24.4% 51.4%	22 27 223 541	2.3% 2.8% 23.2% 56.3%
Freshman Sophomore Junior Senior Graduate	5 2 297 528 137	0.5% 0.2% 28.5% 50.6% 13.1%	0 3 308 486 122	0.0% 0.3% 31.6% 49.8% 12.5%	80 34 275 454 83	8.2% 3.5% 28.4% 46.8% 8.6%	54 46 209 440 68	6.3% 5.4% 24.4% 51.4% 7.9%	22 27 223 541 101	2.3% 2.8% 23.2% 56.3% 10.5%
Freshman Sophomore Junior Senior	5 2 297 528	0.5% 0.2% 28.5% 50.6%	0 3 308 486	0.0% 0.3% 31.6% 49.8%	80 34 275 454	8.2% 3.5% 28.4% 46.8%	54 46 209 440	6.3% 5.4% 24.4% 51.4%	22 27 223 541	2.3% 2.8% 23.2% 56.3%
Freshman Sophomore Junior Senior Graduate Unclassified Total	5 2 297 528 137 <u>74</u> 1,043	0.5% 0.2% 28.5% 50.6% 13.1% 7.1% 100.0%	0 3 308 486 122 <u>57</u> 976	0.0% 0.3% 31.6% 49.8% 12.5% 5.8% 100.0%	80 34 275 454 83 44 970	8.2% 3.5% 28.4% 46.8% 8.6% 4.5% 100.0%	54 46 209 440 68 39 856	6.3% 5.4% 24.4% 51.4% 7.9% 4.6% 100.0%	22 27 223 541 101 <u>47</u> 961	2.3% 2.8% 23.2% 56.3% 10.5% 4.9% 100.0%
Freshman Sophomore Junior Senior Graduate Unclassified Total By Ethnicity	5 2 297 528 137 <u>74</u> 1,043	0.5% 0.2% 28.5% 50.6% 13.1% 7.1% 100.0%	0 3 308 486 122 <u>57</u> 976	0.0% 0.3% 31.6% 49.8% 12.5% 5.8% 100.0%	80 34 275 454 83 44 970	8.2% 3.5% 28.4% 46.8% 8.6% 4.5% 100.0%	54 46 209 440 68 39 856	6.3% 5.4% 24.4% 51.4% 7.9% 4.6% 100.0%	22 27 223 541 101 <u>47</u> 961	2.3% 2.8% 23.2% 56.3% 10.5% 4.9% 100.0%
Freshman Sophomore Junior Senior Graduate Unclassified Total By Ethnicity Non-Resident Alien	5 2 297 528 137 <u>74</u> 1,043	0.5% 0.2% 28.5% 50.6% 13.1% 7.1% 100.0% 0.0%	0 3 308 486 122 <u>57</u> 976	0.0% 0.3% 31.6% 49.8% 12.5% 5.8% 100.0%	80 34 275 454 83 44 970	8.2% 3.5% 28.4% 46.8% 8.6% 4.5% 100.0%	54 46 209 440 68 39 856	6.3% 5.4% 24.4% 51.4% 7.9% 4.6% 100.0% 014 0.2%	22 27 223 541 101 <u>47</u> 961	2.3% 2.8% 23.2% 56.3% 10.5% 4.9% 100.0%
Freshman Sophomore Junior Senior Graduate Unclassified Total By Ethnicity Non-Resident Alien Hispanic	2 297 528 137 74 1,043	0.5% 0.2% 28.5% 50.6% 13.1% 7.1% 100.0% 0.0% 4.4%	0 3 308 486 122 <u>57</u> 976	0.0% 0.3% 31.6% 49.8% 12.5% 5.8% 100.0% 0.12 0.0% 4.2%	80 34 275 454 83 44 970	8.2% 3.5% 28.4% 46.8% 8.6% 4.5% 100.0% 0.2% 6.6%	54 46 209 440 68 39 856	6.3% 5.4% 24.4% 51.4% 7.9% 4.6% 100.0% 014 0.2% 6.6%	22 27 223 541 101 <u>47</u> 961 2 3 85	2.3% 2.8% 23.2% 56.3% 10.5% 4.9% 100.0% 015 0.3% 8.8%
Freshman Sophomore Junior Senior Graduate Unclassified Total By Ethnicity Non-Resident Alien Hispanic American Indian	2 297 528 137 74 1,043	0.5% 0.2% 28.5% 50.6% 13.1% 7.1% 100.0% 0.0% 4.4% 1.1%	0 3 308 486 122 <u>57</u> 976 2 0 41 12	0.0% 0.3% 31.6% 49.8% 12.5% 5.8% 100.0% 0.0% 4.2% 1.2%	80 34 275 454 83 44 970 2 64 10	8.2% 3.5% 28.4% 46.8% 8.6% 4.5% 100.0% 0.2% 6.6% 1.0%	54 46 209 440 68 39 856 2 67 4	6.3% 5.4% 24.4% 51.4% 7.9% 4.6% 100.0% 0.2% 6.6% 1.0%	22 27 223 541 101 <u>47</u> 961 2 3 85 4	2.3% 2.8% 23.2% 56.3% 10.5% 4.9% 100.0% 015 0.3% 8.8% 0.4%
Freshman Sophomore Junior Senior Graduate Unclassified Total By Ethnicity Non-Resident Alien Hispanic American Indian Asian	2 297 528 137 74 1,043 2 0 46 11 18	0.5% 0.2% 28.5% 50.6% 13.1% 7.1% 100.0% 0.0% 4.4% 1.1% 1.7%	0 3 308 486 122 <u>57</u> 976 2 0 41 12 18	0.0% 0.3% 31.6% 49.8% 12.5% 5.8% 100.0% 0.0% 4.2% 1.2% 1.8%	80 34 275 454 83 44 970 2 64 10 13	8.2% 3.5% 28.4% 46.8% 8.6% 4.5% 100.0% 0.2% 6.6% 1.0% 1.4%	54 46 209 440 68 39 856 2 67 4 10	6.3% 5.4% 24.4% 51.4% 7.9% 4.6% 100.0% 014 0.2% 6.6% 1.0% 1.4%	22 27 223 541 101 <u>47</u> 961 2 3 85 4 24	2.3% 2.8% 23.2% 56.3% 10.5% 4.9% 100.0% 015 0.3% 8.8% 0.4% 2.5%
Freshman Sophomore Junior Senior Graduate Unclassified Total By Ethnicity Non-Resident Alien Hispanic American Indian Asian Black	2 297 528 137 <u>74</u> 1,043 2 0 46 11 18 62	0.5% 0.2% 28.5% 50.6% 13.1% 7.1% 100.0% 0.0% 4.4% 1.1% 1.7% 5.9%	0 3 308 486 122 <u>57</u> 976 2 0 41 12 18 67	0.0% 0.3% 31.6% 49.8% 12.5% 5.8% 100.0% 0.0% 4.2% 1.2% 1.8% 6.9%	80 34 275 454 83 44 970 2 64 10 13 84	8.2% 3.5% 28.4% 46.8% 8.6% 4.5% 100.0% 0.2% 6.6% 1.0% 1.4% 8.7%	54 46 209 440 68 39 856 2 67 4 10 72	6.3% 5.4% 24.4% 51.4% 7.9% 4.6% 100.0% 014 0.2% 6.6% 1.0% 1.4% 8.7%	22 27 223 541 101 <u>47</u> 961 2 3 85 4 24 75	2.3% 2.8% 23.2% 56.3% 10.5% 4.9% 100.0% 015 0.3% 8.8% 0.4% 2.5% 7.8%
Freshman Sophomore Junior Senior Graduate Unclassified Total By Ethnicity Non-Resident Alien Hispanic American Indian Asian Black Native Hawaiian	2 297 528 137 74 1,043 2 0 46 11 18 62 0	0.5% 0.2% 28.5% 50.6% 13.1% 7.1% 100.0% 0.0% 4.4% 1.1% 1.7% 5.9% 0.0%	0 3 308 486 122 <u>57</u> 976 2 0 41 12 18 67 2	0.0% 0.3% 31.6% 49.8% 12.5% 5.8% 100.0% 0.0% 4.2% 1.2% 1.8% 6.9% 0.2%	80 34 275 454 83 44 970 2 64 10 13 84 4	8.2% 3.5% 28.4% 46.8% 8.6% 4.5% 100.0% 0.2% 6.6% 1.0% 1.4% 8.7% 0.4%	54 46 209 440 68 39 856 2 67 4 10 72 0	6.3% 5.4% 24.4% 51.4% 7.9% 4.6% 100.0% 014 0.2% 6.6% 1.0% 1.4% 8.7% 0.4%	22 27 223 541 101 47 961 2 3 85 4 24 75 3	2.3% 2.8% 23.2% 56.3% 10.5% 4.9% 100.0% 015 0.3% 8.8% 0.4% 2.5% 7.8% 0.3%
Freshman Sophomore Junior Senior Graduate Unclassified Total By Ethnicity Non-Resident Alien Hispanic American Indian Asian Black Native Hawaiian White	2 297 528 137 74 1,043 2 0 46 11 18 62 0 866	0.5% 0.2% 28.5% 50.6% 13.1% 7.1% 100.0% 011 0.0% 4.4% 1.1% 1.7% 5.9% 0.0% 83.0%	0 3 308 486 122 <u>57</u> 976 2 0 41 12 18 67 2 804	0.0% 0.3% 31.6% 49.8% 12.5% 5.8% 100.0% 0.0% 4.2% 1.2% 1.8% 6.9% 0.2% 82.4%	80 34 275 454 83 44 970 2 64 10 13 84 4 754	8.2% 3.5% 28.4% 46.8% 8.6% 4.5% 100.0% 0.2% 6.6% 1.0% 1.4% 8.7% 0.4% 77.7%	54 46 209 440 68 39 856 2 67 4 10 72 0 662	6.3% 5.4% 24.4% 51.4% 7.9% 4.6% 100.0% 014 0.2% 6.6% 1.0% 1.4% 8.7% 0.4% 77.7%	22 27 223 541 101 47 961 2 3 85 4 24 75 3 722	2.3% 2.8% 23.2% 56.3% 10.5% 4.9% 100.0% 015 0.3% 8.8% 0.4% 2.5% 7.8% 0.3% 75.1%
Freshman Sophomore Junior Senior Graduate Unclassified Total By Ethnicity Non-Resident Alien Hispanic American Indian Asian Black Native Hawaiian White Two or More Races	2 297 528 137 74 1,043 2 0 46 11 18 62 0 866 28	0.5% 0.2% 28.5% 50.6% 13.1% 7.1% 100.0% 011 0.0% 4.4% 1.1% 1.7% 5.9% 0.0% 83.0% 2.7%	0 3 308 486 122 <u>57</u> 976 2 0 41 12 18 67 2 804 22	0.0% 0.3% 31.6% 49.8% 12.5% 5.8% 100.0% 0.0% 4.2% 1.2% 1.2% 6.9% 0.2% 82.4% 2.3%	80 34 275 454 83 <u>44</u> 970 2 64 10 13 84 4 754 28	8.2% 3.5% 28.4% 46.8% 8.6% 4.5% 100.0% 1013 0.2% 6.6% 1.0% 1.4% 8.7% 0.4% 77.7% 2.9%	54 46 209 440 68 39 856 2 67 4 10 72 0 662 28	6.3% 5.4% 24.4% 51.4% 7.9% 4.6% 100.0% 014 0.2% 6.6% 1.0% 1.4% 8.7% 0.4% 77.7% 2.9%	22 27 223 541 101 <u>47</u> 961 2 3 85 4 24 75 3 722 30	2.3% 2.8% 23.2% 56.3% 10.5% 4.9% 100.0% 015 0.3% 8.8% 0.4% 2.5% 7.8% 0.3% 75.1% 3.1%
Freshman Sophomore Junior Senior Graduate Unclassified Total By Ethnicity Non-Resident Alien Hispanic American Indian Asian Black Native Hawaiian White	2 297 528 137 74 1,043 2 0 46 11 18 62 0 866	0.5% 0.2% 28.5% 50.6% 13.1% 7.1% 100.0% 011 0.0% 4.4% 1.1% 1.7% 5.9% 0.0% 83.0%	0 3 308 486 122 <u>57</u> 976 2 0 41 12 18 67 2 804	0.0% 0.3% 31.6% 49.8% 12.5% 5.8% 100.0% 0.0% 4.2% 1.2% 1.8% 6.9% 0.2% 82.4%	80 34 275 454 83 44 970 2 64 10 13 84 4 754	8.2% 3.5% 28.4% 46.8% 8.6% 4.5% 100.0% 0.2% 6.6% 1.0% 1.4% 8.7% 0.4% 77.7%	54 46 209 440 68 39 856 2 67 4 10 72 0 662	6.3% 5.4% 24.4% 51.4% 7.9% 4.6% 100.0% 014 0.2% 6.6% 1.0% 1.4% 8.7% 0.4% 77.7%	22 27 223 541 101 47 961 2 3 85 4 24 75 3 722	2.3% 2.8% 23.2% 56.3% 10.5% 4.9% 100.0% 015 0.3% 8.8% 0.4% 2.5% 7.8% 0.3% 75.1%

Enrollment by Age - Fall 2015

	H	eadcount Enro	llment		Percentage					
	<u>Undergraduate</u>	Graduate	Other	<u>Total</u>	<u>Undergraduate</u>	Graduate	Other	Total		
20 and below	89	0	3	92	10.9%	0.0%	6.4%	9.6%		
21-22	162	5	1	168	19.9%	5.0%	2.1%	17.3%		
23-25	175	24	15	214	21.5%	23.8%	31.9%	22.3%		
26-30	146	30	2	178	18.0%	29.7%	4.3%	18.5%		
31-40	150	29	10	189	18.5%	28.7%	21.3%	19.7%		
41 and above	91	<u>13</u>	<u>16</u>	<u>120</u>	11.2%	12.9%	34.0%	12.5%		
Total	813	101	47	961	100.0%	100.0%	100.0%	100.0%		

Note: All Panama City Campus data on these pages are extracted from the total campus figures used throughout this Fact Book. Online resource: The FSU-Panama City campus website can be accessed online at: http://www.pc.fsu.edu/

Distance Learning Course Enrollment and Student Credit Hours

Class Section Enrollment by CIP Classification*

	Acad	lemic Year 2	2013-14		Academic Year 2014-15					
CIP Classification	<u>Undergraduate</u>	Graduate	<u>Total</u>	Percent	<u>Undergraduate</u>	Graduate	<u>Total</u>	Percent		
04 - Architecture and Related Services	204	0	204	0.5%	353	0	353	0.8%		
09 - Mass Communication	2,737	195	2,932	7.4%	2,850	231	3,081	7.1%		
10 - Communications Technologies	0	0	0	0.0%	90	0	90	0.2%		
11 - Computer & Information Studies	2,416	0	2,416	6.1%	2,616	0	2,616	6.1%		
13 - Education	732	1,560	2,292	5.8%	972	1,483	2,455	5.7%		
14 - Engineering	0	84	84	0.2%	0	119	119	0.3%		
16 - Foreign Languages	618	0	618	1.6%	800	0	800	1.9%		
19 - Home Economics/Human Sciences	2,052	0	2,052	5.2%	1,777	0	1,777	4.1%		
23 - Letters	0	21	21	0.1%	0	23	23	0.1%		
24 - Liberal/General Studies	1,057	0	1,057	2.7%	290	0	290	0.7%		
25 - Library & Information Studies	48	1,849	1,897	4.8%	35	1,602	1,637	3.8%		
27 - Mathematics	735	48	783	2.0%	706	0	706	1.6%		
30 - Multi/Interdisciplinary Science	16	0	16	0.0 + %	1	0	1	0.0+%		
31 - Parks, Recreation, Leisure & Fitness	730	81	811	2.1%	956	59	1,015	2.3%		
38 – Philosophy and Religious Studies	367	0	367	0.9%	472	0	472	1.1%		
40 - Physical Sciences	1,161	11	1,172	3.0%	963	17	980	2.3%		
42 - Psychology	0	36	36	0.1%	0	43	43	0.1%		
43 - Protective Services	2,823	328	3,151	8.0%	2,820	508	3,328	7.7%		
44 - Public Affairs	1,306	1,383	2,689	6.8%	1,607	1,462	3,069	7.1%		
45 - Social Sciences	4,436	45	4,481	11.3%	6,178	11	6,189	14.3%		
50 - Visual & Performing Arts	1,240	0	1,240	3.1%	981	0	981	2.3%		
51 - Health Professions & Related Sci.	65	1,065	1,130	2.9%	166	1,149	1,315	3.0%		
52 - Business and Management	8,255	1,508	9,763	24.7%	9,990	1,189	11,179	25.9%		
54 - History	<u>293</u>	24	317	0.8%	683	14	697	1.6%		
Total	31,291	8,238	39,529	100.0%	35,306	7,910	43,216	100.0%		

Note: Due to duplicated counts, class section enrollment will differ from headcount enrollment

Student Credit Hour Production in Course Sections*

		Undergradua	ate Level			Graduate Leve	el .	
Academic Year	<u>Fundable</u>	Non-Fund.	<u>Total</u>	Percent	<u>Fundable</u>	Non-Fund.	Total	Percent
Summer 2011	7,872	999	8,871	19.3%	5,457	1,704	7,161	33.2%
Fall 2011	17,510	1,409	18,919	41.2%	6,966	1,515	8,481	39.3%
Spring 2012	<u> 16,977</u>	<u>1,110</u>	<u>18,087</u>	39.4%	4,722	<u>1,200</u>	5,922	27.5%
Total 2011-12	42,359	3,518	45,877	100.0%	17,145	4,419	21,564	100.0%
Summer 2012	12,039	1,359	13,398	18.3%	4,216	1,730	5,946	25.9%
Fall 2012	24,713	4,118	28,831	39.3%	6,350	2,622	8,972	39.2%
Spring 2013	<u>27,586</u>	<u>3,522</u>	<u>31,108</u>	42.4%	<u>5,726</u>	<u>2,279</u>	8,005	34.9%
Total 2012-13	64,338	8,999	73,337	100.0%	16,292	6,631	22,923	100.0%
Summer 2013	14,982	2,274	17,256	18.4%	5,369	2,332	7,701	30.9%
Fall 2013	34,732	4,562	39,294	41.9%	5,881	2,980	8,861	35.6%
Spring 2014	<u>28,970</u>	<u>8,341</u>	<u>37,311</u>	39.7%	<u>5,372</u>	<u>2,984</u>	8,356	33.5%
Total 2013-14	78,684	15,177	93,861	100.0%	16,622	8,296	24,918	100.0%
Summer 2014	18,342	3,359	21,701	20.6%	4,509	2,468	6,977	29.2%
Fall 2014	35,617	4,847	40,464	38.3%	5,969	2,735	8,704	36.4%
Spring 2015	<u>37,173</u>	<u>6,276</u>	<u>43,449</u>	41.1%	<u>5,552</u>	<u>2,677</u>	8,229	34.4%
Total 2014-15	91,132	14,482	105,614	100.0%	16,030	7,880	23,910	100.0%

Annual Full-Time Equivalency (BOG-defined FTE) in Course Sections*

	U	Undergraduate Level			Graduate Level		
Academic Year	<u>Fundable</u>	Non-Fundable	<u>Total</u>	<u>Fundable</u>	Non-Fundable	<u>Total</u>	
2011-12 Annual FTE	1,059.0	88.0	1,146.9	535.8	138.1	673.9	
2012-13 Annual FTE	1,608.5	225.0	1,833.4	509.1	207.2	716.3	
2013-14 Annual FTE	1,967.1	379.4	2,346.5	519.4	259.3	778.7	
2014-15 Annual FTE	2,278.3	362.1	2,640.4	500.9	246.3	747.2	

* Includes all distance learning courses offered based on course technology indicator

Enrollment by Location (Campus, Site, International Location)

Student Headcount Enrollment by Location - 2015-16

	Und	ergraduat	t <u>e</u>	<u>G</u>	raduate		Une	classifie	<u>d</u>		<u>Total</u>	
Campuses:	Summer	Fall	Spring	Summer	Fall	Spring	Summer	Fall	Spring	Summer	Fall	Spring
Main Campus - Tallahassee*												
Leon County	16,431	31,303	30,041	4,924	7,562	7,292	631	645	619	21,986	39,510	37,952
Panama City, Florida Campus	440	813	784	53	101	106	34	47	25	527	961	915
D 11 CD C	4.04	4.04	0.5		10	4.0	2.40	220	40.4	450	4.40	500
Republic of Panama Campus	101	101	95	3	12	10	348	330	404	452	443	509
Sites in Florida:												
Gainesville, Florida	0	0	0	37	36	35	0	0	0	37	36	35
Jacksonville, Florida	0	0	0	49	41	64	0	0	1	49	41	65
Orlando, Florida	0	0	0	0	0	0	0	123	0	0	123	0
Sarasota, Florida	0	0	0	0	59	91	0	0	0	0	59	91
St. Petersburg, Florida	4	4	4	2	5	3	0	1	0	6	10	7
ou receive ang, riorian	•	·	·	_	Ü	J		•	· ·	V		,
Sites Outside Florida:												
New York, New York	0	3	0	0	1	0	0	5	0	0	9	0
Taos, New Mexico	15	0	0	1	0	0	6	0	0	22	0	0
, and the second												
International Programs:												
Accra & Kumasi, Ghana	2	0	0	0	0	0	0	0	0	2	0	0
Dublin, Ireland	11	0	0	1	0	0	0	0	0	12	0	0
Dubrovnik, Croatia	4	0	0	3	0	0	0	0	0	7	0	0
Florence, Italy	146	43	42	3	2	1	5	2	7	154	47	50
Italy (Cetamura Program)	9	0	0	1	0	0	0	0	0	10	0	0
Iquitos, Peru	10	0	0	0	0	0	0	0	0	10	0	0
Leysin, Switzerland	36	0	0	0	0	0	1	0	0	37	0	0
London, England	248	82	71	54	0	5	18	23	17	320	105	93
Moscow, Russia	16	0	0	3	0	0	1	0	0	20	0	0
Oxford, England (Law)	0	0	0	27	0	0	0	0	0	27	0	0
Paris, France	54	0	0	5	0	0	6	0	0	65	0	0
Prague, Czech. Republic	27	0	0	0	0	0	4	0	0	31	0	0
San Jose, Costa Rica	16	0	0	2	0	0	0	0	0	18	0	0
Tianjin, China	18	0	0	0	0	0	0	0	0	18	0	0
Tzuba, Israel	9	0	0	4	0	0	1	0	0	14	0	0
Valencia, Spain	291	107	109	0	0	0	21	19	39	312	126	148
Other International	25	3	2	2	0	2	0	0	0	27	3	4
					_	_						
Total International Programs	922	235	224	105	2	8	57	44	63	1,084	281	295
T . 1 POLL P . "	45.046	20 450	24.440	- 4- /	5 040	5 (00	4.0=4	4 40=	4.440	22.75	44 4=2	20.000
Total FSU Enrollment	17,913	32,459	31,148	5,174	7,819	7,609	1,076	1,195	1,112	23,676	41,473	39,869

^{*} The main campus headcount listed above are those students who take their entire courseload at FSU's main campus in Tallahassee. These include Leon County facilities offering courses to Engineering, Nursing, and Social Work students among others. Below are the students who took at least one course on FSU's main campus or other Tallahassee/Leon County locations.

Main Campus - Tallahassee* Leon County

Unc	lergradu	<u>ate</u>	<u>G</u> :	raduate	<u>2</u>	Unc	lassifie	<u>d</u>		<u>Total</u>	
Summer	Fall	Spring	Summer	Fall	Spring	Summer	Fall	Spring	Summer	Fall	Spring
16,679	31.537	30,203	4,993	7,640	7,438	629	655	631	22,301	39,832	38,272

Source: Summer Final Student Instruction File (SIF), Spring and Fall Preliminary Student Instruction Files (SIFP) Online Resource: The International Programs' website can be accessed online at: <u>international.fsu.edu</u>

Faculty and Staff



Photo: FSU Photo Lab

Lisa Scott
Communication Science & Disorders
2016 University Distinguished Teacher

Faculty Characteristics and Citations

- Of 1,917.4 filled FTE faculty positions (including College of Medicine), 26.3 percent hold the rank of Professor, 18.4 percent are Associate Professors, 16.0 percent are Assistant Professors, and 39.3 percent are other faculty.
- A total of 2,409 persons are appointed to either full-time or part-time positions on a faculty classification; 42.5 percent are female.
- 92 percent of instructional faculty hold a doctoral, professional, or terminal degree.
- The median age for tenured faculty is 56; the eldest of these is 82, the youngest is 34. The median age for tenure-earning faculty is 37; the eldest of these is 76, the youngest is 26.
- 1,084 men and 722 women comprise Florida State University's full-time staff whose primary responsibility is instruction, research and/or public service. Minorities make up 21.0% of these 1,806 staff members. 74.6% are white and 4.4% are non-resident aliens.
- Ellen T. Zwilich (Music, 1983) and Robert Olen Butler (Fiction, 1993) are Pulitzer Prize winners on staff at Florida State University.

Members of the National Academy of Sciences to Serve on Staff at Florida State University

Lloyd M. Beidler, Biological Science

Donald L. Caspar, Biological Science (Emeritus)

Paul A. M. Dirac, Physics

Zachary Fisk, Physics

Lev P. Gor'kov, Physics (currently on staff)

Laura Greene, Physics (currently on staff)

Louis N. Howard, Mathematics (Emeritus)

Michael Kasha, Chemistry

Harold W. Kroto, Chemistry

Robert Sanderson Mulliken, Chemical Physics

J. Robert Schrieffer, Physics (Emeritus)

Melvin E. Stern, Oceanography

J. Herbert Taylor, Biological Science

Members of the National Academy of Engineering to Serve on Staff at Florida State University

David Larbalestier, Superconducting Materials (currently on staff) Simon Ostrach, Engineering

Thomas Lipo, Engineering (currently on staff)

Members of the National Academy of Medicine to Serve on Staff at Florida State University

Jill Quadagno, Gerontology (currently on staff)

Members of the American Academy of Arts and Sciences to Serve on Staff at Florida State University

Roy Baumeister, Psychology (currently on staff)
Lloyd M. Beidler, Biological Science
Donald L. Caspar, Biological Science (Emeritus)
Zachary Fisk, Physics
Louis N. Howard, Mathematics (Emeritus)
Alan Marshall, Chemistry (currently on staff)
Simon Ostrach, Engineering
J. Robert Schrieffer, Physics (Emeritus)
Melvin E. Stern, Oceanography
Louis N. Howard, Mathematics (Emeritus)
Joe Travis, Biological Science (currently on staff)

Frances James, Biological Science (Emeritus)

Frances James, Biological Science (Emeritus)

Ellen T. Zwilich, Music (currently on staff)

Michael Kasha, Chemistry Lev Gor'kov - Foreign Honorary, Physics (currently on staff)

Nobel Laureates to Serve on Staff at Florida State University

Konrad E. Bloch, Human Sciences

James M. Buchanan, Economics

Paul A. M. Dirac, Physics

Harold W. Kroto, Chemistry

Robert Sanderson Mulliken, Chemical Physics

J. Robert Schrieffer, Physics (Emeritus)

John Simon Guggenheim Memorial Foundation Fellowship Award Winners to Serve on Staff at Florida State University:

1950 - Michael Kasha	1980 - Ellen T. Zwilich	2003 - David Kirby
1955 - Raymond K. Sheline	1983 - Michael Ruse	2005 - Dale A. Olsen
1957 - Orville Goodwin Harrold, Jr.	1993 - Robert Olen Butler	2005 - Mark Wingate
1958 - François Bucher	1994 - Jill Quadagno	2009 - Jawole Willa Jo Zollar
1961 - Louis N. Howard	1994 - Donald L. D. Caspar	2010 - Barbara Hamby
1961 - Arthur Deshaies	1999 - Kathleen M. Erndl	2010 - Ladislav Kubik
1964 - Bruno Linder	2000 - Richard L. Greaves	2013 - Bryan Cuevas
1966 - J. Robert Schrieffer	2002 - John Kelsay	2016 - James Kimbrell
1970 - Melvin Ernest Stern	2002 - Gary Taylor	

Recent Fulbright Scholars to Serve on Staff at Florida State University:

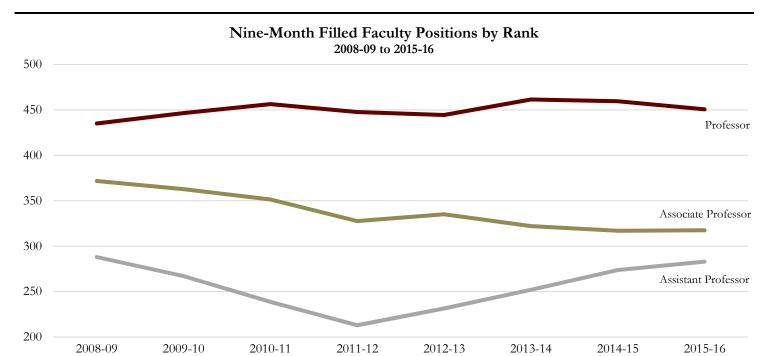
2014-15 - Anuj Srivastava, Statistics	2015-16 - Jean Munn, Social Work
2014-15 - Jonathan Adams, Communication	2015-16 - Giray Okten, Mathematics
2014-15 - John Corrigan, Religion	2015-16 - Rodney Roberts, Electrical Engineering
2015-16 - Piyush Kumar, Computer Science	2015-16 - Carol Weissert, Political Science
2015-16 - Owen Mundy, Arts	2015-16 - Margaret Wright-Cleveland, Literature

2003 - Thomas Joiner

Source: Office of Institutional Research; Office of Faculty Recognition

1974 - Bertram H. Davis

Faculty Positions



Nine-Month Filled FTE Faculty Positions

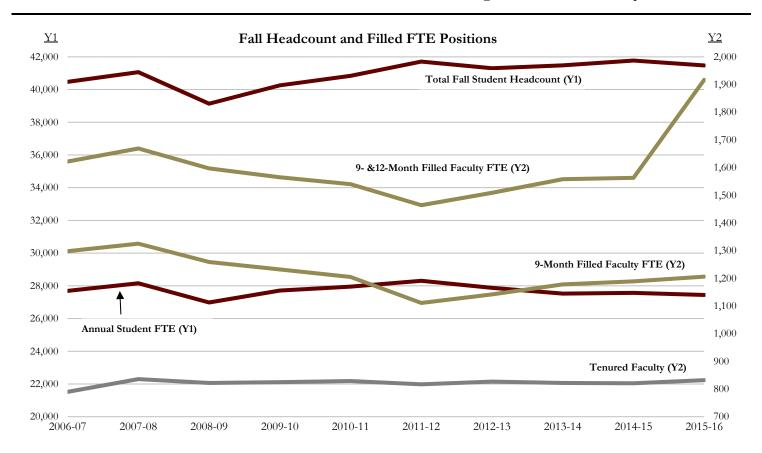
Academic		Associate	Assistant			
<u>Year</u>	Professor	Professor	Professor	Instructor	Other	All Ranks
2008-09	435.0	371.7	288.0	9.00	135.7	1,239.5
2009-10	446.5	362.7	267.0	7.00	127.2	1,210.5
2010-11	456.4	351.4	238.7	2.00	133.3	1,181.7
2011-12	447.6	327.6	213.0	1.00	120.4	1,109.6
2012-13	444.3	335.1	231.5	1.00	129.5	1,141.5
2013-14	461.5	322.1	252.0	1.00	140.1	1,176.6
2014-15	459.5	317.0	273.8	0.00	137.4	1,187.6
2015-16*	450.6	317.5	283.0	0.00	154.0	1,205.2

2015-16* Nine- & Twelve-Month Filled FTE Faculty Positions by College

						Fall 2015
		Associate	Assistant		All	Student FTE/
College	Professor	Professor	Professor	<u>Other</u>	<u>Ranks</u>	Fac. All Ranks
Arts & Sciences	206.0	126.0	92.0	150.3	574.3	25.7
Business	36.5	23.0	24.0	36.5	120.0	30.4
Communication & Information	19.0	14.0	18.0	22.2	73.1	24.2
Crim. & Criminal Justice	11.0	2.0	4.0	1.3	18.3	40.1
Education	16.0	25.0	27.0	17.3	85.3	20.0
Engineering	24.0	21.0	16.0	13.5	74.5	13.5
Fine Arts	29.0	25.0	26.0	17.0	97.0	10.2
Human Sciences	14.0	8.0	10.0	15.0	47.0	29.6
Law	16.0	5.0	11.0	16.0	48.0	14.4
Motion Picture Arts	0.0	1.5	0.0	20.8	22.3	8.6
Music	34.2	27.0	15.0	6.0	82.2	11.8
Nursing	2.0	5.0	7.0	8.5	22.5	10.7
Social Sciences & Public Policy	38.0	25.0	28.0	24.0	115.0	28.6
Social Work	5.0	6.0	5.0	13.0	29.0	19.4
Adm., LSI, PC, Others	<u> 18.6</u>	<u>7.0</u>	1.0	<u>357.6</u>	384.2	N/A
Total	469.3	320.5	284.0	718.8	1,792.6	17.9

^{*}Beginning in 2015-16, Filled Faculty FTE includes E&G funded, and non-E&G funded (C&G and Auxiliary) faculty. Note: Faculty positions reported exclude FSU's College of Medicine. See page 74 of this book for College of Medicine faculty positions. Source: Faculty Salaries Report 2015-16; Fall 2015 Final Student Instruction File (SIF), State Fundable Student FTE (BOG-Defined)

Fall Headcount & Annual Fundable Student FTE per Filled Faculty Positions



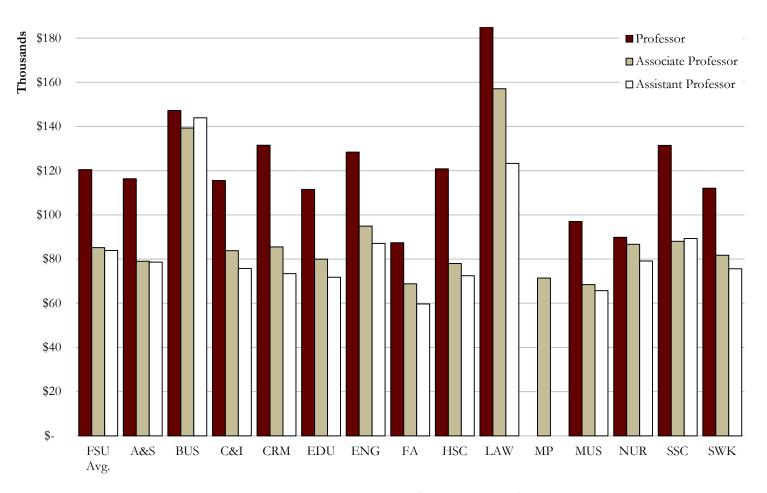
Fall Headcount & Annual Fundable Student FTE per Filled Faculty FTE Positions

	2006-07	2007-08	2008-09	2009-10	<u>2010-11</u>	<u>2011-12</u>	<u>2012-13</u>	<u>2013-14</u>	2014-15	2015-16*
Total (Fall) Headcount	40,474	41,065	39,136	40,255	40,838	41,710	41,301	41,477	41,773	41,473
Graduate (Fall) Headcount	8,174	8,529	8,370	8,557	8,511	8,486	8,155	8,035	7,972	7,819
Total (Annual) Student FTE	27,695	28,158	26,985	27,713	27,954	28,311	27,879	27,526	27,571	27,443
Graduate (Annual) Student FTE	5,409	5,522	5,519	5,493	5,483	5,500	5,312	5,213	5,201	5,196
9-Month Filled FTE Positions	1,298	1,325	1,259	1,232	1,205	1,111	1,142	1,178	1,189	1,206
Headcount per 9-month filled	31.2	31.0	31.1	32.7	33.9	37.5	36.2	35.2	35.1	34.4
Graduate HC per 9-month filled	6.3	6.4	6.6	6.9	7.1	7.6	7.1	6.8	6.7	6.5
Student FTE per 9-month filled	21.3	21.3	21.4	22.5	23.2	25.5	24.4	23.4	23.2	22.8
Graduate FTE per 9-month filled	4.2	4.2	4.4	4.5	4.5	5.0	4.7	4.4	4.4	4.3
9- & 12-Mo. Filled FTE Positions	1,622	1,669	1,597	1,565	1,540	1,464	1,509	1,558	1,563	1,917
Headcount per 9- & 12-mo. filled Fac.	25.0	24.6	24.5	25.7	26.5	28.5	27.4	26.6	26.7	21.6
Grad. HC per 9- & 12-mo. filled Fac.	5.0	5.1	5.2	5.5	5.5	5.8	5.4	5.2	5.1	4.1
Student FTE per 9- & 12-mo. filled	17.1	16.9	16.9	17.7	18.2	19.3	18.5	17.7	17.6	14.3
Graduate FTE per 9- & 12-mo. filled	3.3	3.3	3.5	3.5	3.6	3.8	3.5	3.3	3.3	2.7
Tenured Faculty	790	836	822	825	829	817	827	822	821	832
Headcount per Tenured Faculty	51.2	49.1	47.6	48.8	49.3	51.1	49.9	50.5	50.9	49.8
Grad. HC per Tenured Faculty	10.3	10.2	10.2	10.4	10.3	10.4	9.9	9.8	9.7	9.4
Student FTE per Tenured Faculty	35.1	33.7	32.8	33.6	33.7	34.7	33.7	33.5	33.6	33.0
Graduate FTE per Tenured Faculty	6.8	6.6	6.7	6.7	6.6	6.7	6.4	6.3	6.3	6.2

^{*}Beginning in 2015-16, Filled Faculty FTE includes E&G funded, and non-E&G funded (C&G and Auxiliary) faculty.

Notes: The College of Medicine faculty and fall headcount are included in this report. Fundable FTE is BOG-defined, and does not include M.D. Instruction. Source: Faculty Salaries Report, Tenure and Benefits Survey, Preliminary (fall headcount) and Final (student FTE) Student Instruction Files

Mean Salary by Rank for Nine-Month Filled Faculty, 2015-16



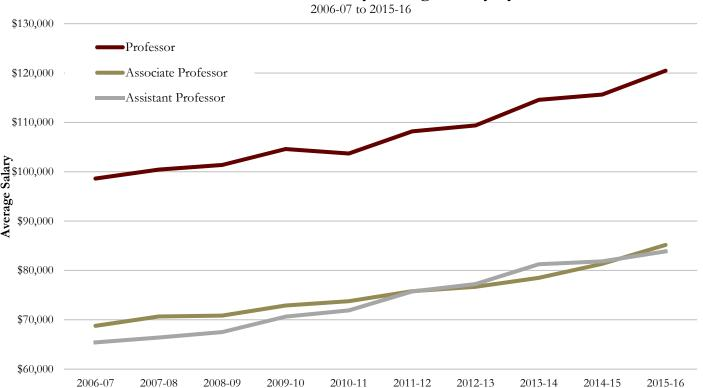
		Associate	Assistant	
<u>College</u>	Professor	<u>Professor</u>	Professor	<u>Other</u>
Arts & Sciences	\$116,346	\$79,005	\$78,611	\$46,187
Business	\$147,211	\$139,308	\$143,920	\$70,040
Communication & Information	\$115,552	\$83,794	\$75,770	\$65,538
Crim. & Criminal Justice	\$131,512	\$85,517	\$73,394	
Education	\$111,535	\$79,974	\$71,779	\$62,244
Engineering	\$128,396	\$94,910	\$87,087	
Fine Arts	\$87,384	\$68,812	\$59,704	\$51,714
Human Sciences	\$120,844	\$78,001	\$72,464	\$59,582
Law	\$187,770	\$157,088	\$123,286	\$64,331
Motion Picture Arts		\$71,412		\$114,566
Music	\$97,030	\$68,462	\$65,687	\$64,537
Nursing	\$89,861	\$86,683	\$79,137	\$74,328
Social Sciences & Public Policy	\$131,452	\$88,022	\$89,297	\$75,452
Social Work	\$112,071	\$81,732	\$75,633	\$56,916
Nine-month Mean	\$120,467	\$85,163	\$83,867	\$63,791

Note: Average faculty salaries calculated on filled positions only. The overall nine-month mean includes faculty in non-academic areas. Faculty positions reported exclude College of Medicine. See page 74 of this book for College of Medicine mean salaries.

Source: Faculty Salaries Report

Faculty Salary Trends

Nine-Month Filled Faculty Average Salary by Rank



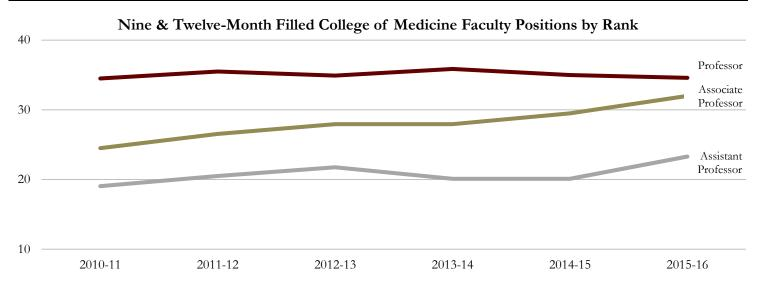
Nine-Month Filled Faculty Average Salary by Rank

		Percent	Associate	Percent	Assistant	Percent
<u>Year</u>	Professor	<u>Increase</u>	Professor	<u>Increase</u>	Professor	<u>Increase</u>
2000-01	\$78,061	5.6%	\$55,750	3.1%	\$49,192	3.1%
2001-02	\$81,314	4.2%	\$58,108	4.2%	\$52,852	7.4%
2002-03	\$85,173	4.8%	\$59,981	3.2%	\$54,627	3.4%
2003-04	\$88,150	3.5%	\$61,202	2.0%	\$55,925	2.4%
2004-05	\$89,092	1.1%	\$62,495	2.1%	\$58,105	3.9%
2005-06	\$92,222	3.5%	\$65,384	4.6%	\$60,094	3.4%
2006-07	\$98,609	6.9%	\$68,792	5.2%	\$65,410	8.9%
2007-08	\$100,431	1.9%	\$70,661	2.7%	\$66,393	1.5%
2008-09	\$101,364	0.9%	\$70,836	0.3%	\$67,504	1.7%
2009-10	\$104,603	3.2%	\$72,880	2.9%	\$70,639	4.6%
2010-11	\$103,696	-0.9%	\$73,755	1.2%	\$71,900	1.8%
2011-12	\$108,176	4.3%	\$75,779	2.7%	\$75,746	5.4%
2012-13	\$109,378	1.1%	\$76,674	1.2%	\$77,229	2.0%
2013-14	\$114,574	4.8%	\$78,495	2.4%	\$81,255	5.2%
2014-15	\$115,641	0.9%	\$81,337	3.6%	\$81,835	0.7%
2015-16	\$120,467	4.2%	\$85,163	4.7%	\$83,867	2.5%

Note: Average faculty salaries calculated on filled positions only; does not include the College of Medicine. See page 74 of this book for College of Medicine mean salaries.

Source: Faculty Salaries Report

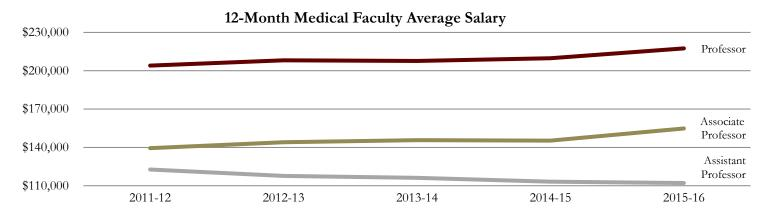
College of Medicine Faculty



Nine- & Twelve-Month State Funded Filled FTE Faculty Positions for the College of Medicine

		Associate	Assistant			
<u>Year</u>	Professor	Professor	Professor	<u>Instructor</u>	<u>Other</u>	All Ranks
2010-11	34.5	24.5	19.1	1.0	14.8	93.8
2011-12	35.5	26.6	20.5	1.0	15.0	98.6
2012-13	34.9	28.0	21.8	1.0	18.3	103.9
2013-14	35.9	28.0	20.1	1.0	20.3	105.2
2014-15	35.0	29.5	20.1	0.0	19.0	103.6
2015-16*	34.6	32.0	23.3	0.0	35.0	124.8

^{*}Beginning in 2015-16, Filled Faculty FTE includes E&G funded, and non-E&G funded (C&G and Auxiliary) faculty.



College of Medicine Average Faculty Salary

12-Month Faculty		Associate	Assistant	
•	Professor	Professor	<u>Professor</u>	<u>Other</u>
2008-09	\$188,482	\$147,382	\$142,618	\$76,905
2009-10	\$199,880	\$147,346	\$150,363	\$84,286
2010-11	\$200,995	\$155,365	\$139,953	\$93,484
2011-12*	\$204,045	\$139,411	\$122,717	\$96,539
2012-13*	\$208,125	\$144,015	\$117,668	\$92,926
2013-14*	\$207,676	\$145,674	\$116,189	\$90,182
2014-15*	\$209,797	\$145,287	\$113,157	\$93,935
2015-16*	\$217,471	\$154,797	\$112,100	\$86,492

*The College of Medicine 9-month faculty (Professors, Associate Professors, Assistant Professors) were restructured to a 12-month contract beginning in 2011-12. Source: Faculty Salaries Report

State Appropriated Employee Raise Information - Percentages

YEAR	FACULTY	<u>A & P</u>	CAREER SERVICE/USPS
1989-90 a	5.00	4.00	4.00
1990-91 a	3.00	3.00	3.99
1991-92 e	0.00 *	0.00	0.00
1992-93	0.00 *	0.00	0.00
1993-94 b	3.00 t	3.00	3.00
1994-95 с	4.00 t	4.00	4.00
1995-96 a	3.00 t	3.00	3.00
1996-97 a	3.00 t, p	3.00	3.00
1997-98 a	All 12-month Employees	All 9-month Employees	All 10-month Employees
	\$1,200 (if salary is < \$20,000)	\$900 (if salary is < \$15,000)	\$1,000 (if salary is < \$16,666)
	\$1,000 (if salary is \$20,001 to \$36,000)	\$750 (if salary is \$15,001 to \$27,000)	\$834 (if salary is \$16,667 to \$30,000)
	2.78% (if salary is $>$ \$36,000)	2.78% (if salary is $> $27,000$)	2.78% (if salary is $> $30,000$)
1998-99 Ь	Out of Unit Faculty**	Out of Unit A&P***	Out of Unit USPS****
	\$1,200 (if salary is < \$20,000)	\$1,200 (if salary is < \$20,000)	\$1,200 (if salary is < \$20,000)
	\$1,000 (if salary is \$20,001 to \$36,000)	\$1,000 (if salary is \$20,001 to \$36,000)	\$1,000 (if salary is \$20,001-\$36,000)
	2.78% (if salary is $> $36,000$)	2.78% (if salary is $> $36,000$)	2.78% (if salary is $> $36,000$)
1999-00 b	2.80 j	2.80 (\$1,000 minimum	n) 2.80 (\$1,000 minimum)
2000-01 b	2.50	2.50	2.50
2001-02 c	2.50 k	2.50 (\$600 minimum)	2.50 (\$600 minimum)
2002-03 b	2.50 1	2.50 (\$600 minimum)	2.50 (\$600 minimum)
2003-04 d	2.00 m	2.00 m	2.00 m
2004-05	0.00 n	0.00 n	0.00 n
2005-06 i	3.60	3.60	3.60
2006-07 b	3.00	3.00	3.00
2007-08	0.00 n	0.00 n	0.00 n
2008-09	0.00	0.00	0.00
2009-10	0.00	0.00	0.00
2010-11	0.00	0.00	0.00
2011-12	0.00	0.00	0.00
2012-13	0.00	0.00	0.00
2013-14 b	\$1,400 (if salary <= \$40,000)	\$1,400 (if salary <= \$40,000)	\$1,400 (if salary <= \$40,000)
	\$1,000 (if salary >\$40,000)	\$1,000 (if salary > \$40,000)	\$1,000 (if salary > \$40,000)
2014-15	0.00	0.00	0.00
2015-16	0.00	0.00	0.00

Notes:

- a Effective January 1
- b Effective October 1
- Effective November 1
- d Effective December 1
- e 3% raises for 1991-92 were to be effective January 1, 1992; financial cutbacks moved this to February 14 before being completely rescinded. On March 11, 1993, the Florida Supreme Court ruled the legislature did not have the authority to rescind the raises and that in-unit employees were due back pay for January 1 June 30, 1992.
- i Effective August 1 for 12-month employees; August 9 for 9-month faculty.
- t \$5,000 permanent rate adjustments were awarded to 130 faculty through the Teacher Incentive Program.
- p 9% permanent rate adjustment was awarded to 41 professors under the Professor Excellence Program.
- * Faculty promotions paid from available funds.
- ** For in-unit faculty, there is a \$500 minimum for 9-month, \$667 for 12-month; promotions; & the remaining amount of the 2.788% pool is for dept merit.
- *** For in-unit A&P, there is a merit pool of 2.788%.
- **** For in-unit USPS: AFSCME employees get 3% across the board with a \$1,000 minimum; PBA steps are adjusted by the top two tiers of the three tier plan; FNA steps are going up by 3%.
- j For in-unit faculty, there is a \$500 min. for 9-month, and \$667 min. for 12-month.
- k Faculty average. Includes merit, minimums, and most of the cost of promotions; in-unit faculty minimums were \$600 for 9-month and \$800 for 12-month; out-of-unit faculty minimum was \$600 for 12-month
- Faculty minimums were \$450 for 9-mo., \$500 for 10-mo. & \$600 for 12-mo. Cost of promotions was paid from rate/salary provided for vacant salary positions. Faculty minimum/maximum increases were \$375/\$1,050 for 9-month, \$417/\$1,167 for 10-month, and \$600/\$1,400 for 12-month. Cost of promotions was paid from rate and salary provided for vacant salary positions. The minimum/maximum increases for A&P and Career Service/USPS employees were \$500/\$1,400.
- n \$1,000 one-time bonus

Source: FSU Budget Office

Online Resource: Position and rate information is available on the Budget Office website at http://budget.fsu.edu/Positions-Rate

Sources of Doctoral Degree, Instructional Faculty

The universities listed below are those from which five or more instructional faculty earned their doctorate. Over ninety-two percent of instructional faculty at FSU have an earned doctorate. This table was last updated in 2014.

<u>University</u>	Number	<u>University</u> <u>N</u>	<u>Number</u>
Arizona State University	12	University of California - Davis	8
Auburn University	5	University of California - Los Angeles	13
Brown University	13	University of California - San Diego	9
California Inst. of Technology	5	University of Chicago	26
Columbia University	14	University of Colorado - Boulder	5
Cornell University	11	University of Florida	39
Duke University	12	University of Georgia	21
Florida State University	172	University of Illinois	33
Georgia Inst. of Technology	5	University of Iowa	10
Georgia State University	5	University of Kansas	7
Harvard University	14	University of Kentucky	5
Indiana University	34	University of Maryland	6
Iowa State University	5	University of Massachusetts - Amherst	9
Johns Hopkins University	9	University of Miami	7
Louisiana State University	6	University of Michigan	24
Massachusetts Institute of Technology	10	University of Minnesota	16
Michigan State University	19	University of Nebraska	5
New York University	12	University of North Carolina - Chapel Hil	ll 26
North Carolina State University	6	University of Pennsylvania	13
Northwestern University	9	University of Pittsburgh	5
Ohio State University	27	University of Rochester	9
Pennsylvania State University	26	University of South Carolina	5
Princeton University	13	University of Southern California	15
Purdue University	19	University of Tennessee	15
Rice University	5	University of Texas - Austin	32
Rutgers University	10	University of Virginia	21
Stanford University	23	University of Washington	13
SUNY - Stony Brook	9	University of Wisconsin - Madison	24
Texas A & M University	13	Vanderbilt University	5
University of Alabama	5	Virginia Polytechnic & State University	8
University of Alabama at Birmingham	7	Washington University - St. Louis	8
University of Arizona	9	Yale University	20
University of California - Berkeley	27	•	

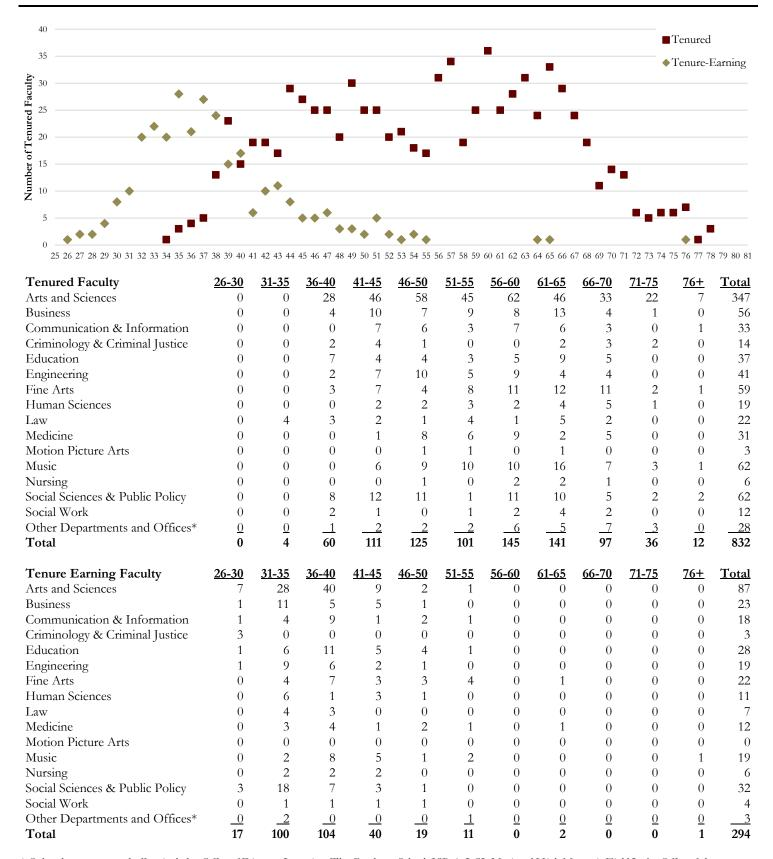
Florida State University defines "Instructional Faculty" in salary surveys and studies as 9- and 12-month faculty with limited or no administrative responsibilities who have one of the following characteristics:

Ranked faculty titles of Eminent Scholar, Professor, Associate Professor, Assistant Professor, Instructor, or Lecturer (including those with administrative titles of assistant dean, chair, associate/assistant chair, associate/assistant program director); or

Non-ranked faculty who teach more than one course including those with titles of Associate-In, Assistant-In, and Research Associate/Scholar Scientist, and College of Medicine Faculty Administrator.

Source: Office of Institutional Research

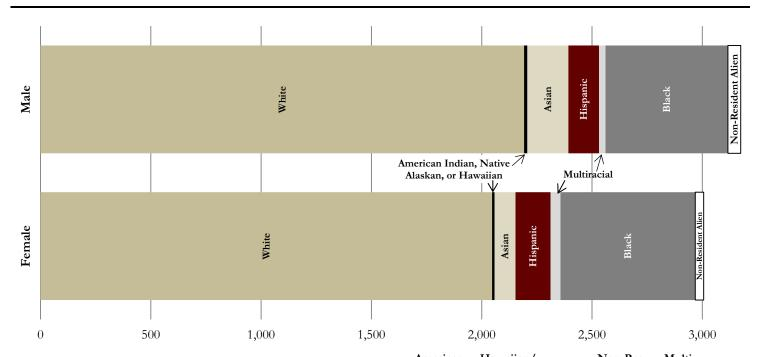
Tenured Faculty by Age, 2015-16



^{*} Other departments and offices include: Office of Distance Learning, The Graduate School, ISPA, LSI, National High Magnetic Field Lab., Office of the President, Office of the Provost, Office of Research, PC Campus, Center for Civic Education & Service, and Undergraduate Studies.

Source: Office of Institutional Research (Employee File)

Full-Time Employees by Occupational Category, Ethnicity & Gender, Fall 2015



Occupational Category	Asian	Black	Hispanic	American Indian	Hawaiian/ Pacific	White	Non-Res. Alien	Multi- Racial	Total
Total Full-Time Employees	281	1,166	298	19	7	4,239	96	74	6,180
Female	95	611	159	10	1	2,047	38	45	3,006
Male	186	555	139	9	6	2,192	58	29	3,174
Faculty - Instructional, Research, Public Service	207	75	79	2	0	1,347	80	16	1,806
Female	65	46	37	0	0	529	32	13	722
Male	142	29	42	2	0	818	48	3	1,084
Librarians, Other Teaching, Instruct. Support	10	87	49	2	0	438	4	6	596
Female	5	57	31	1	0	299	1	5	399
Male	5	30	18	1	0	139	3	1	197
Management	2	30	14	0	2	286	0	2	336
Female	1	19	3	0	1	144	0	2	170
Male	1	11	11	0	1	142	0	0	166
Business & Financial Operations	8	131	39	3	0	528	1	16	726
Female	7	98	31	3	0	384	1	11	535
Male	1	33	8	0	0	144	0	5	191
Computer, Engineering, & Science	28	51	28	2	3	490	7	15	624
Female	8	18	5	0	0	111	2	3	147
Male	20	33	23	2	3	379	5	12	477
Community Service, Legal Arts, & Media	8	73	39	1	1	350	2	4	478
Female	3	43	20	0	0	171	1	3	241
Male	5	30	19	1	1	179	1	1	237
Healthcare Practitioners & Technical	6	18	5	2	0	79	1	3	114
Female	3	15	4	1	0	54	1	2	80
Male	3	3	1	1	0	25	0	1	34
Service	3	425	17	2	1	162	1	2	613
Female	1	166	8	1	0	35	0	0	211
Male	2	259	9	1	1	127	1	2	402
Office and Administrative Support	8	191	24	5	0	391	0	10	629
Female	2	149	20	4	0	315	0	6	496
Male	6	42	4	1	0	76	0	4	133
Natural Resources, Construction, & Maint.	1	79	4	0	0	165	0	0	249
Female	0	0	0	0	0	5	0	0	5
Male	1	79	4	0	0	160	0	0	244
Production, Transportation & Moving	0	6	0	0	0	3	0	0	9
Female	0	0	0	0	0	0	0	0	0
Male	0	6	0	0	0	3	0	0	9

Source: IPEDS, 2015-16 Human Resources Survey

Awards and Honors



Photo: FSU Photo Lab

2016-17 Lawton Distinguished Professor Joseph B. Schlenoff Chemistry and Biochemistry

Eminent Scholar Chairs

Eminent Scholar Chairs have been established for the purpose of attracting outstanding faculty to the Florida State University to provide excellence in teaching and research in a designated scholarly field. These Chairs are established through contributions from the private sector and matching funds from the State of Florida. As of July 2015, Florida State University had the following Eminent Scholar Chairs.

Eminent Scholar Chair	<u>Department</u>	Person Filling Chair
Ada-Belle Winthrop-King in French	Modern Languages	Martin Munro
Bank of America in Finance (formerly Barnett Bank)	Finance	James Ang
Ben Weider in Napoleonic and French Revolutionary Studies	History	Rafe Blaufarb
Burt Reynolds in Regional and Professional Theatre	Theatre	Visiting - Heather Provost
DeVoe L. Moore & Family for the Study of Critical Issues in		8
Economic Policy and Government	Economics/Social Sciences	Keith Ihlanfeldt
Edward Ball in International Law	Law	Frederick Abbott
Embarq in Engineering	Electrical & Computer Engineering	Jim Zheng
Eminent Scholar Chair in Family & Child Sciences	Family & Child Sciences/Human Sciences	Francis D. Fincham
Fannie Wilson Smith in Banking	Finance	David Humphrey
FSCW / Conradi Memorial Eminent Scholar	Psychology	Karl Anders Ericsson
George R. Langford Family in Arts and Sciences	Classics	Visiting - Susan Rotroff
Gus A. Stavros in Economic Education	Economics/Education	James D. Gwartney
Harold & Barbara Chastain in Real Estate	Risk Mgmt/Insur., Real Estate & Bus. Law	Visiting - Clemon Sirmans
Haywood & Betty Taylor in Business Administration	Management	Pamela L. Perrewe
Jim and Betty Ann Rodgers in Medicine	Biomedical Sciences/Medicine	Pradeep Bhide
John & Hallie Quinn for Renewal of American Heritage		•
and American Free Enterprise	Social Sciences/Economics	R. Mark Isaac
John R. Kerr in Marketing	Marketing	Joe Cronin
LeRoy Collins in Civic Education and Political Science	Political Science	Carol Weissert
Lucille P. and Elbert B. Shelfer in Music	Music	Multiple (15)
Marcus Bailey and Betty Graves Shelfer in Music Theatre	Music/Music Theatre	Douglas Fisher
Maximillian E. and Marion O. Hoffman in Theatre	Theatre	Kevin Covert
Mildred and Claude Pepper in Social Gerontology	Sociology/Aging	Jill Quadagno
Payne H. and Charlotte Hodges Midyette in Insurance	Risk Mgmt/Insur., Real Estate & Bus. Law	Patricia Born
Pearl S. Tyner Distinguished Professor	Dance	Gerri Houlihan
Richard W. Ervin in Law	Law	Allen Winsor
Rod and Hope Brim in Economics	Economics	David A. Macpherson
Ronald and Carolyn Hobbs in Statistics	Statistics	Deb Sinha
Sir M. James Lighthill in Mathematics & Computational Science	Mathematics	Mohammed Hussaini
Syde P. Deeb in Political Science	Political Science	William D. Berry
Thomas L. Williams, Jr. in Information & Management Sciences	Management Information Systems	Bruce Lamont
Tobias Simon Chair in Public Law	Law	Fernando Teson
University Eminent Scholar Chair in Engineering	Engineering	Lou Cattafesta
William H. & Lucyle T. Werkmeister in Philosophy	Philosophy	Alfred Mele
William H. & Lucyle T. Werkmeister in Philosophy	Philosophy	Michael Ruse
William R. & Lenore Mote in Fisheries Ecology & Enhancement	Biological Science	Pete Peterson
Unnamed Chair	Communication	John Mayo
Unnamed Chair	Communication	Marilyn Young
Unnamed Chair	Communication	Ed Worting
Unnamed Chair	Information/Library Science	Ronald Blazek
Unnamed Chair Unnamed Chair	Information/Library Science	Thomas Hart
Unnamed Chair	Information/Library Science	Jane Robbins
Bernard F. Sliger in Engineering	Engineering	Vacant
Don Fuqua in Engineering and Science	Mechanical Engineering	Vacant
Frank & Yolonde Fowler in Biological Sciences	Biological Sciences	Vacant
Jerry Collins in Public Administration	Public Administration & Policy	Vacant
Joy S. Jinks in Community & Organizational Change	Urban and Regional Planning	Vacant
Mina Jo Powell in Neuromuscular & Neurological Sciences	Medicine	Vacant
Patty Hill Smith in Finance	Finance	Vacant
Reubin O'D. Askew in Florida Government and Politics	Public Administration & Policy	Vacant
SunTrust in Trust and Investment Management	Finance	Vacant
University Eminent Scholar Chair	NHMFL	Vacant
Vincent V. & Agatha Thursby	Visual Arts & Dance	Vacant
Wiley and Lygilla Hoyseywight in Mysic	Music	Vacant

Music

Vacant

Wiley and Lucilla Housewright in Music

Eppes, Daisy Parker Flory and McKenzie Professors

Eppes Professors

The Eppes professorship is named after Francis Eppes, the grandson of President Thomas Jefferson, who played a vital role in convincing the Florida Legislature to locate The Seminary West of the Suwannee, FSU's institutional predecessor, in Tallahassee. Over and above professors holding the university's Eminent Scholar chairs, the Francis Eppes Professorship is the ultimate honor, given to a few professors who are ranked at the very top of their field, who portray genuine leadership qualities and who are committed role models for their students. The Eppes professors are often deemed "Super Professors" because of the high quality of their character, vision and intellect.

Eppes Professor	<u>Department</u>	Date of Designation
Charles R. McClure	Information Studies	August 9, 1999
Ellen T. Zwilich	Music	August 9, 1999
Gerald R. Ferris	Management	August 8, 2000
Leonard L. LaPointe	Communication Disorders	August 8, 2000
Robert O. Butler	English/Creative Writing	August 8, 2000
Suzanne Farrell	Dance	August 8, 2000
John T. Scholz	Political Science	August 8, 2001
Max D. Gunzburger	Scientific Computing	August 8, 2002
Roy F. Baumeister	Psychology	December 23, 2002
Philip Froelich	Oceanography	August 8, 2003
Harold M. Kroto	Chemistry & Biochemistry	October 1, 2004
David C. Larbalestier	Mechanical Engineering/NHMFL	July 1, 2006
Barbara R. Foorman	School of Teacher Education	August 9, 2006

Daisy Parker Flory Alumni Professors

The award was established in 1985 to honor Dr. Daisy Parker Flory, Professor of Political Science, who was Dean of the Faculties from 1973 until her retirement in 1984. The award is given to recognize and honor faculty who have contributed to the University through their exemplary and sustained service to students, faculty, discipline/profession, and community.

Daisy Parker Flory Alumni Professors	Department	Date of Designation
Clifford K. Madsen	Music	1985-86
Fred Standley	English	1985-86
Patricia Y. Martin	Sociology	1989-90

McKenzie Professors

These awards, funded by Sarah P. and W. Guy McKenzie, Sr. (formally funded by the FSU Foundation), honor full-time, tenured professors who exemplify high standards of performance in teaching, research and service.

Janet G. BurrowayEnglish1987Thomas R. DyeGovernment; Policy Sciences1987Jaako HintikkaPhilosophy1987Louis N. HowardMathematics1987William O. WinsteadMusic1987Karen J. BerkleyPsychology1989David K. KirbyEnglish1989Christopher HunterMathematics1991	McKenzie Professors	<u>Department</u>	Date of Designation
Jaako HintikkaPhilosophy1987Louis N. HowardMathematics1987William O. WinsteadMusic1987Karen J. BerkleyPsychology1989David K. KirbyEnglish1989	Janet G. Burroway	English	1987
Louis N. Howard Mathematics 1987 William O. Winstead Music 1987 Karen J. Berkley Psychology 1989 David K. Kirby English 1989	Thomas R. Dye	Government; Policy Sciences	1987
William O. WinsteadMusic1987Karen J. BerkleyPsychology1989David K. KirbyEnglish1989	Jaako Hintikka	Philosophy	1987
Karen J. BerkleyPsychology1989David K. KirbyEnglish1989	Louis N. Howard	Mathematics	1987
David K. Kirby English 1989	William O. Winstead	Music	1987
	Karen J. Berkley	Psychology	1989
Christopher Hunter Mathematics 1991	David K. Kirby	English	1989
	Christopher Hunter	Mathematics	1991

The President & Provost's Named Professorship Program

Named Professorships are a means of recognizing and honoring outstanding faculty in the colleges of Florida State University.

	e a means of recognizing and honoring outstanding faculty in	_	
Named in 1999-2000	<u>Title of Named Professorship</u>	<u>College</u>	<u>Department</u>
William J. Cloonan	Richard L. Chapple Prof. of Modern Languages & Linguistics	Arts & Sciences	Modern Languages & Ling.
Nancy T. de Grummond	M. Lynette Thompson Professor of Classics	Arts & Sciences	Classics
Zachary Fisk	Paul A. M. Dirac Professor of Physics	Arts & Sciences	Physics
Stanley E. Gontarski	Sarah Herndon Professor of English	Arts & Sciences	English
Vasken Hagopian	Joseph E. Lannutti Professor of Physics	Arts & Sciences	Physics
Frances C. James	Pasquale Graziadei Professor of Biological Science	Arts & Sciences	Biological Science
Neil T. Jumonville	William Warren Rogers Professor of History	Arts & Sciences	History
David E. Loper	George W. Devore Professor of Geological Sciences	Arts & Sciences	Geological Sciences
Alan G. Marshall	Kasha Professor of Chemistry	Arts & Sciences	Chemistry & Biochemistry
Joseph R. McElrath	William Hudson Rogers Professor of English	Arts & Sciences	English
Richard L. Pfeffer	Carl-Gustaf Rossby Professor of Meteorology	Arts & Sciences	Meteorology
Melvin E. Stern	V. W. Ekman Professor of Oceanography	Arts & Sciences	Oceanography
Walter R. Tschinkel	Margaret Y. Menzel Professor of Biological Science	Arts & Sciences	Biological Science
Richard K. Wagner	Alfred Binet Professor of Psychology	Arts & Sciences	Psychology
Jack T. Fiorito	J. Frank Dame Professor of Management	Business	Management
Carol A. Darling	Margaret Rector Sandels Professor of Human Sciences	Human Sciences	Family & Child Sciences
Richard R. Portman	Gordon Sawyer Professor of Recording Arts	MP Arts	Motion Picture Arts
Andre Thomas	Owen F. Sellers Professor of Music	Music	Music
William D. Berry	Marian D. Irish Professor of Political Science	Social Sciences	Political Science
David A. MacPherson	Abba Lerner Professor of Economics	Social Sciences	Economics
Willa Jo (Jawole) Zollar	Nancy Smith Fichter Professor of Dance	Visual Arts & Dance	Dance
Named in 2000-2001	Title of Named Professorship	<u>College</u>	Department
Wendy Bishop	Kellogg W. Hunt Professor of English	Arts & Sciences	English
John L. Bryant	Orville G. Harrold Professor of Mathematics	Arts & Sciences	Mathematics
John A. Corrigan	Edwin S. Gaustad Professor of Religion	Arts & Sciences	Religion
John G. Dorsey	Katherine Blood Hoffman Professor of Chemistry	Arts & Sciences	Chemistry & Biochemistry
Marc E. Freeman	Lloyd M. Beidler Professor of Biological Science	Arts & Sciences	Biological Science
William F. Herrnkind	Robert K. Godfrey Professor of Biological Science	Arts & Sciences	Biological Science
Robert A. Holton	Matthew Suffness Professor of Chemistry	Arts & Sciences	Chemistry & Biochemistry
Thomas E. Joiner	Bright-Burton Professor of Psychology	Arts & Sciences	Psychology
John E. Kelsay	Richard L. Rubenstein Professor of Religion	Arts & Sciences	Religion
Kirby W. Kemper	John David Fox Professor of Physics	Arts & Sciences	Physics
William T. Lhamon	George M. Harper Professor of English	Arts & Sciences	English
Nancy H. Marcus	Mary Sears Professor of Oceanography	Arts & Sciences	Oceanography
Ian W. McKeague	Ralph A. Bradley Professor of Statistics	Arts & Sciences	Statistics
Sheila Ortiz-Taylor	Francis G. Townsend Professor of English	Arts & Sciences	English
Joseph F. Owens	Guenter Schwarz Professor of Physics	Arts & Sciences	Physics
Mark F. Pietralunga	Victor Oelschläger Professor of Modern Languages	Arts & Sciences	Modern Languages & Ling.
Mark A. Riley	Raymond K. Sheline Professor of Physics	Arts & Sciences	Physics
Friedrich K. Stephan	Curt P. Richter Professor of Psychology & Neuroscience	Arts & Sciences	Psychology
W. Jeffrey Tatum	Olivia Nelson Dorman Professor of Classics	Arts & Sciences	Classics
Joseph K. Torgesen	Robert M. Gagne Professor of Psychology & Education	Arts & Sciences	Psychology
K. Michele Kacmar	Charles A. Rovetta Professor of Management	Business	Management
Amy M. Wetherby	L. L. Schendel Professor of Communication Disorders	Communication	Communication Disorders
Marilyn J. Young	Wayne C. Minnick Professor of Communication	Communication	Communication
Joseph C. Beckham	Allan Tucker Prof. of Educational Policy Studies & Leadership	Education	Ed. Leadership & Policy Studies
Namas Chandra	Krishnamurty Karamcheti Professor of Engineering	Engineering	Mechanical Engineering
Michael H. Peters	Elvin J. Dantin Professor of Engineering	Engineering	Chemical Engineering
Hsu-Pin (Ben) Wang	Simon Ostrach Professor of Engineering	Engineering	Industrial & Manufacturing Eng.
Emily M. Haymes	C. Etta Walters Professor of Exercise Science	Human Sciences	Nutrition, Food & Exercise Sci.
Robert J. Moffatt	Georgia Alice Stamford Professor of Exercise Science	Human Sciences	Nutrition, Food & Exercise Sci.
Douglas W. Kiefer	Donald Brittain Professor of Cinematography	MP Arts	Motion Picture Arts
Frank Kowalsky	Joseph A. White Professor of Music	Music	Music
Jayne M. Standley	Ella Scoble Opperman Professor of Music	Music	Music
Melissa A. Hardy	Raymond F. Bellamy Professor of Sociology	Social Sciences	Sociology
David W. Rasmussen	James H. Gapinski Professor of Economics	Social Sciences	Economics
C. Aaron McNeece	Walter W. Hudson Professor of Social Work	Social Work	Social Work
Cynthia J. Hahn	Gulnar K. Bosch Professor of Art History	Visual Arts & Dance	Art History

The President & Provost's Named Professorship Program

Named in 2001-2002	<u>Title of Named Professorship</u>	<u>College</u>	<u>Department</u>
Bruce T. Boehrer	Bertram H. Davis Professor of English	Arts & Sciences	English
Allan J. Clarke	Adrian E. Gill Professor of Oceanography	Arts & Sciences	Oceanography
Elbio R. Dagotto	Edward A. Desloge Professor of Physics	Arts & Sciences	Physics Clarification 2 Print 1
Naresh S. Dalal	Dirac Professor of Chemistry	Arts & Sciences	Chemistry & Biochemistry
William K. Dewar	Pierre Welander Professor of Oceanography Mishael L. Crossbary Professor of Pielesial Science	Arts & Sciences Arts & Sciences	Oceanography
William Ross Ellington Roberto G. Fernandez	Michael J. Greenberg Professor of Biological Science Dorothy Lois Breen Hoffman Prof. of Modern Lang. & Ling.	Arts & Sciences	Biological Science Modern Languages & Linguistics
Alan R. Lang	R. Robert Browning Professor of Psychology	Arts & Sciences	Psychology
Sharon E. Nicholson	Heinz and Katharina Lettau Professor of Climatology	Arts & Sciences	Meteorology
Doron Nof	Fridtjof Nansen Professor of Oceanography	Arts & Sciences	Oceanography
William H. Outlaw, Jr.	Peter H. Homann Professor of Biological Science	Arts & Sciences	Biological Science
Stephan von Molnar	Robert A. Kromhout Professor of Physics	Arts & Sciences	Physics
Mark D. Winegardner	Janet G. Burroway Professor of English	Arts & Sciences	English
Sherwood W. Wise, Jr.	Lyman D. Toulmin Professor of Geological Sciences	Arts & Sciences	Geological Sciences
Ronald E. Goldsmith	Richard M. Baker Professor of Marketing	Business	Marketing
Gary R. Heald	Theodore Clevenger, Jr., Professor of Communication	Communication	Communication
Thomas G. Blomberg	Sheldon L. Messinger Professor of Criminology	Criminology	Criminology & Criminal Justice
Shridhar K. Sathe	D. K. Salunkhe Professor of Food Science	Human Sciences	
John B. Ruhl	Joseph Story Professor of Law	Law	Law
Roy E. Delp	Walter S. James Professor of Voice	Music	Music
John M. Geringer	Lewis V. Pankaskie Professor of Music	Music	Music
Isaac W. Eberstein	Charles Meade Grigg Professor of Sociology	Social Sciences	Sociology
Named in 2002-2003	Title of Named Professorship	College	Department
Howard A. Baer	J. Daniel Kimel Professor of Physics	Arts & Sciences	Physics
R. Bruce Bickley	Griffith T. Pugh Professor of English	Arts & Sciences	English
Philip L. Bowers	Dwight B. Goodner Professor of Mathematics	Arts & Sciences	Mathematics
James S. Brooks	Grace C. and William G. Moulton Professor of Physics	Arts & Sciences	Physics
William C. Burnett	Carl Henry Oppenheimer Professor of Oceanography	Arts & Sciences	Oceanography
Jeffrey P. Chanton	John Widmer Winchester Professor of Oceanography	Arts & Sciences	Oceanography
Robert J. Contreras	James C. Smith Professor of Psychology	Arts & Sciences	Psychology
Timothy A. Cross	Earl Frieden Professor of Chemistry and Biochemistry	Arts & Sciences	Chemistry & Biochemistry
John J. Fenstermaker	Fred L. Standley Professor of English	Arts & Sciences	English
Marie E. Krafft	Martin A. Schwartz Professor of Chemistry	Arts & Sciences	Chemistry & Biochemistry
John R. Quine	Charles W. McArthur Professor of Mathematics	Arts & Sciences	Mathematics
Thomas M. Roberts	Robert B. Short Professor of Biological Science	Arts & Sciences	Biological Science
Pamela K. Coats	Robert C. Earnest Professor of Finance	Business	Finance
Marcy P. Driscoll	Leslie J. Briggs Professor of Educational Research	Education	Ed. Psychology & Learning Systems
Adam J. Hirsch	David M. Hoffman Professor of Law	Law	Law
Carolyn A. Bridger	John Boda Professor of Music	Music	Music
S. Douglass Seaton Charles E. Connerly	Warren D. Allen Professor of Music William G. & Budd Bell Prof. of Urban & Regional Planning	Music Social Sciences	Music Urban & Ragional Planning
Chanes E. Conneny	William G. & Budd Bell Froi. of Ciban & Regional Framming	Social Sciences	Urban & Regional Planning
Named in 2003-2004	Title of Named Professorship	<u>College</u>	<u>Department</u>
Bettye Ann Case	Olga Larson Professor of Mathematics	Arts & Sciences	Mathematics
Jack E. Crow	John and Geraldine P. Schuler Professor of Physics	Arts & Sciences	Physics
Dean Falk	Hale G. Smith Professor of Anthropology	Arts & Sciences	Anthropology
Robert J. Gellately	Earl Beck Professor of History	Arts & Sciences	History
Hunt Hawkins	James M. McCrimmon Professor of English	Arts & Sciences	English
Ruby E. Krishnamurti	J. Stewart Turner Professor of Oceanography	Arts & Sciences	Oceanography
Efstratios Manousakis	Donald Robson Professor of Physics	Arts & Sciences	Physics
Mary E. Pohl	Laura Jepsen Professor of Anthropology	Arts & Sciences	Anthropology
Amanda Porterfield	Robert A. Spivey Professor of Religion	Arts & Sciences	Religion Physics
Per Arne Rikvold	James Gust Skofronick Professor of Physics	Arts & Sciences	Physics Chemistry & Biochemistry
Joseph B. Schlenoff Samuel L. Tabor	Leo Mandelkern Professor of Polymer Science Norman P. Heydenburg Professor of Physics	Arts & Sciences Arts & Sciences	Chemistry & Biochemistry Physics
David B. Whalley	E.P. Miles Professor of Computer Science	Arts & Sciences	Computer Science
Xiaolei Zou	Jule Charney Professor of Meteorology	Arts & Sciences	Meteorology
Howard Goldstein	Donald M. Baer Professor of Comm. Sciences & Disorders	Communication	Communication Disorders
Robert A. Reiser	Robert M. Morgan Professor of Instructional Systems	Education	Ed. Psychology & Learning Systems
	0	-	, 3,

The President & Provost's Named Professorship Program

2003-2004 (cont.)

Emmanuel G. Collins Alice-Ann Darrow Eliza T. Dresang Eric P. Ohlsson Colleen L. Muscha Thomas L. Anderson Lynda J. Davis

Title of Named Professorship

John H. Seely Professor of Mechanical Engineering Irvin Cooper Professor of Music Eliza Atkins Gleason Professor of Information Studies Charles O. DeLaney Professor of Music Don Stowell, Jr. Professor of Theatre Jessie Lovano-Kerr Professor of Art Education

College **Department**

Visual Arts & Dance Dance

Engineering Mechanical Engineering Music Music Therapy Information Studies Information Studies Music Music Theatre Theatre Visual Arts & Dance Art Education

Named in 2004-2005

Paul Cottle Henry Fuelberg Kenneth Roux Gershon Tenenbaum Justin Schwartz Bryan Goff Patrick Meighan Frances Berry Richard Feiock Robert Jay Turner

Title of Named Professorship

Nellie-Bond Dickinson Professor of Dance

Steve Edwards Professor of Physics David W. Stuart Professor of Meteorology Kurt G. Hofer Professor of Biological Science Benjamin S. Bloom Professor of Education Jack E. Crow Professor of Engineering Robert T. Braunagel Professor of Music Alfred N. Tipton Professor of Music Frank Sherwood Professor of Public Administration Augustus B. Turnbull Professor of Public Administration Marie E. Cowart Professor of Epidemiology and Sociology

College **Department** Arts & Sciences Physics Arts & Sciences Meteorology Biological Science Arts & Sciences Ed. Psychology & Learning Systems Education Engineering Mechanical Engineering/NHMFL Music Music

Music Music Social Sciences Public Administration and Policy Social Sciences Public Administration and Policy Social Sciences Sociology

Named in 2005-2006

Bernd A. Berg Neil H. Charness Raymond R. Fleming Harrison B. Prosper Kenneth A. Taylor Lori J. Walters Kathleen Yancey Rolf A. Zwaan Theodore G. Chiricos Pamela S. Carroll Steven W. Van Sciver Nicholas F. Mazza

Title of Named Professorship

Paul A. Dirac Professor of Physics William G. Chase Professor of Psychology John Francis Dugan Prof. of Modern Languages & Ling. Kirby Kemper Professor of Physics Donald L. D. Caspar Professor of Biological Sciences Harry F. Williams Professor of French Kellogg W. Hunt Professor of English F. C. Donders Professor of Psychology William J. Wilson Prof. of Criminology & Criminal Justice Dwight L. Burton Professor of English Education John H. Gorrie Professor of Mechanical Engineering Patricia V. Vance Professor of Social Work

College **Department** Arts & Sciences Physics Arts & Sciences Psychology Modern Languages & Linguistics Arts & Sciences Physics Arts & Sciences Biological Science Arts & Sciences Modern Languages & Linguistics Arts & Sciences English Arts & Sciences Psychology Arts & Sciences Criminology Criminology & Criminal Justice Middle & Secondary Education Education Engineering Mechanical Engineering Social Work

Named in 2008-09

Eric Baumer Tim Sass

Title of Named Professorship

Allen E. Liska Professor of Criminology Charles & Joan Haworth Professor of Economics

College

Criminology Social Sciences

Department

Social Work

Criminology & Criminal Justice **Economics**

Source: Office of Faculty Development and Advancement

Robert O. Lawton Distinguished Professors

The Robert O. Lawton Distinguished Professor award is the highest honor faculty can bestow on a colleague. This award was first presented in 1957-58 and was known as the Distinguished Professor award until 1981 when it was renamed in honor of the late Vice President for Academic Affairs Robert O. Lawton. At that time past recipients also were designated Lawton Distinguished Professors.

Year	Recipient	<u>Department</u>	Year	Recipient	<u>Department</u>
1957-58	_	English	1996-97	Joseph Travis	Biological Science
1958-59	Marian Doris Irish	Government	1997-98	De Witt Sumners	Mathematics
1959-60	Anna Forbes Liddell	Philosophy	1998-99	Myles Hollander	Statistics
1960-61	Ernest Max Grunwald	Chemistry	1999-00	James J. O'Brien	Meteorology &
1961-62	Wiley Lee Housewright	Music			Oceanography
1962-63	Michael Kasha	Chemistry	2000-01	Christopher Tam	Mathematics
1963-64	Dorothy Hoffman	Modern Languages	2001-02	Nancy H. Marcus	Oceanography
1964-65	Carlisle Floyd, Jr.	Music	2002-03	Kirby W. Kemper	Physics
1965-66	Betty Monaghan Watts	Food and Nutrition	2003-04	David Kirby	English
1966-67	Raymond K. Sheline	Chemistry	2004-05	Not Awarded	
1967-68	Gregory R. Choppin	Chemistry	2005-06	Jayne M. Standley	Music Therapy
1968-69	Eugene D. Nichols	Mathematics Ed.	2006-07	Alan G. Marshall	Chemistry &
1969-70	Earl Frieden	Chemistry			Biochemistry
1970-71	Ralph Allan Bradley	Statistics	2007-08	Walter Tschinkel	Biological Science
1971-72	Lloyd Mumbauer Beidler	Biological Science	2008-09	Stanley Gontarski	English
1972-73	Kellogg Wesley Hunt	English	2009-10	Richard K. Wagner	Psychology
1973-74	I. Richard Savage	Statistics	2010-11	Thomas E. Joiner	Psychology
1974-75	Daniel Ralph Kenshalo	Psychology	2011-12	Jawole Willa Jo Zollar	Dance
1975-76	Richard Gordon Fallon	Theatre	2012-13	Naresh S. Dalal	Chemistry &
1976-77	Elena Nikolaidi	Music			Biochemistry
1977-78	Richard L. Rubenstein	Religion	2013-14	Shridhar K. Sathe	Nutrition, Food &
1978-79	Seymour L. Hess	Meteorology			Exercise Science
1979-80	George M. Harper	English	2014-15	Mark A. Riley	Physics
1980-81	Harry M. Walborsky	Chemistry	2015-16	Max D. Gunzburger	Scientific Computing
1981-82	Robert Gilmer	Mathematics	2016-17	Joseph B. Schlenoff	Chemistry &
1982-83	Robert M. Gagne	Ed Research, Dev,			Biochemistry
		& Foundations			
1983-84	J. Herbert Taylor	Biological Science			
1984-85	Leo Mandelkern	Chemistry			
	Frank Proschan	Statistics			
1985-86	T.N. Krishnamurti	Meteorology			
1986-87	Daniel Simberloff	Biological Science			
1987-88	Werner Herz	Chemistry			
1988-89	Clifford K. Madsen	Music			
1989-90	Richard L. Greaves	History			
1990-91	Donald Robson	Physics			
1991-92	Nancy Smith Fichter	Dance			
	E. Imre Friedmann	Biological Science			
	James C. Smith	Psychology			
	Jayaram Sethuraman	Statistics			
1994-95	Kurt G. Hofer	Biological Science			
1995-96	Janet G. Burroway	English			
Source: C	Office of the President				

Florida State University Distinguished Teachers

The Distinguished Teacher award is the university's top award for teaching.

<u>Year</u>	Recipient	<u>Department</u>
1990	Ronald J. Clark	Chemistry
	Kurt G. Hofer	Biological Science
	Donald D. Horward	History
	Clifford K. Madsen	Music
	Edward K. Mellon	Chemistry
1991	James P. Jones	History
	William T. Lhamon	English
	Michael Rashotte	Psychology
	William Rogers	History
	Leo Sandon	Religion
1992	Janet G. Burroway	English
1993	David B. Levenson	Religion
1994	James C. Smith	Psychology
1995	Stephen P. Leach	Computer Science
1996	Eric C. Walker	English
1997	Carol A. Darling	Family & Child Sciences
1998	Kenneth A. Goldsby	Chemistry
1999	Dennis Moore	English
2000	Robert Reiser	Educational Research
2001	John Fenstermaker	English / American & Florida Studies
2002	Not Awarded	
2003	Shridhar K. Sathe	Nutrition, Food, & Exercise Science
2004	Karen B. Everage	Mathematics
2005	Charles Ouimet	Medicine
2006	Pamela Carroll	Middle & Secondary Education
2007	David Kirby	English
2008	William Christiansen	Finance
2009	Mark Ziegler	Communication
2010	Pamela K. Coats	Finance
2011	Jill Quadagno	Sociology
2012	Lenore McWey	Family & Child Sciences
2013	Matthew Shaftel	Music
2014	Annette Schwabe	Sociology
2015	Patricia Spears Terebelski	Biological Science
2016	Lisa Scott	Communication Science & Disorders

Source: Office of the President

Excellence in Undergraduate Teaching Awards were first awarded in 1962-63 and were then designated as the Coyle E. Moore, Jr. Awards. They were continued (and overlapped) as the George Miller Teaching Awards in 1966-67 and 1967-68, the Amoco/Standard Oil Foundation Awards from 1967 through 1977, the President's Teaching Awards from 1977-78 through 1984-85, and beginning in 1985-86, they were designated as the University Teaching Awards.

The Coyle E. Moore, Jr. Award

1962-63	1963-64	1964-65
1702-03	<u>1703-04</u>	1704-05

James P. Jones History William W. Rogers History Katherine Hoffman Chemistry

1965-66 <u>1966-67</u> 1967-68

Michael J. Shaara Ingrid Tiesler Steve Edwards Physics English Modern Languages

The George Miller Teaching Award

1966-67 1967-68

1970

Fanchon F. Funk

Eva May Atwood Robley Light Modern Languages Chemistry

Amoco/Standard Oil Foundation Awards

1967 1969 1968 Homer A. Black Business (Accounting) Richard Baker, Jr. Marketing Harrison Chase Geography

Modern Languages Donald D. Horward William H. Heflin Foreign Language Ed. History Joann James

1972

Dorothy M. Schlitt Science Education Robert J. Kansky Mathematics Education William H. Long Meteorology

Azzurra B. Givens Modern Languages Ronald J. Clark Chemistry Joyotpaul Chaudhuri Government

Edward K. Mellon Chemistry Carolyn J. Schluck Elementary Education W. W. de Grummond Classics Jeanne L. Ryan Charles T. Wellborn Religion Jerome H. Stern English Habilitative Science

1973 1974 <u>1975</u>

<u> 1971</u>

John J. Carey Religion David L. Ammerman History William T. Lhamon English Marilyn P. Gombosi English Hans S. Plendl Physics Music Janet G. Burroway

Kay Judkins Clothing & Textiles James C. Smith Psychology Robert Rubanowice History

1976 Eugene J. Crook English Richard L. Chapple Modern Languages

Robert Carter Morris Physics Leo Sandon, Jr. Religion George Weaver Marjorie Sparkman Nursing Psychology

President's Teaching Awards

1979-80 1977-78 1978-79

James P. Jones, Jr. History Sydney R. Grant Educational Research John R. Albright Physics Clifford K. Madsen Colleen J. Kirk Music Music Patricia A. Dore Law

H. Peter Stowell English James C. Moore Audiology & Kurt G. Hofer **Biological Sciences** Speech Pathology

1982-83 1980-81 1981-82

Joyce L. Carbonell Psychology Robert C. Clark Childhood, Reading, Janice L. Flake Curriculum & Instruction Mildred W. Ravenell Sandra W. Rackley Law & Special Education Communication

Patricia Rose E. Joe Nosari Finance Calvin E. Zongker Home & Family Life Art

Michael E. Rashotte Psychology

1983-84 1984-85 Educational Leadership Edward A. Desloge

Physics

John A. Payne Audiology & John J. Fenstermaker English Speech Pathology Warren B. Nation Marketing William W. Rogers

University Teaching Awards

no		
	-Xn	

Hans P. Braendlin William J. Cloonan John A. Degen Nancy de Grummond Emily T. Haymes Ianet E. Kodras

Duane A. Meeter Robert A. Reiser Michael M. Richey Timothy C. Verdon Barbara W. White

Modern Languages Modern Languages Theatre Classics

Movement Sc. & Physical Ed. Geography Statistics

Educational Research Theatre Art History Social Work

1986-87

Phillip L. Bowers Victor Carrabino Doris H. Clark Eugene J. Crook Thomas Dye James H. Gapinski Glorida A. Grizzle Louis Howard Patricia Johnson David Levenson Robert Neuman Fred Standley Jayne M. Standley

Sheila O. Taylor

Mathematics Modern Languages Library & Information Studies English Political Science Economics Public Administration

Human Services & Studies Religion Art History English Music English

Mathematics

1987-88

David L. Balkwill James K. Brewer Amy Brown Donna Crowley Carol Darling John Elam Nan Goggin Leon Golden Richard Greaves Sally Hansen-Gandy Wolfgang Heil Jeanne D. Heitmeyer Donald Horward Maxine Jones Patricia Martin William Oldson

Paul Piccard David Quadagno Thomas Schaefer Eric Walker James Wyatt

Biological Science Educational Research Music Communications Home & Family Life Biological Science Studio Art Classics & Humanities History Family & Child Sciences Mathematics Clothing, Textiles, & Merch. History

Sociology History Political Science Movement Sc. & Physical Ed.

History

Accounting English Modern Languages

1988-89

Howard D. Baker Franklin B. Brown Charles W Ehrhart Kenneth A. Goldsby Christopher Hunter William R. Jones George E. Judy Stephen P. Leach William F. Marzluff Jerome H. Stern James D. White

Psychology Chemistry Law Chemistry Mathematics

Religion & Black Studies

Computer Science Chem. & Molecular Biophy.

English Criminology

Michael Armer Stephen P. Baginski Karen Berkeley Wm. A. Christiansen Paul R. Elliot Bruce T. Grindal Anita S. Hollander Iames Orcutt Glenn Parker Bruce Rengers Ioe M. Richardson Mary Shannahan

Theodore P. Williams

Sociology Accounting Psychology Finance Biological Science Anthropology Accounting Sociology Political Science

Nutr., Food, & Movement Sc. History Nursing Biological Science

Thomas G. Blomberg Stephen E. Celec Richard L. Hagen James J. Hoffman Sam W. Huckaba Kathleen A. Kemp Dianne F. Montgomery Donna M. Nudd Manuel L. Ponce Terrence W. Tilley Denise A. Tucker Kathryn Weathersby

Criminology Finance Psychology Management Mathematics Political Science Social Work Communication Interior Design Religion Nursing History

Jon S. Bailey Bruce T. Boehrer John L. Bryant Karen M. Burgess Anne M. Bush Thomas D. Clark Larry C. Dennis Phillip E. Downs Stephen C. Foster Lorie A. Fridell S. E. Gontarski Nancy R. Green Hunt Hawkins Jack E. Hokanson David W. Kirby Frank Kowalsky Judith L. Irvin Larry W. Isaac Edward A. Love Betty Io McCarty

Paul L. Wilkens

Psychology English Mathematics Mathematics Art

Information Mgmt. Sciences

Physics Marketing Chemistry

Criminology & Crim. Justice English

Nutr., Food, & Movement Sc. English Psychology English Music

Educational Leadership

Management

Sociology Childhood Education Urban B. Ozanne Marketing Pamela L. Perrewe Management Sociology Jill B. Quadagno Joseph A. Travis Biological Science Barton J. Wechsler Public Administration <u>1992-93</u>

Gary A. Benesh Wendy Bishop Daniel R. Boroto Bonnie L. Braendlin E. Wayne Hill Bruce Holzman Susan I. Hruska Elizabeth Jakubowski John R. Kerr Emma H. Kittles John P. Lunstrum Dennis D. Moore Philip D. Morgan Jerome S. Osteryoung Norma C. Presmeg Anne E. Rowe Diana Scott Emmanuel I. Shargel Lee P. Stepina Jeffrey Tatum Andre Thomas Walter R. Tschinkel Bruce W. Tuckman Lori J. Walters Charles H. Wolfgang

Finance English Psychology English Family, Child & Consumer Sc. Music Computer Science Curriculum & Instruction Marketing Clothing, Textiles & Merch. Childhood Education English History Finance Curriculum & Instruction English Childhood Education Educational Foundations Management Classics Music Biological Science Educational Research

Modern Languages

Childhood Education

1993-94

Brenda L. Cappuccio Karen Cunningham Robert E. Devle Roberto G. Fernandez Susan S. Fiorito Kate W. Gelabert Frances C. James Neil T. Jumonville K. Michele Kacmar John E. Kelsay William E. Leparulo Rochelle A. Marrinan Charles C. Ouimet William H. Outlaw, Jr. Barbara C. Palmer David F. Powell Thomas M. Roberts Bawa S. Singh Dale L. Smith Antoine E. Spacagna Grayson H. Wheatley

Modern Languages English Urban & Regional Planning Modern Languages Clothing, Textiles & Merch. Theatre Biological Science History Management Religion Modern Languages Anthropology Psychology Biological Science Ed. Theory & Practice Law Biological Science History Political Science Modern Languages Curriculum & Instruction

University Teaching Awards (continued)

1994-95

Paolo B. Aluffi - Mathematics William J. Cloonan - Modern Languages Valerie J. Conner - History Lynda J. Davis - Dance John A. Degen - Theatre Steven Gey - Law Virginia P. Green - Ed. Theory & Practice William R. Jones - Black Studies Wallace A. Kennedy - Psychology Stephen Leach - Computer Science Darrell E. Levi - History Jean M. Lickson - Theatre James B. Meyer - Psychology Maxine Montgomery - English Mary Ann Moore - Textiles & Consumer Sci. K. Myers-Pietralunga - Interior Design Donald A. Nast - Finance John D. Neill, III - Accounting William O. Oldson - History John A. Payne - Communications David M. Quadagno - Biological Science Paul W. Strait - History David Van Winkle - Physics Eric C. Walker - English C. Walters-Chapman - Family & Child Sci. Edward Wynot, Jr. - History

Winnifred Adolph - Modern Languages Jon Ahlquist - Meteorology Michael Blaber - Chemistry James Brey - Communication Karen Clarke - Music Betty Dessants - History Kevin Eastman - Risk Mgmt. & Insurance Nina Efimov - Modern Languages John Fenstermaker - English Raymond Fleming - Modern Languages Jonathan Grant - History Chanta Haywood - English Gary Heald - Communication Larry Isaac - Sociology Brenda Jarmon - Social Work Frank Johnson - Psychology Joseph McElrath - English Timothy Moerland - Biological Science Hans-Friedrich Mueller - Classics William Outlaw, Jr. - Biological Science Suzanne Parker - Political Science Richard Portman - M.P., TV & Rec. Arts Mark Riley - Physics Douglas Zahn - Statistics

2002-03

Barbara Allison - Family & Child Sciences Albert Barcilon - Meteorology George Bates - Biological Sciences Allen Bathke - Accounting Robert Clark - Elementary Education Patrick Dunnigan - Music Lloyd Epstein - Biological Sciences Laurel Fulkerson - Classics Elizabeth Jakubowski - Middle & Sec. Ed. Maxine Jones - History Danuta Leszczynska - Civil Engineering Jean Lickson – Theatre Timothy Logan - Chemistry Bryan Loney - Psychology Michael Meredith - Biological Sciences Maxine Montgomery - English Joseph Owens - Physics Pushkala Raman - Marketing Cristina Rios - Elementary Education Javne Standley - Music Oliver Steinbock - Chem. & Biochemistry Frank Vickory - Risk Mgmt/Ins & R.E. Denise Von Glahn - Music Peng Xiong - Physics

1995-96

H. Glenn Boggs, II - Risk Management Judy K. Bowers - Music Robert N. Braswell - Industrial Engineering Pamela S. Carroll - Curriculum & Instruction Carol A. Darling - Family & Child Sciences Walter Dick - Educational Research Dean H. Gatzlaff - Risk Management Joey F. George - Information & Mgmt Sci. Larry Gerber - Music Elizabeth Goldsmith - Textiles & Consumer Sci. Richard L. Hagen - Psychology Jean Graham-Jones - Modern Languages Cathy W. Levenson - Nutrition, Food & Movement Science Christopher Lonigan - Psychology

Joe L. Mott - Mathematics Sheila Ortiz-Taylor - English Valentina Pichugin - Modern Languages Joe M. Richardson - History Alvin Stauber - Risk Management De Witt L. Sumners - Mathematics Robert G. Turner - Finance Frank A. Vickory - Risk Management George E. Weaver - Psychology Thomas M. Welsh - Dance

1999-00

Margaret Baldwin - Law Carol Batker - English Wendy Bishop - English George Blakely - Studio Art Shannon Burkes - Religion William Christiansen - Finance Allan Clarke - Oceanography Billy Close - Criminology Barry Diskin - Risk Mgmt. & Insurance John Drew - Music Donald Hodges - Philosophy John McMichael - Mathematics David Macpherson - Economics Robert Marshall - Risk Mgmt. & Insurance Ann Mullis - Family & Child Sciences Jay Rayburn - Communication Sue Reid - Public Admin. & Policy Samuel Rickless - Philosophy Adam Sarty - Physics Martin Schwartz - Chemistry James Sickinger - Classics Kaisheng Song - Statistics James Wooland - Mathematics

2003-04 Reb Braddock - M.P., TV & Rec. Arts

David Gaitros - Computer Science Nancy Greenbaum - Chemistry Larry Isaac - Sociology Victoria-Maria MacDonald -Ed. Leadership & Policy Studies Richard Morton - Accounting Michael Peters - Chemical Engineering Gary Smith - Finance Mark Winegardner - English

Leigh Edwards - English

199<u>6-97</u>

Allen W. Bathke, Jr. - Accounting Annette Blackwelder - Mathematics Karen M. Burgess - Mathematics John L. Bryant - Mathematics James E. Croft - Music Nancy de Grummond - Classics Isaac W. Eberstein - Sociology Kathleen M. Erndl - Religion Stanley E. Gontarski - English Jeanne Heitmeyer - Textiles & Consumer Sci. James J. Hoffman - Management Allen W. Imershein - Sociology David Kirby - English Richard N. Mariscal - Biological Science Bruce Menchetti - Special Education Gregory A. Riccardi - Computer Science Shridhar Sathe - Nutr., Food & Movement Sci. S. Douglass Seaton - Music William Snyder - Educational Leadership Barry Solomon - Communication Richard K. Wagner - Psychology Virginia G. Walker - Comm. Disorders David S. Warmath - Neuroscience

2000-01

Ljubisa Adamovich - Economics Paolo Aluffi - Mathematics Thomas L. Anderson - Art Education R. Bruce Bickley, Jr. - English William Cloonan - Modern Languages Pamela K. Coats - Finance Paul D. Cottle - Physics Donna J. Crowley - Comm. Disorders Jean Dangler - Modern Languages John A. Degen - Theatre Jorge Delva - Social Work Martin K. Foys - English Elizabeth Goldsmith - Text. & Consumer Sci. Ronald E. Goldsmith - Marketing Ladislav Kubik - Music Patricia Y. Martin - Sociology Thomas S. McCaleb - Economics James McLaughlin - Textiles & Consumer Sci. David Whalley - Computer Science Patrick Meighan - Music Richard J. Morris - Communication Disorders Jorge Piekarewicz - Physics John R. Reynolds - Sociology Don E. Schlagenhauf - Economics Edward D. Wynot, Jr. - History Mark T. Ziegler - Communication

2004-05

Jon Ahlquist - Meteorology Michael Buchler - Music Pamela Carroll - Middle & Secondary Ed. Peter Dalton - Philosophy Kimberly Harris - Hospitality Frank Johnson - Psychology David Kangas - Religion Martin Kavka - Religion Jeffrey Keesecker - Music Daniel Klooster - Geography Frank Kowalsky - Music Vickie Lake - El. & Early Childhood Ed. Cathy Levenson - Nutr., Food & Exer. Sci. Steven Mills - Family & Child Sciences Dennis Moore - English Linda M. Rogers - Mathematics Michael Rychlik - Middle & Secondary Ed. Zeina Schlenoff - Modern Languages Matthew Shaftel - Music James Simpson - Industrial Engineering Michelle Stebleton - Music Kimberly VanWeelden - Music Paul Marty - Information

Robert Reeves - Biological Sciences

1997-98

Doris Abood - Nutr., Food & Movement Sci. Jon S. Bailey - Psychology Michael B. Bakan - Music Marilyn Barger - Civil Engineering Tessa Bartholomeusz - Religion Thomas Blomberg - Criminology Simon C. Capstick - Physics Roy E. Delp - Music Kenneth A. Dodaro - Mathematics Piotr G. Fajer - Biological Science Lorie A. Fridell - Criminology Thomas J. Harrison - Electrical Engineering Janet E. Kodras - Geography Victoria MacDonald - Education Foundations & Policy Studies Ian W. McKeague - Statistics Sally E. McRorie - Art Education Stefan C. Norrbin - Economics Jerome Osteryoung - Finance Daniel J. Pullen - Classics Robert H. Reeves - Biological Science Jane L. Reimers - Accounting V. Sambamurthy - Information & Mgmt. Sci. W. Jeffrey Tatum - Classics

2001-02

H. Glenn Boggs - Risk Mgmt/Insurance Robert N. Braswell - Industrial Engineering Carolyn Bridger - Music Joyce Carbonell - Women's Studies/Psych. Scottye Cash - Social Work Thomas Cornille - Family & Child Sciences Jodee Dorsey - Nutrition, Food & Exer. Sci. Donna Fletcher - Rec. & Leisure Services Sam Huckaba - Mathematics David F. Johnson - English James P. Jones - History Aaron Feng Lan - Modern Languages Barry Faulk - English Mark Messersmith - Art James Orcutt - Sociology Kislaya Prasad - Economics Pamela Ryan - Music James L. Wyatt - Modern Languages

2005-06

Leslie Aspinwall - Middle & Secondary Ed. Jose Blanco - Textiles & Consumer Sci. Michael Brady - Marketing William Christiansen - Finance Lance deHaven-Smith - Public Admin. Lise Diez-Arguelles - Management Kathleen Erndl - Religion Deborah Floyd - Childhood Ed., Reading & Disability Services Kenneth Goldsby - Chemistry Deborah Hasson - Middle & Secondary Ed. Sally Karioth - Nursing Jon Maner - Psychology Alfred Mele - Philosophy Anthony Morgan - Dance Ricardo Navarro - Interior Design John Parks - Music David Quadagno - Biological Sciences Arthur Raney - Communication S. Slaveva-Griffin - Classics Nora Underwood - Biological Sciences Lisa Wakamiya - Modern Languages James Whyte - Nursing Thomas Wright - Music

University Teaching Awards (continued)

2006-07

Doris Abood - Nutrition, Food & Exer. Sci. Igor Alabugin - Chemistry & Biochem. Jon Bailey - Psychology Billy Barbour - Panama City Campus Frederick Davis - History James Doran - Finance Henry Fuelberg - Meteorology Michele Garber - Nutr., Food & Exer. Sci. Elizabeth Goldsmith - Textiles/Cons. Sci. Bruce Grindal - Anthropology Evan Jones - Music Edward Klatt - Medicine Lenore McWey - Family & Child Sciences Donna Nudd - Communication Jorge Piekarewicz - Physics Susan Porterfield - Nursing Mark Riley - Physics Pamela Robbins - History Deana Rohlinger - Sociology Lisa Scott - Communication Disorders Jon Stallins - Geography Julie Stierwalt - Communication Disorders Thomas Welsh - Dance Susan Wood - Middle & Secondary Ed. Mark Zeigler - Communication

Jon Ahlquist - Earth, Ocean & Atmos. Sci. Margaret Ashmore - Social Work Deborah Bish - Music Elizabeth Chamblee Burch - Law Robin Craig - Law Ming Cui - Family & Child Sciences Kristie Fleckenstein - English Lora Holcombe - Economics David F. Johnson - English Mark Kearley - Chemistry & Biochemistry Steven Kelly - Music Toni Kirkwood-Tucker - Teacher Ed. Murray Krantz - Family & Child Sciences Mark Licht - Psychology Daniel Maier-Katkin - Criminology Rick McCullough - Dance Brian G. Miller - Chemistry & Biochem. Jill Pable - Interior Design Zeina Schlenoff - Modern Languages Michael Shatruk - Chemistry & Biochem. Helge Swanson - Teacher Education Stephen Tripodi - Social Work James Tull - Earth, Ocean & Atmos. Sci. Shelbie Witte - Teacher Education

2014-15

Shawn Bayern - Law Billy Close - Criminology & Crim. Justice Jonathan Dennis - Biological Science Emily DuVal - Biological Science Leigh Edwards - English Xujun Feng - Modern Languages Kenan Fishburne - Interior Design Jonathan Grant - History Lydia Hanks - Hospitality Administration Robinson Herrera - History Orenda Johnson - Psychology Aline Kalbian - Religion Raphael Kampmann - Civil Engineering Kaitlin Lansford - Comm. Sci. & Disorders Wayne Logan - Law Thomas Miller - Biological Science Irene Padavic - Sociology Jeff Paterson - Accounting Steven Ramsier - Statistics Deana Rohlinger - Sociology Nat Stern - Law Miles Taylor - Sociology Kathryn Tilman - Sociology Kaifeng Yang - Public Admin. & Policy

2007-08

Paolo Aluffi - Mathematics Cheryl Beeler - SM, RM & Physical Ed. Radha Bose - Statistics Joseph Calhoun - Economics Billy Close - Criminology & Criminal Justice Jerome Cronin - Marketing Nanna Cuchens - Nursing Norma "Jeanne" Dexter - Mgmt, Pan. City Andrew Epstein - English Donna Fletcher - SM, RM & Physical Ed. Larry Gerber - Music Steven Gey - Law Frank Gunderson - Music Sandra Halvorson - Commun., Pan. City Monica Hurdal - Mathematics Alexander Jimenez - Music Darrin McMahon - History Jeff Patterson - Accounting Carolyn Piazza - Childhood Ed., Reading & Disability Services Steven Ramsier - Statistics Nat Stern - Law

William Woodyard - RM, RE & Bus. Law

Denise Tucker - Nursing

Alexander Aviña - History Jason Barabas - Political Science R. Blackwell-Flanagan - Ed Leadership Reb Braddock - Motion Picture Arts Joab Corey - Economics Barbara Cottrell - College of Nursing John Dorsey - Chemistry and Biochem. Patrick Dunnigan - College of Music Gregory Erickson - Biological Science Kevin Fenton - College of Music Timothy Glenn - School of Dance Kristine Harper - History Gerrie Houlihan - School of Dance Neil Jumonville - History David Kirby - English Okenwa Okoli - Industrial Engineering Timothy Parrish - English Pamela Robbins - History Robert Romanchuk - Modern Languages Lisa Scott - Comm. Science & Disorders Holly Sudano - Accounting Lisa Waxman - Interior Design Lisa Weinberg - Sociology Eric Wiedegreen - Interior Design

2015-16

Bruce Billings - Accounting Nicholas Bonesteel - Physics Joseph Calhoun - Economics Anne Coldiron - English George "Bob" Garner - Entre. Str. & Info. Sys. Ilana Goldman - School of Dance Susan Hellstrom - Arts and Sciences Henry Fuelberg - Earth, Ocean & Atmos. Sci. Munir Humayun - Earth, Ocean & Atmos. Sci. James Justus - Philosophy Laura Keller - Biological Science Christine Koontz - School of Information Nathaniel Line - Hospitality Administration Mallory Lucier-Greer - Family & Child Sci. Martin Mende - Marketing John Myers - School of Teacher Education M. Nair-Collins - Behavioral Sci. & Social Medicine Takemichi Okui - Physics Jennifer Proffitt - School of Communication Marlo Ransdell - Interior Architecture and Design John Reynolds - Sociology Timothy Stover - Classics Brian Stults - Criminology and Criminal Justice John Taylor - Industrial Engineering Geoffrey Thomas - Anthropology

Mary Ziegler - College of Law

2008-09

Natalya Baldyga - Theatre Allen Bathke - Accounting Randy Blass - Management Terence Coonan - Center-Human Rights Angela Davis - Teacher Education Jonathan Grant - History James Jones - History Kelley Kline - Psychology, PC Campus Amy Koehlinger - Religion Marie Krafft - Chemistry & Biochemistry Victoria Meyer - MP, TV & Recording Arts Tom Miller - Biological Sciences Lynn Panton - Nutrition, Food & Exer. Sci. Mark Pietralunga - Modern Languages John Reynolds - Sociology Cristina Rios - Teacher Ed., PC Campus David Rowell - Theatre Eugene Ryerson - Medicine Shridhar Sathe - Nutr., Food & Exer. Sci. Annette Schwabe - Sociology Patricia Spears - Biological Science Kathryn Tillman - Sociology Molly Wasko - Mgmt. Information Systems Kaifeng Yang - Public Administration

Jennifer Atkins - School of Dance Michael Buchler - College of Music Eric Coleman - Political Science Nancy de Grummond - Classics James Dever - Management Roberto Fernandez - Modern Languages Laurel Fulkerson - Classics Adam Gaiser - Religion Michele Garber - Nutr., Food & Exer. Sci. Young-Suk Kim - Teacher Education Eric Klassen - Mathematics Feng Lan - Modern Languages David Landau - College of Law Alfred Mele - Philosophy Dennis Moore - English Richard Morris - Comm. Sci. & Disorders William Parker - Earth, Ocean & Atmos. Sci. Amy Polick - Psychology, PC Campus Nancy Rogers - College of Music Jonathan Sheppard - History Katie Showman - Economics Phyllis Underwood - Teacher Education Jeanne Wanzek - Teacher Education Thomas Welsh - School of Dance James Wooland - Mathematics

2009-10

Michael Bakan - Music Bruce Billings - Accounting G. Curtis Bridgeman - Law Joyce Carbonell - Psychology Amy Chan Hilton - Civil Engineering Katharine Davis - Teacher Education, PC Gregory Dudley - Chemistry & Biochem. Leigh Edwards - English Susan Fiorito - Textiles & Consumer Sci. Kathy Froelich - Teacher Education George Huston - Accounting Carrie Lane - Psychology Timothy Logan - Chemistry & Biochem. Janice McCabe - Sociology David McNaughton - Philosophy Vincent Mikkelsen - History Steve Paris - Mathematics Ebrahim Randeree - Library & Info. Stds. Allen Romano - Classics Chris Schatschneider - Psychology Timothy Stover - Classics Robert Wagoner - Dance Kathleen Yancey - English

Joseph Neil Abell - Social Work Allen Blay - Accounting Judy Bowers - College of Music William Christiansen - Finance Angela Davis - Teacher Education William Dewar - Earth, Ocean & Atmos. Sci Andrew Epstein - English Read Gainsford - College of Music Ishkhan Grigorian - Mathematics Monica Hurdal - Mathematics Lynn Jones - Art History Kelley Kline - Psychology (Panama City) Sandra Lewis - Teacher Education Andrei Malaev - Theatre Donna Nudd - Communication Michael Ormsbee - Nutr, Food & Exer Sci. Jorge Piekarewicz - Physics Mark Pietralunga - Modern Languages Arthur Raney - Communication Patricia Spears Terebelski - Biology Julie Stierwalt - Comm. Science & Disorders Jennifer Wells - English

Developing Scholar Awards

1977-78 Robert L. Conn James Gapinski Daniel S. Simberloff Gunther Stamm	Finance Economics Biological Science Art	1978-79 Jayne M. Alley Burton M. Atkins Virgil L. Goedken James D. Orcutt Friedrich K. Stephan Susan B. Thomas	Music Government Chemistry Sociology Psychology Child Development	1979-80 Karyl J. Louwenaar Randolph R. Rill Leo Sandon William R. Thompson	Music Chemistry Religion Government
1980-81 Scott C. Flanagan Marc E. Freeman Dale A. Olsen Marie W. Osmond Joseph Torgesen	Government Biological Science Music Sociology Psychology	1981-82 Robert W. Fichter William F. Marzluff Glenn R. Parker William E. Pelham, Jr. H. Peter Stowell Robert A. Reiser	Art Chemistry Government Psychology English Ed. Research, Development & Foundations	1982-83 Nancy de Grummond Nancy R. Green Penelope E. Mason Thomas S. McCaleb Gerald W. McDonald Joseph F. Owens, III	Nutrition & Food Science Art History Economics Sociology
1983-84 Meinrat O. Andreae Russell J. Dalton Larry W. Isaac Gerald P. Schatten Harold E. Van Wart	Political Science Sociology Biological Science	1984-85 Ronald C. Braswell Allan J. Clarke Mark J. Martinko Samuel L. Tabor Joseph Travis	Finance Oceanography Management Physics Biological Science	1985-86 Gregory G. Dess W. Ross Ellington Kathleen A. Kemp S. Douglass Seaton Timothy C. Verdon	Management Biological Science Political Science Music Art History
1986-87 Pamela K. Coats Dennis W. Duke Melissa A. Hardy Christopher Lingle Charles M. Tolbert	Finance Physics Sociology Biological Science Sociology	1987-88 David Balkwill Lawrence Dennis Marta Harley Sharon Nicholson Isaac Eberstein	Biological Science Physics English Meteorology Center for the Study of Population	1988-89 George W. Bates Glen H. Doran Marcy Driscoll David R. Peterson Bernd A. Berg	Biological Science Anthropology Educational Research Finance Physics & Supercomputer
1989-90 Anthony J. Arnold Pamela P. Peterson Janet E. Kodras Michael Meredith	Geology Finance Geography Biological Science	1990-91 Timothy A. Cross Sharon J. Derry Efstratios Manousakis Phillip D. Morgan Amy Wetherby	Chemistry Psychology Physics History Communication Disorders	1991-92 Wiliam Dewar Marie E. Kraft David Levinthal Jean Mitchell Charles Ouimet	Oceanography Chemistry Physics Economics Psychology
1992-93 Paul D. Cottle John E. Kelsay Pamela E. Perrewe Bruce Stiftel W. Jeffrey Tatum	Physics Religion Management Urban & Regional Planning Classics	1993-94 Bruce T. Boehrer N. Chandrasekaran Angelo M. Collins Neil S. Lundberg Lori J. Walters	English Mechanical Engineering Curriculum & Instruction Geology Modern Languages	1994-95 Howard A. Baer Wendy Bishop Jeffrey Chanton Jerzy Cioslowski Sam Huckaba Robert T. Walker	Physics English Oceanography Chemistry Mathematics Geography
1995-96 Elbio Dagotto Stuart E. Dryer Bruce R. Locke Joseph B. Schlenoff Linda Vinton	Physics Biological Science Chemical Engineering Chemistry Social Work	1996-97 Pedro Arce Timothy Moerland Michael Overton Harrison Prosper Justin Schwartz	Chemical Engineering Biological Science Human Science Physics Mechanical Engineering	1997-98 Emmanuel Collins, Jr. Piotr G. Fajer K. Michele Kacmar Adriana Moreo Christopher J. Patrick	Mechanical Engineering Biological Science Management Physics Psychology
1998-99 Paolo Aluffii Richard Lee Hyson David Johnson Jeffrey Mondak Peter Wainwright	Mathematics Psychology English Political Science Biological Science	1999-00 Kathleen Erndl Elna Green Thomas Joiner Evan Ringquist Rolf Zwaan	Religion History Psychology Political Science Psychology	2000-01 Michael Chapman Cathy Levenson Don Levitan Christopher Lonigan Nathan Stoltzfus	Chemistry Nut, Food & Exer. Sci. Biological Sciences Psychology History
2001-02 Susan Blessing Michael Bakan James Sickinger Michael Mascagni Jean Graham-Jones Donald Odita	Physics Music Classics Computer Science Modern Languages Art	2002-03 Nicholas Bonesteel Darryl Dickson-Carr David J. Ketchen Will Moore Paul Trombley	Physics English Management Political Science Biological Science	2003-04 Farrukh Alvi Vladimir Dobrosavljevic Zuoxin Wang	Mechanical Engineering Physics Psychology

Developing Scholar & Graduate Faculty Mentor Awards

Developing Scholar Awards (continued)

	Developing Scholar Awards (continued)						
Jorge John I Amy	l Pope Piekarewicz Bertot	Music Physics Information Studies Chemistry & Biochemistry Biological Science	2005-06 Carol Anne Clayson Thomas Houpt Joel Kostka Anuj Srivastava Daniel Vitkus	Meteorology Biological Sciences Oceanography Statistics English	2006-07 Richard Bertram Darrin McMahon Laura Reina Oliver Steinbock Gary Tyson	Mathematics History Physics Chemistry & Biochemistry Computer Science	
Debra Hong	ory M. Erickson a Fadool g Li Xiong	Biological Science Biological Science Chemistry & Biochemistry Physics Physics	2008-09 Frederick Davis Robin Goodman Mark Horner Jon Maner Jill Pable Louis St. Laurent	History English Geography Psychology Interior Design Oceanography	2009-10 Stephanie Al Otaiba Julianna Baggott Carol Connor Min Deng Gregory Dudley Ingo Wiedenhoever	Teacher Education English Psychology Biological Science Chemistry & Biochemistry Physics	
Moha Micha Piyusl	11 new J. Goff ımed Kabbaj ael P. Kaschak h Kumar ryn H. Tillman	Religion Biomedical Sciences Psychology Computer Science Sociology	2011-12 Alexander Volya Carlos Bolanos Kathleen McCullough Hengli Tang Chad Van Iddekinge Svetla Slaveva-Griffin	Estate & Legal Stds. Biological Sciences Management	2012-13 Meegan Hanson Susan Latturner William Oates Wei Yang	English Chemistry & Biochemistry Mechanical Engineering Chemistry & Biochemistry	
Brian Micha	h Hellweg Miller ael Shatruk g-Suk Kim	Religion Chemistry & Biochemistry Chemistry & Biochemistry Teacher Education Scientific Computing	2014-15 Jeanne Wanzek Ken Knappenberger Michael Roper Marcia Mardis Yiyuan She	Center for Reading Rsrch. Chemistry & Biochemistry Chemistry & Biochemistry School of Information Statistics	2015-16 Walter Boot Eric Coleman James Justus Scott Stagg Changchun Zeng	Psychology Political Science Philosophy Chemistry & Biochemistry Industrial Engineering	
			Graduate Fa	aculty Mentor Award			

Graduate Faculty Mentor Award						
2004-05 Jonathan Grant Donald Horward James P. Jones Clifford Madsen James O'Brien	History History History Music Meteorology	2005-06 Thomas Joiner Mark Winegardner Lisa Waxman Gerald Ferris David Whalley	Psychology English Interior Design Management Computer Science	2006-07 Thomas C.S. Keller, III Tiruvalam Krishnamurti Alan R. Lang Irene Padavic Jayne Standley	Biological Science Meteorology Psychology Sociology Music	
2007-08 Henry Fuelberg Don Levitan Maricarmen Martinez Pamela Perrewe Anuj Srivastava	Meteorology Biological Science Humanities Management Statistics	2008-09 Nancy de Grummond William Hillison Frank Kowalsky Richard Liang Daniel McGee	Classics Accounting Music Industrial Engineering Statistics	2009-10 Stephanie Al Otaiba Carol Anne Clayson Yun-Hwa Hsieh Norman Schmidt	Teacher Education Meteorology Nut, Food & Exer. Sci. Psychology	
2010-11 Joseph Beckham Nina Efimov Richard Feiock Amy Sang Phillip Steinberg	Ed. Leadership/Policy St. Modern Languages Public Administration Chemistry & Biochemistry Geography	2011-12 Reb Braddock Michael Brady Stanley Gontarski Richard Hyson Valerie Scoon	Motion Picture Arts Marketing English Psychology Motion Picture Arts	2012-13 Vanessa Dennen Debra Fadool Robert Hart Geoffrey Strouse Zuoxin Wang	Ed. Psychology & LS Biological Science Earth, Ocean, Atmos. Chemistry & Biochem. Psychology	
2013-14 Kevin Beaver Ming Cui Arthur Raney Alysia Roehrig Kathleen Yancey	Criminology Family & Child Sciences Communication Educational Psychology English	2014-15 Anne Barrett John Geringer Michael Shatruk Valerie Shute Anuj Srivastava	Sociology Music Education Chemistry & Biochemistry Ed. Psych. & Learning Sys. Statistics	2015-16 Nicholas Cogan David Gilbert Michael Leeser Lenore McWey Daniel Mears	Mathematics Biological Science Modern Languages Family & Child Sciences Criminology	

University Advising Awards

University Advising Awards

1989-90 Bettye Case James Cobbe Gary Fournier Henry Fuelberg Phillip Leamon Lloyd Price George Weaver	Mathematics Economics Economics Meteorology Curriculum & Instruction Communication Disorders Psychology	1990-91 Christy Baker Ann Durham Lorie Fridell Geraldine Frost Stephen Leach Deborah Perry Paul Piccard Ruth Williams	Social Work English Criminology Social Sciences Computer Science History Political Science Psychology	1991-92 Kenneth Goldsby Sally Hansen-Gandy Barbara Jones Emilie Morlock Judith Parsons Phyllis Straus Shirley Wilder	Chemistry Home Economics Ed. Undergraduate Studies Honors/Scholars Program Arts & Sciences Art Education
1992-93 Linda Forsythe Diane Morris Judy Waters	Undergraduate Studies Psychology Criminology	Jon Ahlquist Jon Bailey Donna Bostwick George Buzyna Dante Laudadio Kathleen Smith Lisa Velez Davis	Meteorology Psychology Business Administration Mechanical Engineering Hospitality Administration Medical Sciences Arts & Sciences	1994-95 Melanie Booker Sue Capitani Linda Mahler	Biological Science Study Abroad Programs Undergraduate Studies
1995-96 Michelle Bushong Sandra Lewis Marina Sarg-Mendez	Computer Science Special Education Psychology	1996-97 Robert Braswell David Butler Virginia Walker	Industrial Engineering Interior Design Communication Disorders	1997-98 Christine Boyd Rickey Spain Phyllis Straus	Academic Advising Center Computer Science Art
1998-99 Carol Bullock Jane Clendinning	Economics Music	1999-00 Alice Earp Susan Garis Deborah Perry	Undergraduate Studies Business History	2000-01 Patricia Stith	Retention Center
2001-02 Bonnie Greenwood Brett Kemker M. Kim Maddox Thomas McCaleb .Judy Nunez	Human Sciences Communication Disorders Social Work Economics Theatre	2002-03 Elizabeth Foster Pamela Graham	Medicine (Psychology) Social Work	2003-04 Doug Mikutel Nikki Raimondi Robert Reeves Shridhar Sathe Chiang Shih Phyllis Straus	Advising First (UG Studies) Advising First (UG Studies) Biological Sciences Nutr., Food & Exercise Sci Mechanical Engineering Art
2004-05 T. Berne-Anderson Carol Bullock Scott Thorp	Medicine Economics Information	2005-06 Nancy Benavides Ann DelRossi Kimberly Hicks Deborah Perry	Law Social Sciences Business History	2006-07 David Butler Stephanie Cameron Norma Dexter William Hudson	Interior Design English Panama City Campus Multicultural Stud. Affairs
2007-08 D. Craig Filar Henry Fuelberg Susan Glaser Robbin Hand Janice Lindsley Betty Stanton	Biological Science Meteorology College of Education Sociology College of Business Computer Science	2008-09 Kimberly Amos-Tata Jeff Badger Robert Lovins	Nursing Biological Science Military Science	2009-10 Igor Alabugin Shellie Camp Mary LePoer Mark Roof	Chemistry and Biochemistry Chemistry and Biochemistry Modern Languages Business
2010-11 Tanya Hayes Perry Jessica Rollins	Undergraduate Studies Business	2011-12 Eric Crosier Brandy Haddock Sean Hawkeswood	Exploratory Studies English Advising First–English	2012-13 Will Leparulo Fabian Tata	College of Engineering CARE
2013-14 Cathy Badger Esther Diaguila Kacy King Korey Lowry	Student-Athlete Academic Computer Science Student-Athlete Academic Human Sciences	2014-15 Samantha Spiers	Social Work	2015-16 Emily Saras	Office of National Fellowships

Distinguished Research, Research Mentor, Innovative Education Awards

Distinguished Research Professor Awards

1991 William Harper James O'Brien Christopher Tam	Studio Art Meteorology/Oceanography Mathematics	1992 Daniel B. Eisenberg David E. Loper Glenn R. Parker	Modern Languages Mathematics Policy Sciences	1993 Bruce L. Benson Pasquale P. Graziadei De Witt L. Sumners	Economics Biological Science Mathematics
1994 Kirby W. Kemper Charles B. Nam Ralph V. Turner	Physics Sociology History	1995 John L. Bryant Marc E. Freeman Joseph F. Owens, III	Mathematics Biological Science Physics	1996 Myles Hollander Frances James Melvin Stern	Statistics Biological Science Oceanography
1997 Richard Pfeffer Joseph Torgesen Steven Van Sciver	Meteorology Psychology Mechanical Engineering	1998 Sharon Nicholson Vasken Hagopian John Myles	Meteorology Physics Sociology	1999 David Balkwell Barry Hirsch Alan Marshall	Biological Science Economics Chemistry
2000 Stanley Gontarski Robert Holton	English Chemistry	2001 Timothy Cross Allan Clarke Dale Olsen	Chemistry Oceanography Music	2002 John Fenstermaker Samuel Tabor Kenneth Taylor	English Physics Biological Sciences
2003 Nar S. Dalal Doron Nof Walter Tschinkel	Chemistry & Biochemistry Oceanography Biological Sciences	2004 Karen Berkley Pamela Perrewé Jayne Standley	Psychology Business Music	2005 James Brooks Namas Chandra Ken Roux	Physics Mechanical Engineering Biological Sciences
2006 Jeffrey Chanton John Kelsay Stephan von Molnar Richard Wagner	Oceanography Religion Physics Psychology	2007 Thomas Joiner Mark A. Riley Shridhar K. Sathe Mark Winegardner	Psychology Physics Nutr., Food & Exercise Sci English	2008 Nancy de Grummond Efstratios Manousakis Joseph Schlenoff	
2009 Suzanne Johnson Harrison Prosper R. Jay Turner	Medical Hum./Social Sci. Physics Sociology	2010 William Burnett Bruce Locke Per Arne Rikvold Amy Wetherby	Oceanography Chemical Engineering Physics Clinical Sciences		Psychology Industrial Engineering English Physics
2012 Bernd Berg Zuoxin Wang Eric Chassignet Gary Taylor	Physics Psychology Earth, Ocean & Atmos. Sci. English	2013 Rufina Alama Brad Schmidt David Whalley	Chemical Engineering Psychology Computer Science	2014 Dean Falk Darrin McMahon Anuj Srivastava	Anthropology History Statistics
2015 David Gilbert Alan Spector	Biological Science Psychology	2016 Betsy Jane Becker Jorge Piekarewicz	Education Psychology Physics		

Undergraduate Research Mentor Award

<u>2012-13</u>		<u>2013-14</u>		<u>2014-15</u>	
Igor Alabugin	Chemistry & Biochemistry	Elizabeth Stroupe	Biological Science	Charles Upchurch	History
Ashby Plant	Psychology				

2015-16

Stephen McDowell Communication & Information

Ralph Stair Prize for Innovation in Education (biennial award)

<u>2013</u> Todd Bacile Business Machelle Denine Madsen Thompson Social Work

Michael Neal English

Other Faculty and University Dignitary Honors and Awards

President's Technology Awards

The President's Technology Awards were awarded annually from 1998-99 through 2001-02. Please refer to earlier editions of the Florida State University Fact Book for a complete list of winners.

Robert A. Holton Award for Research Excellence

The Robert A. Holton Award for Research Excellence was awarded to Robert Holton in 2000.

President's Continuing Education Awards

The President's Continuing Education Awards were awarded annually from 1990-91 through 2003-04. Please refer to earlier editions of the Florida State University Fact Book for a complete list of winners.

Honors Thesis Mentor Award

<u>1994-95</u> Marie Osmond	Sociology	1995-96 Anthony Arnold	Geology	<u>1996-97</u> David B. Levenson	Religion
1997-98	octology	1998-99	Geology	1999-00	rengion
Tessa Bartholomeusz	Religion	Colleen Kelley	Psychology	Doron Nof	Oceanography
<u>2000-01</u> Mark G. Cooper	English	<u>2001-02</u> Mark Zeigler	Communication	2002-03 Edward Nahmias	Philosophy
2003-04 Kenneth Goldsby	Chem. & Biochemistry	2004-05 William Belford Suzanne M. Sinke	English History	2005-06 Steven McClung	Communication
<u>2006-07</u> Joseph Hellweg Lisa Scott	Anthropology Communication Disorders	2007-08 Susanne Cappendijk Cathy Levenson	Biological Sciences Nutrition, Food & Exer. Sci.	2008-09 Philip Steinberg Carla Wood Jackson	Geography Commun. Disorders
<u>2009-10</u> David Kirby Irene Padavic	English Sociology	<u>2010-11</u> Jesse Cougle Daniel Maier-Katkin	Psychology Criminology & Crim. Justice	2011-12 Walter Boot Ingo Wiedenhöver	Psychology Physics
2012-13 Wu-Min Deng Jon Maner	Biological Science Psychology	<u>2013-14</u> Jonathan Dennis Pamela Keel	Biological Science Psychology	2014-15 Richard Hyson Brian Chadwick	Psychology Biological Science
<u>2015-16</u> Sara Hart	Psychology				
		Distinguished	University Scholars		
2007-08 Sharon Hagopian William Markiewicz	Physics NHMFL	2008-09 Anthony Frawley	Physics	2009-10 Mark Bird Edmund Myers Barbara Hamby	Magnet Science & Tech Physics English
2010-11 Christopher Hendrickson Karen Oehme	NHMFL Social Work	2011-12 Lloyd Engel Scott Hannahs	NHMFL NHMFL	2012-13 Peter Lee Dragana Popovic	NHMFL NHMFL
2013-14 Paolo Annino Luis Balicas	Law NHMFL	<u>2014-15</u> Ke Han	NHMFL		

Dr. Martin Luther King, Jr. Distinguished Service Award

			_	
William R. Jones	Black Studies	2003	Earle Lee	Boys' Choir
Na'im Akbar	Psychology	2004	Roberta Christie	International Center
David L. Ammerman	History	2005	Angela Richardson	C.A.R.E.
Douglas G. St. Angelo	Political Science	2006	Retha Bowman	Building Services
Maxine D. Jones	History	2007	Davis Houck	Communication
Melvin T. Stith	Marketing	2008	Jose Rodriguez	Medicine
Joe M. Richardson	History	2009	Tamara Bertrand Jones	Student Affairs
Sandra Rackley	Undergraduate Studies	2010	Maxine Montgomery	English
Freddie Groomes	Human Resources	2011	Vanessa Solomon	Leadership & Civic Ed.
R. Bruce Bickley, Jr.	English	2012	Jimmy Pastrano	Leadership & Civic Ed.
Fred Seamon	Public Administration	2013	Kendall Campbell	College of Medicine
Andre J. Thomas	Music	2014	Penny Ralston	Human Sciences
Sheila Ortiz-Taylor	English	2015	Rhea Lathan	English
Joy M. Bowen	Student Affairs	2016	Bruce Lamont	Entrepreneurship, Strategy, & Info. Sys.
Jawole Willa Jo Zollar	Dance			
Edward Love	Sculptor			
Billy R. Close	Criminology			
	Na'im Akbar David L. Ammerman Douglas G. St. Angelo Maxine D. Jones Melvin T. Stith Joe M. Richardson Sandra Rackley Freddie Groomes R. Bruce Bickley, Jr. Fred Seamon Andre J. Thomas Sheila Ortiz-Taylor Joy M. Bowen Jawole Willa Jo Zollar Edward Love	Na'im Akbar Psychology David L. Ammerman History Douglas G. St. Angelo Maxine D. Jones History Melvin T. Stith Marketing Joe M. Richardson History Sandra Rackley Undergraduate Studies Freddie Groomes Human Resources R. Bruce Bickley, Jr. English Fred Seamon Andre J. Thomas Sheila Ortiz-Taylor Joy M. Bowen Student Affairs Jawole Willa Jo Zollar Edward Love Sculptor	Na'im Akbar Psychology 2004 David L. Ammerman History 2005 Douglas G. St. Angelo Political Science 2006 Maxine D. Jones History 2007 Melvin T. Stith Marketing 2008 Joe M. Richardson History 2009 Sandra Rackley Undergraduate Studies 2010 Freddie Groomes Human Resources 2011 R. Bruce Bickley, Jr. English 2012 Fred Seamon Public Administration 2013 Andre J. Thomas Music 2014 Sheila Ortiz-Taylor English 2015 Joy M. Bowen Student Affairs 2016 Jawole Willa Jo Zollar Dance Edward Love Sculptor	Na'im Akbar Psychology 2004 Roberta Christie David L. Ammerman History 2005 Angela Richardson Douglas G. St. Angelo Political Science 2006 Retha Bowman Maxine D. Jones History 2007 Davis Houck Melvin T. Stith Marketing 2008 Jose Rodriguez Joe M. Richardson History 2009 Tamara Bertrand Jones Sandra Rackley Undergraduate Studies 2010 Maxine Montgomery Freddie Groomes Human Resources 2011 Vanessa Solomon R. Bruce Bickley, Jr. English 2012 Jimmy Pastrano Fred Seamon Public Administration 2013 Kendall Campbell Andre J. Thomas Music 2014 Penny Ralston Sheila Ortiz-Taylor English 2015 Rhea Lathan Joy M. Bowen Student Affairs 2016 Bruce Lamont Jawole Willa Jo Zollar Dance Edward Love Sculptor

Source: Office of the President; Office of the Provost

Jenice Rankins

2002

Nutr., Food & Exercise Sci.

Ross Oglesby Award

The Ross Oglesby Award is presented each year on Homecoming weekend by the Garnet and Gold Key to a faculty or staff member who has given distinguished service to students and to the university.

1973	Stephen S. Winters	Dean, Basic Studies and Professor of Geology
1974	Robert O. Lawton	Special Asst. to the President & Professor of English
1975	Thomas G. Wright	Professor, Music
1976	Sara K. Srygley	Professor, Library Science
1977	Bernard F. Sliger	President
1978	Katherine B. Hoffman	Professor, Chemistry
1979	Sherrill W. Ragans	Director, Housing
1980	John J. Carey	Professor, Religion
1981	Daisy P. Flory	Dean of the Faculties
1982	Richard G. Fallon	Dean and Professor, Theatre
1983	Bobby E. Leach	Vice President, Student Affairs
1984	Merrill B. Hintikka	Associate Professor, Philosophy
1985	Sandra W. Rackley	Associate Professor, Communication
1986	James A. Hayes	Dean of Students
1987	Gilbert Lazier	Dean, School of Theatre
1988	William P. Barco	Associate Director, Alumni Affairs
1989	Sally J. Karioth	Associate Professor, Nursing
1990	Ray Solomon	Dean, College of Business
1991	Kurt G. Hofer	Professor, Biological Science
1992	Stephen MacNamara	Director, Collins Center
1993	Nancy A. Turner	Director, Oglesby Union
1994	Maxine Jones	Associate Professor, History
1995	Robert Braswell	Professor, Engineering
1996	Robert Reeves	Associate Professor, Biological Science
1997	Clifford K. Madsen	Professor, Music
1998	Kenneth A. Goldsby	Associate Professor, Chemistry
1999	Joseph Beckham	Chairman, Dept. of Educational Leadership
2000	Mark G. Striffler	Associate Director, Oglesby Union
2001	Betty Lou Joanos	Associate Director, FSU Alumni Association
2002	Max Carraway	University Registrar
2003	Reubin Askew	Alumnus and Former Governor of Florida
2004	Mark Bertolami	Director of Facilities Planning
2005	Alicia Crews	Director of Campus Recreation
2006	William Woodyard	Associate Professor, Business Law & Real Estate
2007	Mark Edenfield	FSU Police Department
2008	Timothy Matherly	Associate Professor, Management
2009	Thomas Kent "TK" Wetherell	President
2010	Lawrence G. "Larry" Abele	Provost
2011	Susan Blessing	Professor, Physics
2012	Linda Mahler	Associate Dean, Undergraduate Studies
2013	Mary Coburn	Vice President for Student Affairs
2014	Laura Osteen	Center for Leadership and Social Change
2015	Joseph B. Schlenoff	Chemistry and Biochemistry
	· 1	•

Online Resource: The Garnet and Gold Key's website can be accessed online at: http://sga.fsu.edu/ggkey.shtml

Honorary Degrees Awarded

<u>Year</u>	Name	Field of Distinction	Doctoral Title
1912	Rowena Longmire	Education	Master of Arts
1935	Ruth Bryan Owen Rhode	Public Service	Laws
1950	Henri Bonnet	International Affairs	Humane Letters
	Mark Frederick Boyd	Medicine	Science
1952	Wouter Bleeker	Science	Science
1955	William Morrison Robinson, Jr.	History	Humanities
1956	Millard Fillmore Caldwell	Public Service	Laws
	LeRoy Collins	Public Service	Laws
	William George Dodd	Education	Literature
	Spessard Lindsey Holland	Public Service	Laws
	Philip Wylie	Literature	Literature
1957	Doak Sheridan Campbell	Education	Laws
	Ernst von Dohnanyi	Music	Music
	George A. Smathers	Public Service	Laws
1959	J. Velma Keen	Business	Laws
1960	Cyril O. Houle	Education	Laws
1961	Glen T. Seaborg	Science	Science
	Vivian Ahlsweh Williams	Literature	Literature
1962	Leonard J. Brass	Science	Science
	Thomas B. Swann	Business/Public Service	Laws
1963	Pablo Casals	Music	Music
	Luther H. Hodges	Public Service/Business	Laws
	Karl Zerbe	Art	Fine Arts
1964	Cecil Farris Bryant	Public	Laws
	Edwin A. Menninger	Science	Science
	Dorothy Barclay Thompson	Journalism	Humane Letters
1965	Arthur Statan Adams	Science/Public Service/Education	Laws
	J. J. Daniel	Law/Business	Laws
	Robert J. Van de Graaff	Science	Science
1968	Michael E. DeBakey	Medicine	Science
	Lamar Dodd	Art & Education	Fine Arts
	Robert L. Shaw	Music	Music
1969	Lucius D. Battle	Public Service	Humane Letters
	Andres Segovia	Music	Music
1970	Alan S. Boyd	Public Service	Laws
	Audrey Wood Liebling	Literature	Humane Letters
	Gregor Piatigorsky	Music	Music
	Nelson Poynter	Public Service	Humane Letters
4054	Paul M. Rudolph	Architecture	Fine Arts
1971	Ed V. Komarek	Science	Science
1972	Wilbur J. Cohen	Education	Humanities
1072	John Mackay Shaw	Poetry	Humanities
1973	Karl Dietrich Bracher	History	Humane Letters
	William D. McElroy	Science	Science
	Allen Morris	Public Service	Humane Letters
1075	Julia V. Morton	Science	Science
1975	Philip Handler	Science	Humanities
	Helen Hayes MacArthur	Theatre	Humane Letters
	King Hussein I (Hashemite-Jordan)	Public Service	Humane Letters

Honorary Degrees Awarded

<u>Year</u>	Name	Field of Distinction	Doctoral Title
1976	Chester H. Ferguson	Education/Public Service	Humane Letters
	Stephen C. O'Connell	Education/Law	Humane Letters
1977	Mae Knight Clark	Education	Humane Letters
1711	Lee Strasberg	Theatre	Fine Arts
	Herbert Spencer Zim	Science/Education	Science
1978	Lillian Gordy Carter	Public Service	Humane Letters
1770	Michael Butler Yeats	International Affairs	Laws
	William H. Werkmeister	Philosophy	Humane Letters
1979	Rev. Charles K. Steele, Sr.	Public Service	Humane Letters
17/7	William Styron	Literature	Literature
1980	B. K. Roberts	Public Service/Law	Humane Letters
1981	Burt Reynolds	Theatre	Humane Letters
1982	Roger L. Stevens	Theatre	Humane Letters
1983	Ricardo De La Espriella	Public Service	Laws
1703	Beth Walton Moor	Public Service	Humane Letters
	William C. Norris	Business/Public Service	Humane Letters
1984	Rafael Caldera	Public Service/Education	Humane Letters
1704	John P. McGovern	Medicine	Science
1985	Claude Pepper	Public Service	Humane Letters
1986	Don Fuqua	Public Service/Science	Science
1700	Daisy Parker Flory	Public Service	Humane Letters
	Joseph Papp	Theatre	Humane Letters
1988	Reubin Askew	Public Service	Humane Letters
1900	Toshiaki Ogasawara	Public Service	Humane Letters
1989	George Langford	Business/Public Service	Humane Letters
1909	G. William Miller	Finance/Public Service	Humane Letters
1990	D. Burke Kibler	Business/Public Service	Humane Letters
1990	Gunther Schuller	Music	Music
1991	Gus A. Stavros	Business/Public Service	Humane Letters
	Robert Edward Turner, III	Business/Public Service	Humane Letters
	Marguerite Neel Williams	Public Service	Humane Letters
	Ada Belle Winthrop-King	Modern Languages	Humane Letters
1992	Louise Ireland Humphrey	Public Service	Humane Letters
1772	Oscar Arias Sanchez	Public Service	Humane Letters
1993	Walter Lanier "Red" Barber	Public Broadcasting	Humane Letters
1773	D. Allan Bromley	Public Service	Science
1994	Betty Mae Jumper	Public Service	Humane Letters
1774	Simon Ostrach	Space Science/Engineering	Engineering Science
	Rosa L. Parks	Civil Rights	Humane Letters
1995	C. DuBose Ausley	Public Service	Humane Letters
1996	William R. Mote	Marine Science	Science
1770	Sir James Lighthill	Mathematics	Science
1997	Russell V. Ewald	Public Service	Humane Letters
1771	Louis J. Hector	Public Service	Humane Letters
	Ben Weider	Public Service	Humane Letters
	James M. Moran	Business	Humane Letters
	Richard W. Ervin	Public Service	Laws
	Charles B. Reed	Education	Humane Letters
1998	Rod M. Brim, Sr.	Business	Humane Letters
1990	John Paul Stevens	U. S. Supreme Court	Laws
	Godfrey Smith	Business	Humane Letters
	Godffey Silliul	Dusiness	Tumane Letters

Honorary Degrees Awarded

Year	<u>Name</u>	Field of Distinction	Doctoral Title
1999	Mart Pierson Hill	Public Service	Humane Letters
	Carl A. DeSantis	Business	Humane Letters
	Thomas F. Petway, III	Business	Humane Letters
2000	James C. Smith	Public Service	Humane Letters
2001	Ann Reinking	Dance/Theatre/Film	Fine Arts
	Reid B. Hughes	Business/Public Service	Humane Letters
2002	Charlotte Edwards Maguire	Medicine/Public Service	Humane Letters
2003	Herbert F. Morgan	Public Service	Humane Letters
2005	DeVoe L. Moore	Business/Public Service	Humane Letters
	Carlisle Floyd	Music/Opera	Humane Letters
	Jim Shore	Business/Public Service	Laws
2006	Tom Brokaw	Broadcasting & Journalism	Humane Letters
2007	Mary Lou Norwood	Public Service	Humane Letters
	Albert J. Dunlap	Business	Humane Letters
	Mark S. Wrighton	Chemistry	Humane Letters
	Kitty B. Hoffman	Chemistry	Science
	Edward W. Rabin	Business	MBA
2008	Ernest Cook	Medicine	Humane Letters
	Charles A. Smith	Business	MBA
2009	Paul Kagame	Public Service	Laws
2012	Lee Corso	Media and Communication	Humane Letters
	Edward O. Wilson	Evolutionary Biology	Humane Letters
	Judith A. Dunlap	Philanthropy	Humane Letters
	Tommie Wright	Music	Music
2013	Margaret "Maggie" Allesee	Choreography	Humane Letters
2014	Robert "Bobby" Bowden	Athletics/Public Service	Humane Letters
	Louise Jones Gopher	Public Service	Humane Letters
2015	Lucy Ho	Public Service	Humane Letters
2016	Christopher Still	Art	Humane Letters
	Grace Dansby	Philanthropy/Public Service	Humane Letters

Source: Office of the President

The James D. Westcott Distinguished Service Medal

The President of the University, having received the advice and consent of the Faculty Senate Steering Committee, may award to appropriate persons The James D. Westcott Distinguished Service Medal. A recipient of the Westcott Medal will be a person whose distinguished service merits exceptional recognition and whose life and work exemplifies the Vires, Artes, and Mores, which the University seeks to nurture in its students.

<u>Year</u>	Westcott Medal Recipient
1989	Governor T. LeRoy Collins
1991	Representative Herbert F. Morgan
	Dr. Augustus B. Turnbull III
1995	Senator Robert M. Johnson
	Dr. Norman E. Thaggard
2003	Dr. Steve Edwards
2007	Louise Jones Gopher
2009	David Coburn

Support Services



Photo: FSU Photo Lab

Dodd Hall

Inscribed over the entrance to Dodd Hall in gold letters is: "The Half of Knowledge is to Know Where to Find Knowledge."

For more information on Dodd Hall, see page 105 of this Fact Book.

Institutes & Research Centers

Institutes and Research Centers are entities proposed by universities, the Legislature, or the Florida Board of Education (FBOE); approved by the Board of Governors (BOG) and/or the Chancellor or a university president (depending on the type of institute/center); and established by the universities for the purpose of coordinating intra- and/or inter-institutional research, service, and training activities that supplement and extend existing departmental instruction, research, and service programs. In some instances, institutes/centers are established by law, in which case they operate in accordance not only with State University System policies, rules, and procedures, but also with state statutes. The institutes and centers, along with their directors, are listed below. This list is accurate as of August 2016.

INSTITUTE OR CENTER	DIRECTOR(S)
Center for Academic & Professional Development	Mr. William H. Lindner
The Frederick L. Jenks Center for Intensive English Studies	Dr. Patrick Kennell
Learning Systems Institute	Dr. Jeffrey Milligan
Institute of Science and Public Affairs	
John Scott Dailey Florida Institute of Government	Dr. Jeff Hendry
Institute of Science & Public Affairs	Dr. Stephen Hodge
Florida Resources & Environmental Analysis Center	Dr. Stephen Hodge
Center for Biomedical & Toxicological Research	Dr. Roy Herndon
& Hazardous Waste Management	
Center for Economic Forecasting & Analysis	Dr. Julie Harrington
Florida State Climate Center	Mr. David Zierden
Florida Conflict Resolution Consortium & FCRC Consensus Center	Dr. Robert M. Jones
Center for Prevention & Early Intervention Policy	Dr. Mimi Graham
Center for the Advancement of Human Rights	Dr. Terence Coonan
The Florida Center for Prevention Research	Dr. Rick Howell
Institute for Cooperative Environmental Research (inactive)	Dr. Roy Herndon
Center for Information Management & Educational Services	Dr. Rebecca Augustyniak
Center for Higher Education Research, Teaching & Innovation	Dr. Thomas K. Wetherell
Center on Better Health & Life for Underserved Populations (Joint with the	Dr. Penny Ralston
College of Human Sciences)	231 Telling Tundedii
Institute for Academic Leadership	Dr. Lawrence G. Abele
College of Applied Studies (Panama City Campus, FL)	
Science, Technology, Engineering & Mathematics (STEM) Institute	Dr. John Smith
College of Arts and Sciences	
Institute of Molecular Biophysics	Dr. Piotr Fajer
Statistical Consulting Center	Dr. Steve Ramsier
Geophysical Fluid Dynamics Institute	Dr. Kevin Speer
Antarctic Marine Geology Research Facility	Dr. Sherwood W. Wise
Institute for Cognitive Sciences	Dr. Michael Kaschak
Institute on Napoleon & the French Revolution	Dr. Rafe Blaufarb
Center for Ocean-Atmospheric Prediction Studies	Dr. Eric Chassignet
Institute for Fishery Resource Ecology (inactive)	Dr. Felicia C. Coleman
Institute on World War II & the Human Experience	Dr. G. Kurt Piehler
Center for Humanities & Society	Dr. John Kelsay
Winthrop-King Institute for Contemporary French & Francophone Studies	Dr. Martin Munro
Middle East Studies Center	Dr. Zeina Schlenoff
Karst Environmental Center	Dr. Bill Hu
Center for Security & Assurance in IT (C-SAIT)	Dr. Michael Burmester
Center for Genomics & Personalized Medicine (Joint with College of Medicine)	Dr. Daniel Vera
College of Business	
Real Estate Research Center	Dr. Dean Gatzlaff
	D. D D

Dr. Patricia Born Center for Insurance Research Human Resource Management Center Dr. Pamela Perrewe International Center for Hospitality Research & Development Dr. Woo G. Kim Mr. Jeffery Horton Institute for Applied Business Research Dr. F. Randy Blass Jim Moran Institute for Global Entrepreneurship

Institutes & Research Centers

INSTITUTE OR CENTER DIRECTOR(S) College of Business (continued) Carl DeSantis Center for Executive Management Education Dr. Frederick Bonney The Florida Catastrophic Storm Risk Management Center Dr. Lorilee Medders College of Communication and Information Communication Research Center Dr. Jay Rayburn L.L. Schendel Speech & Hearing Clinic Dr. Lisa Scott Center for Hispanic Marketing Communication Dr. Sindy Chapa FSU Project Management Center Dr. John DuBard Institute for Intercultural Communication & Research (with Student Affairs) Drs. Stephen McDowell & Cvnthia Green Communication & Early Childhood Research & Practice Center Dr. Juliann Woods Information Use Management & Policy Institute Dr. Charles McClure Dr. Gregory Riccardi Institute for Digital Information & Scientific Communication College of Criminology and Criminal Justice Center for Criminology & Public Policy Research Dr. Thomas Blomberg College of Education Center for the Study of Technology in Counseling & Career Development Dr. James Sampson Hardee Center on Leadership & Values Dr. Mary Coburn Center for Sport, Health & Equitable Development Dr. Joshua I. Newman Center for Education Research in Mathematics, Engineering & Science Dr. Sherry Southerland Center for Postsecondary Success Dr. Shouping Hu FAMU-FSU College of Engineering Center for Intelligent Systems, Control & Robotics Dr. Emmanuel Collins High Performance Materials Institute Dr. Richard Liang Energy & Sustainability Center Dr. Anjaneyulu Krothapalli Florida Center for Advanced Aero-Propulsion Dr. Farrukh Alvi Aeropropulsion, Mechatronics & Energy Center Dr. Chiang Shih Center for Accessibility & Safety for an Aging Population Dr. John Sobanjo Center for Transportation & Public Safety Dr. Lisa Spainhour College of Fine Arts Maggie Allesee National Center for Choreography Ms. Carla Peterson Themed Experience Institute Dr. Peter Weishar College of Human Sciences Center for Couple & Family Therapy Dr. Kristen Greene Center for Retail, Merchandising & Product Development Ms. Ann Langston Florida State University Family Institute Dr. Frank Fincham Center for Advancing Exercise & Nutrition Research on Aging Dr. Bahram Arimandi Institute of Sports Sciences & Medicine (Joint with the College of Medicine) Dr. Mike Ormsbee Center on Better Health & Life for Underserved Populations (with ISPA) Dr. Penny Ralston College of Law Center for Innovative Collaboration in Medicine and Law (Joint Center with Dr. Marshall Kapp the College of Medicine) College of Medicine Center for Underrepresented Minorities in Academic Medicine Drs. José Rodríguez & Kendall Campbell Center of Excellence for Patient Safety Dr. Leslie Beitsch Dr. Gail Bellamy

Florida Blue Center for Rural Health Research & Policy

Center on Medicine & Public Health

Autism Institute Center on Global Health

Center for Innovative Collaboration in Medicine & Law

(Joint Center with the College of Law)

Dr. Leslie Beitsch

Dr. Amy Wetherby

Dr. Marshall Kapp

Dr. Daniel Van Durme

Institutes & Research Centers

INSTITUTE OR CENTER DIRECTOR(S) College of Medicine (continued) Institute of Sports Sciences & Medicine (Joint Center with the College of Dr. Mike Ormsbee Human Sciences) Center for Genomics & Personalized Medicine (Joint Center with Dr. Daniel Vera the College of Arts & Sciences) Center for Behavioral Health Integration Dr. Heather Flynn Center for Brain Repair Dr. Pradeep Bhide Center for Child Stress & Health Dr. Elena Reyes College of Music Center for Music Research Dr. John Geringer Dr. Denise Von Glahn Center for Music of the Americas Institute for Infant & Child Medical Music Therapy Dr. Jayne Standley College of Nursing Tallahassee Memorial HealthCare Center for Research & Evidence Based Practice Dr. Eileen Cormier College of Social Sciences and Public Policy Pepper Institute on Aging & Public Policy Dr. Anne Barrett Center for Demography & Population Health Dr. Karin Brewster DeVoe L. Moore Center for the Study of Critical Issues in Economic Policy & Government Dr. Samuel Staley Center for the Study of Democratic Performance Dr. William Berry Claude Pepper Center Dr. Larry Polivka Florida Center for Public Management Dr. Ben Green Florida Public Affairs Center/Center for Disaster Risk Policy Dr. David Merrick Gus A. Stavros Center for the Advancement of Free Enterprise & Economic Education Dr. James Gwartney LeRoy Collins Institute Dr. Carol Weissert Center for Civic & Nonprofit Leadership Dr. Ralph Brower L. Charles Hilton Center for the Study of Economic Prosperity & Individual Opportunity Dr. Shawn Kantor College of Social Work Institute for Social Work Research Dr. Nicholas Mazza Institute for Family Violence Studies Dr. Karen Oehme Trinity Institute for the Addictions Dr. Nicholas Mazza Florida Child Welfare Institute Dr. Patricia Babcock **International Programs** Florida-Costa Rica Linkage Institute (FLORICA) Ms. Gisela Fisher Provost, Office of the Institute for Successful Longevity Dr. Neil Charness Research, Office of the Vice President for Center for Advanced Power Systems Dr. Roger McGinnis, Sr. Institute for Energy Systems, Economics & Sustainability Dr. Dave Cartes Future Fuels Institute Dr. Ryan Rodgers Florida Climate Institute (Joint Center with the University of Florida) Dr. Eric Chassignet Health Equity Research Institute Dr. Penny Ralston Student Affairs, Office of the Vice President for Florida Center for Interactive Media Mr. Mike Ferguson Institute for Intercultural Communication & Research (Joint Center Drs. Stephen McDowell & Cynthia Green with the College of Communication & Information)

Source: Office of the Provost and Executive Vice President for Academic Affairs and the Office of Planning and Programs

Florida State University Buildings - Some Facts

BUILDINGS OF FLORIDA STATE UNIVERSITY SOME HISTORY, SOME FACTS, SOME DESCRIPTIONS

Many buildings on campus remain today from the pre-Florida State University era; however, none are still standing from the nineteenth century. The current university is built from a core of buildings that remain from the years of the Florida State College for Women. The oldest building on campus, Bryan Hall, was built during the days of the Florida Female College, immediately prior to the FSCW designation.

BRYAN HALL

Bryan Hall, the oldest existing structure on the Florida State University campus, was originally built in 1908 and named in honor of United States Senator William James Bryan. The building served as a residence hall until 1969 when a fire in the Westcott Building forced administrators to seek office space in Bryan Hall. Although some offices later returned to Westcott, others remained until the construction of the University Center made the hall available for restoration as a residence hall. The two-year renovation project was completed in January 1997 and the building was opened again as a residence hall in August 1997.

WESTCOTT BUILDING

The Westcott Building and Westcott Auditorium were constructed in 1909 and occupied in 1911. Westcott was known as the Administration Building until 1936 when it was officially named the James D. Westcott, Jr. Memorial Building by the Board of Control, the governing body of higher education in Florida at the time. James D. Westcott, Jr. was born in Tallahassee in 1893 and served the State of Florida as Attorney General and as a Supreme Court Justice. The Westcott Building burned in 1969 and when it was renovated, the fourth floor, previously an attic, was added as regular office space. In 1971, the Westcott Auditorium was named the Ruby Diamond Auditorium after Miss Ruby Diamond who attended Florida State College for Women and later became a benefactor of the University. In 2008, the auditorium was closed for renovation. It reopened in October of 2010 as the Ruby Diamond Concert Hall.

REYNOLDS HALL

Reynolds Hall was constructed in 1913 and named for Melissa E. Cochrane Reynolds, the first Lady Principal of The Florida State College for Women. Reynolds Hall was one of five historic residence halls to be renovated in a multi-million dollar project. During the renovation, the historical and esthetic value of the building was preserved, in addition to providing up-to-date comfort and safety for students. Reynolds reopened in 1996 as a residence hall.

WILLIAM JOHNSTON BUILDING

Constructed in 1913, for over 60 years this building was known as the Dining Hall. When first constructed, it housed all the food operations including a bakery, creamery, and cannery. The eastern portion of the building, called the Suwannee Arcade, was the informal dining facility, while the western portion of the building contained two grand formal dining rooms with the President's private dining area above and between. At one time, all the dormitories and the infirmary were connected to the dining hall by a series of arcades, making it possible for students to reach the dining facilities and avoid any inclement weather. The Suwannee Arcade was restored and reopened in Spring 2006 as a student dining facility. The west wing of the Johnston Building was renovated and reopened in fall 2011. The building was named in the early 1980s for William H. Johnston.

BROWARD HALL

Broward Hall was constructed in 1917 and is one of the oldest residence halls on campus. It was named for Napoleon Bonaparte Broward, the 19th governor of Florida from 1905 to 1909, during whose term the Buckman Act reorganized higher education in the state and designated the Tallahassee school as the Florida State College for Women. Broward Hall was reopened in August 1998 as a coeducational hall after being closed for two years of renovation.

FRANCIS EPPES HALL

This building was constructed in 1918 and is one of the last remaining classroom buildings on campus from the pre-FSU era. After serving as the home to Education programs for its early years, it was known simply as the Psychology Building until the university's sesquicentennial celebration in 2001, when it was named in honor of Francis Eppes. Eppes, a seven-term Tallahassee mayor and grandson of U.S. President Thomas Jefferson, led the effort to locate the Seminary West of the Suwannee River, the forerunner of FSU, in Tallahassee. Once the school opened, Eppes served 11 years on the school's board of directors, including eight years as president of the board. In 2008, the Psychology Department moved to its new building on the west side of campus. Eppes Hall was fully renovated in 2012 and became the home to the College of Criminology and Criminal Justice in 2013.

REGIONAL REHABILITATION CENTER

This building was originally constructed in 1919 as the College Infirmary. As the College and Tallahassee grew, its role changed from student hospital to campus clinic, and is remembered as the Clinic Building. In 1966, a new student health center was built and the Clinic was given to various departments for use as office space. In the mid-1970s, the building was renovated, and the back half of the building, with its connecting arcade, was demolished. In June of 2012, the Regional Rehabilitation Center was demolished and was replaced in the fall of 2013 by the Honors, Scholars, and Fellows House.

Florida State University Buildings - Some Facts

JENNIE MURPHREE HALL

This building was constructed in 1921 and was a women's dormitory until 2015. The hall was named for Mrs. Jennie Murphree, a native of Tallahassee and the wife of Albert A. Murphree, the first president of Florida Female College. Today, the beauty of the Jacobean Revival architecture remains intact while the interior boasts state-of-the-art systems. The building was renovated in 1993, and became coeducational in 2015.

DODD HALL

Dodd Hall was constructed in 1923. It was the library for FSCW and then FSU until 1956 when a new modern library was constructed. It is named for William George Dodd who joined the faculty of Florida State College for Women in 1910, became the head of the Department of English and went on to serve as the Dean of the College of Arts and Sciences for Florida State University. In 1982 the main library portion of the building was renovated and named the Pepper Library in honor of Claude and Mildred Pepper. The library has since been relocated to the Claude Pepper Center, and replaced by the Werkmeister Reading Room. In 1993, the Dodd Hall Auditorium was added to the building. Inscribed over the entrance to Dodd Hall in gold letters is "The Half of Knowledge, is to Know Where to Find Knowledge."

GILCHRIST HALL

Gilchrist Hall was constructed in 1925 and named after Albert Waller Gilchrist, the 20th governor of Florida, who gave unwavering support to the Florida State College for Women as a state agency. Its gabled terra cotta roof, Gothic stonework and gently curved entrance clearly recall medieval monastic architecture. This collection is reflected in the hall's main lounge, which features an intricately carved fireplace, dark multi-toned tile flooring and grapevine motif doorway moldings. In August, 1998, Gilchrist reopened as a coeducational hall, after being closed for two years of renovation.

WILLIAMS BUILDING

This building was constructed in 1926. It was known as the History Building until 1963 when it was named in honor of Arthur Williams. Dr. Williams, historian and Bible scholar, was the only vice president that Florida State College for Women ever had. Conradi Auditorium, located in a wing of this building, is named for Augusta Conradi, wife of Dr. Edward Conradi who served as President of Florida State College for Women for 32 years. In 2001, extensive renovation of the Williams Building was completed. While the renovation resolved many of the building's notable design quirks, its historical appearance was maintained.

MONTGOMERY GYM

This building, constructed in 1938 as the physical education facility of Florida State College for Women, contains a heated indoor swimming pool, basketball court, and at the time of its completion, a bowling alley. The facility has been the home of the synchronized swimming team, The Tarpons, since its beginning. The bowling alley no longer exists but the pool, renovated in the mid-1980s, still is in operation. The building was named for Dr. Katherine Williams Montgomery, Miss Katie, as she was known to all, a 1918 graduate of FSCW. In 1920 she became an instructor of Physical Education at the College and in 1923 was named director of Physical Education. Dr. Montgomery died on October 1, 1958-the day she was to have retired officially from her duties at the Florida State University. In early 2004, major renovations to Montgomery Gym were completed.

LONGMIRE BUILDING

This building was constructed in 1938 and was known for many years as the Alumni Building. It was originally constructed as a dormitory/hotel for visitors and returning alumni. The building had a working kitchen in the basement, with a large dining room and small parlor. The large dining room and parlor were used as reception rooms by the Alumni Association. The building was named for Miss Rowena Longmire. Miss Longmire was an English professor and also served as faculty advisor to the Alumni Association of FSCW, and in 1917 was president of the Alumni Association.

LANDIS HALL

Landis Hall was completed in 1939 and was originally designated as a Seniors Hall. The building later became a coed facility. Landis Hall was named for Cary D. Landis, who was an Attorney General during the 1930s. The dormitory was renovated and reopened in fall 2006. Landis Hall sits at the south end of the courtyard known as Landis Green, with Strozier Library situated at the other end. Landis Hall is home to the FSU Honors Community. To celebrate Heritage Day in 2005, the Landis Green Legacy Fountain was unveiled. The fountain commemorates the history of the university with three sculptures representing the era between 1915-1947 and three depicting present day life on campus.

Source: Special reports; University Housing Office; Physical Plant Office

Online Resources: The University Housing Office's website can be accessed online at: www.housing.fsu.edu

FSU Facilities Design and Construction can be accessed online at: www.facilities.fsu.edu/FDC

FSU Buildings - Gross Square Feet and Number of Rooms

This listing of buildings contains all buildings owned or leased by Florida State University as of July 2016.

Code	Building Name	Sq. Ft.	Rms	Code	Building Name	Sq. Ft.	Rms	Code	Building Name	Sq. Ft. I	Rms
Site 1	- Main Campus	11,633,268 2	8,955	0121	Harpe/Johnson Building	20,073	61	0476	State Storage Warehouse	16,800	21
0001	Westcott Building	152,255	653	0122	Track Press Box - Bleachers	544	2	0478	Master Craftsman Studio	6,698	22
0002	Diffenbaugh Building	97,435	332	0132	Tully Gym	131,193	179	0480	Old Motor Pool Gas Pumps Cover	1,000	1
0003	Williams Building	68,106	281	0134	Strozier Library	229,571	451	0485	Bus Stop - Stadium Dr	250	1
0004	Dodd Hall	50,052	237	0135	Sandels Building	66,749	260	0486	M.L.Track Restrooms	2,113	5
0005	Eppes Hall	29,982	151	0141	Starbucks	1,456	8	0488	West Dining Facility	19,097	34
0006	Kellogg Research Building	46,255	228	0146	Kasha Laboratory	51,570	184	0490	Warehouse 3	12,300	14
0007	Fine Arts Building	115,183	263	0193	Oglesby Union - Crenshaw Bldg.	12,580	18	0491	Warehouse 4	7,000	
0008	Bellamy Building	158,612	694	0194	Oglesby Union - Activities	41,749	166	0494	Ridgeway Building		
0009	Biomedical Research Facility	66,678	208	0195	Oglesby Union - Moore Aud.	8,688	27	0495	Ragans Hall 1 (A)	52,358	
0010	Turnbull Conference Center	73,217	146	0196	Oglesby Union - Davis Building	64,368	112	0496	Ragans Hall 2 (B)	47,832	
0011	Shaw Telecommunications	24,028	119	0199	Post Office Building - Union	26,556	79	0497	Ragans Hall 3 (C)	51,410	
0012	Murphree Hall	65,797	284	0202	Law-Hobby-Harrison/Cawthon	2,900	12	0498	Ragans Hall 4 (D)	52,358	
0013	Reynolds Hall	71,740 34,786	252 141	0203	Law - Caldwell (V. Gr.)	4,426	24 25	0499	Heritage Tower	10.921	1 85
0014 0015	Bryan Hall Broward Hall	35,468	150	0204	Law - Damon (V. Gr.)	3,256	23	0615	Northwood Mall	10,821	1
	Gilchrist Hall	61,148	208	0205	Law - Ausley (V. Gr.)	3,242	1	0622	B. Allen Residence		1
0016 0017		175,735	417	0220	Bus Stop - Northside Acad.Way	62	1,021	0625	Circus Tent Reskethell Training Facility	50 500	_
0017	Johnston Building Shores Building	54,016	157	0223 0224	University Center - Bldg. A	227,472 83,470	336	0819	Basketball Training Facility	59,588 1,601	6
0019	Dirac Library	99,755	349	0224	University Center - Bldg. B	243,276	836	0833 0945	2010:103- Varsity Plaza		
0020	Rovetta - Building A	59,642	218	0223	University Center - Bldg. C University Center - Bldg. D	228,603	568	0943	Stadium Place - Training Ctr. 2010:104-Anthropology	15,070	
0025	Montgomery	94,440	238	0220	Central Util. Plant Storage	150	1	4000	Cage Wash Facility		33
0025	Leach Center	131,501	173	0237	C.U.P. Fuel Pump Building	50	1	4000	COM – Thrasher Bldg (Med Sch)	155,913	
0028	Thagard Building	35,088	251	0240	Marching Chiefs Tower & Field	11	1	4002	COM – Research Building	132,302	
0030	Central Utilities Plant	23,223	45	0249	Zone 3 Maintenance	1,613	14	4003	COM - Auditorium	10,877	
0032	Law - Roberts Hall	66,564	161	0254	Sports Clubs Fields Facility	2,811	9	4004	Psychology Dept. Building	176,760	
0033	Satellite Utilities Plant No.1	6,006	2	0255	Westcott Welcome Center	279	3	4005	Psychology Dept. Auditorium	6,613	
0035	Hoffman Teaching Lab	79,365	127	0258	Gate Control Booth - Univ. Ctr	360	1	4006	Parking Garage #3	513,030	
0036	Rogers Building - OSB	54,574	260	0260	Askew Building (Student Life)	52,500	229	4007	King Life Sciences Building	179,969	
0037	Fisher Lecture Hall	12,298	41	0264	Modern Languages	1,613	18	4008	Chemical Sciences Laboratories	161,428	
0038	Dittmer Chemistry Lab	146,487	605	0292	Flammable Storage	253	1	4009	Huge Classroom Building	107,938	
0039	Biology Unit I	81,096	304	0293	Hazardous Waste Facility	2,322	5	4011	Dunlap Success Center	47,250	
0040	Duxbury Hall- Nursing	61,271	205	0294	Hecht House	17,115	88	4012	President's House	13,000	
0041	Keen Building	80,918	258	0375	Bus Stop - Academic Way	240	1	4013	Satellite Utilities Plant No.2	7,600	2
0042	Collins Research Building	62,933	136	0377	U.C. Parking Toll Booth	126	1	4014	Parking Garage #4	367,763	33
0044	Rogers Hall	67,964	448	0378	Parking Garage #2	325,500	23	4016	President's Storage	1,159	
0045	Richards Building	25,074	48	0379	Student Services Building	57,588	191	4020	Wildwood Hall South (1)		29
0046	Salley Hall	117,566	685	0385	Stiles/Smith Team Bldg.	18,295	74	4021	Wildwood Hall North (2)	77,754	21
0047	Law - Library	52,761	100	0386	W.S./S. Concessions	677	3	4022	Traditions Hall	118,000	65
0048	Law - Rotunda	21,810	58	0387	W.S./S. Restrooms	1,023	2	4023	DeGraff Hall East	78,399	25
0049	Dodd Lecture Hall	10,560	28	0388	W.S./S. Ticket/Security Bldg	357	2	4024	DeGraff Hall West	77,859	21
0050	Stone Building	136,194	460	0389	Women's Softball Batting Cage	8,000	8	4025	Parking Garage #5	362,836	34
0051	Oglesby Union - Turner Bldg		184	0390	Women's Soccer Pressbox/Seats	772	6	4027	Alpha Delta Pi Pavilion	477	1
0052	Rovetta Building B	70,947	225	0391	Women's Softball/Pressbox	772	6	4028	Parking Garage #6	392,494	73
0054	Housewright Music Building	101,401	286	0392	Women's Softball Home Dugout	504	2	4029	Honors, Scholars & Fellows	40,537	
0055	Carothers Hall	70,398	297	0393	Women's Softball Visit. Dugout	504	2		Health & Wellness Center	178,133	
	Pepper Building	38,500	120	0394	Stavros Center	5,507	39	4031	Global & Multicultural Center	43,000	158
0070	Parking Garage - Woodward	352,920	142	0431	Mendenhall Annex	1,165	9	4033	Child Development Center	6,351	
0072	Longmire Building	44,712	167	0433	Black Student Union	1,871	19	4040	Law School Advocacy Center	54,750	
0074	Landis Hall	107,444	399	0435	Bus Stop - Chieftain Way	240	1	4041	Warren Building	45,717	
0075	McCollum Hall	74,500	465	0436	Theatre (Fine Arts) Annex	16,355	78	4061	Deviney Hall	70,000	932
0076	Tanner Hall	26,672	103	0437	E.A.P. Facility	3,277	36	4070	Chieftan Green Apartments	4 472	4
0077	Mendenhall Building A	75,115	199	0438	Art Teaching Labs	6,504	24	4076	Tanner Equipment Shed	1,473	1
0078	Mendenhall Building B	18,032	38	0443	Marriage And Family Clinic	2,248	17	4077	Maintenance Gas Pumps	320	1
0079	Speicher Tennis Center	11,996	29	0445	Aramark Offices	3,277	31	4078	Maintenance Shed 1	144	1
0085	Cawthon Hall	93,281	324	0454	Library Technology Services	15,000	21	4079	Maintenance Shed 2	121	1
0086	Pearl Tyner Welcome Center	7,044	32	0455	Library Tech Stacks	3,520	1	4080	Maintenance Shed 3	100	1
0089 0091	Kuersteiner Music Building	94,787 . 20,438	403 107	0456	Howser Ticket & Concession Howser Batting Tunnel	2,700 8,900	17 1	4088	Civic Ctr. Bat House	16 93,092	27
	Mcintosh Track & Field Bldg.	433,088	330	0457	8		3	4090	Indoor Practice Facility Practice Fields Tower	36	1
0100	Campbell Stadium			0458	Howser Grounds Maintenance	1,469		4091			
0102	Smith Hall	104,789 42,900	423 118	0459	Howser North Gate	206	1 74	4104	Psy-Com Utility Bldg.	600 2 888	1
0113 0114	Carraway Building Engineering Lab Building	9,442	36	0465	Alumni Center Facility EDLE Mail Facility	31,700 9,825	74 1	4114	Kemper Lab Tent Trailer	2,888 400	14 1
0114	Howser Stadium	32,425	88	0467	FDLE Mail Facility	4,588		4117		400	1
0115	Love Building	97,136	388	0468 0469	Campus Services Bldg. Postal Services	14,638	14 24	4130 4190	Wellness Parking Gatehouse Vending Hut - Union	320	2
0117	Haskin Circus Complex	5,871	15	0469	The Lab - Building A	5,512	20	4190	Vending Hut - Chieftain Way	320	1
0117	Track Storage & Rest Rooms	1,200	8	0470	The Lab - Building B	2,720	7	4191	Vending Hut - Salley	320	1
0120	Then ownage & rest Rooms	1,200	U	UT/1	The Lab - Dunding D	4,140	,	7174	· chang i rut - bancy	340	1

FSU Buildings - Gross Square Feet and Number of Rooms

Code	Building Name	Sq. Ft.	Rms	Code	Building Name	Sq. Ft.	Rms	Code	Building Name	Sq. Ft.	Rms
4193	Kiosk – Murphree & Call	2	1	7018	Rez - Pavilion 2	100	1	9022	Ringling-Facilities Admin.	2,500	12
4223	Garnet-N-Go	1,749	1	7019	Rez - Chickee	50	1	9023	Ringling-Pumphouse #3	56	1
4225	Bus Stop - University Center	749	1	7020	Rez - Pavilion 3	50	1	9024	Ringling-Bolger Playspace 3-LV	300	2
4240	Band Practice Storage	2,381	3	7021	Rez - Garage 2	120	1	9025	Ringling-Bolger Playspace TP	100	1
4241	Campus Garden Shed	64 140	1	Site 8	- Southwest Campus	317,083	619	Site 10	– PC Branch Campus	212,082	571
4249	Zone 3 Maintenance Storage	140 100	1 1	0018	Public Broadcast Center	56,574	169	1	P.C Tractor Storage	240	1
4385 4446	Soccer Storage Facility Westside Courts Pavilion	1,574	4	0056	Opera Scene Shop	6,100	6	1005	P.C Barron Bldg.	27,600	88
4501	Recycling Ctr Bldg. 1	19,328	8	0058	Golf Course - Driving Range	144	1	1006	P.C Faculty Bldg. (B North)	9,681	52
4502	Recycling Ctr Bldg. 2	4,794	27	0059	Golf Course - Restroom	120	2	1007	P.C Tech Bldg (B South)	27,741	54
4503	Recycling Ctr Bldg. 3	2,947	8	0061	Storage Bldg Mag Lab	4,981	2	1008	P.C Bay Building (Bldg. C)	13,340	25
4504	Recycling Ctr Bldg. 4	4,949	11	0062	Middleton Golf Center	30,326	94	1009	P.C Auditorium	4,716	18
4546	Tucker (Civic) Center	566,122	685	0063	Golf Course - Maintenance	4,500	9	1010	P.C WFSG-TV Trans. Bldg	1,600	4
4984	Old Hatties Upholstery	11,428	1	0064	Farm - Theater Scene Storage	4,910	6		P.C Bland Conference Center	3,550	10
4985	Osceola Duplex – Dunwoody	1,938	1	0065	Farm - Radiation Storage	5,136	1	1014	Administrative Services Center	18,250	70
				0066	Farm - Lab Animal Resources	5,631	18		Holley Academic Center	105,364	249 7
Site 2	- FSU Ball Marine Laboratory	27,716	150	0067	Farm - Storage Bldg.	1,517	1	1016	Autism Center (PC) Lease		/
0262	Marine Lab-Grads/Gift Shop	1,327	12	0068	Farm - Animal Pen	2,461	1	Site 12	2 – Bellevue		
0405	Marine Lab-Guest House	1,597	17	0088	Nursery - Grounds Greenhouse		1	4500	Carnaghi Arts Building	110,000	292
0406	Marine Lab-ADP/Boating	2,509	10	0154	Alumni VII	12,114	49	Site 17	- FAMU/FSU Engineering	220,163	584
0407	Marine Lab-Classroom/Lab	2,548	9	0169 0170	Alumni Vl Child Devlop. Ctr. Alumni Vl Maint. Shed	6,436 1,954	26 2		FAMU/FSU Engin. Bldg. B	98,004	272
0408	Marine Lab-Main Lab Building	6,013	29	0295	Warehouse - Property Records 1		12		FAMU/FSU Engin. Bldg. A	122,159	312
0409	Marine Lab-North Dorm	728	8	0297	Warehouse - Property Records 2		2		0 0		2 412
0410	Marine Lab-South Dorm	728	8	0298	Warehouse - Housing Storage 1	7,200	8		3 – Innovation Park Mag Lab - General Science	899,535	2,413
0411 0412	Marine Lab-Well (Pump) House Marine Lab-Electrical Vault	84 256	1 1	0300	Warehouse - Housing Storage 2	7,740	1	0022 0069	Mag Lab - General Science Mag Lab - OPMD (Utilities)	220,966 77,417	545 86
0412	Marine Lab-Greenhouse North	1,440	1	0329	Alumni VI Infant Day Care	896	6	0269	Mag Lab - NMR Building	37,906	78
0442	Marine Lab-Greenhouse South	1,440	1	0330	Alumni Vl Toddler Day Care	1,792	17	0380	NW Regional Data Center	21,408	47
0462	Marine Lab-Admin Building	5,700	33	0364	Nursery - Screened Greenhouse	1,822	2		I.P Sliger (Bernard F.) #1	38,380	145
2200	Marine Lab-Fuel Pump Canopy	240	1	0365	Nursery - Plant Storage	3,440	2		I.P Morgan (Herb) #2	34,380	110
2201	Marine Lab-Sat Storage	80	1	0368	Nursery - Wireshed Storage	100	1		I.P Johnson (Robert M.)	42,099	131
2202	Marine Lab-Carpenter Shop	420	1	0370	Warehouse - Weatherly Facility	4,080	3	1	I.P Shaw (Frank) Building	40,000	123
2203	Marine Lab-Flammable Storage	112	1	0371	Nursery Carport	100	1	0824	Research Foundation Bldg. A	85,000	295
2204	Marine Lab-Hughes Storage	80	1	0373	Golf Course - Practice Lab	1,808	6	0825	Research Foundation Bldg. B	85,000	404
2205	Marine Lab-Thistle Storage	80	1	0382	Nursery Bldg 1 – Trailer	390	3	0826	CAPS Dielectrics Lab	1,200	3
2206	Marine Lab-Security	80	1	0383	Nursery Bldg 2 – Purple	96	1	0827	CAPS Medium Voltage Lab	3,948	1
2207	Marine Lab-Storage Stats Prog	64	1	0384	Nursery Bldg 3 – Tools	100	1	0849	CAPS High-Bay Lab	4,805	2
2208	Marine Lab-Dock Storage South	90	1	0395 0434	Nursery Bldg 4 - Fertilizer Nursery - Office Building	50 840	1 5	0854	Materials Research Building	61,689	121
2209	Marine Lab-Storage Stallings	64	1	0494	Warehouse - Business Services	8,055	11	0855	AME Bldg (Research #4)	61,881	128
2210	Marine Lab-Storage Maintenance	80	1 1	0493	Warehouse - Controller	6,690	1	0856	AME Utilities Building AME Storage Building	3,360 240	8 1
2211 2212	Marine Lab-Storage Callinectes Marine Lab-Storage Grubbs	64 80	1	8001	IM Fields Control Bldg.	6,341	22	0857 0860	Technology Services Building	79,856	180
2212	Marine Lab-Storage Seawater	64	1	8002	IM Fields Maintenance Bldg.	5,200	15	0974	Center Prevention - Lease	77,030	5
2214	Marine Lab-Herrnkind House	1,000	1	8003	IM Fields Softball Control	1,219	21				3
2215	Marine Lab- Faculty Storage	748	5	8004	IM Fields Rec Sportsplex Bldg	7,510	25		- Gadsden County (Critchfiel	,	
	, 8			8008	Morcom Aquatics Center	8,510	38	0466	Critchfield Hall (Recording)	14,400	54
Site 4	- Alligator Point	2,205	12	8009	Morcom Aquatics Mech. Bldg	2,622	6	Site 26	6 – Immokalee		
0101	Alligator Pt Pres. Cottage	2,205	12	8010	Multi-Purpose Education Fac.	79,118	15	2600	Collier (Immokalee) Clinic	42,706	71
				8018	WFSU-TV Transmitter Bldg	521	1	Site 34	4 – Commonwealth Blvd	50,867	196
Site 5	- Mission Road Station	20,498	49	8060	Golf Course - Storage	93	1		FSURF Entrepreneurial Building		87
0230	Mission Road - New Greenhouse	5,082	4	8061	Golf Course - Fuel Storage	66	1		FSU Research Complex	18,938	109
0366	Mission Road - Greenhouse	5,226	3	8062	Golf Course - Fertilizer Storage	66 64	1		•		
0367	Mission Road - Main House	10,190	42	8088	Nursery Bat House	04	1		O Capitol Center	119,992	404
				Site 9	- Sarasota (Ringling Museum)	595,551	1,017	1	C.C Winchester Bldg.	31,284	113
	- FSU Reservation	25,787	85	0450	Ctr. For The Performing Arts	134,089	367	4043 4044	C.C Bloxham Annex A C.C Bloxham Annex B	6,405	38
0277	Rez Gate House	240	1	9001	Ringling-Art Museum	129,742	145	4044	C.C Bloxham Annex C	3,405 4,624	31 31
0278	Rez Admin. Office - Cabin 1	1,680	11	9002	Ringling-Ca d'Zan	30,691	167	4046	C.C Firestone Bldg	44,555	119
0279 0280	Cabin #6 - Storage	609	1	9003	Ringling-Circus Museum	53,824	47	4047	C.C Firestone Annex	22,877	33
0280	Rez Staff Residence - Cabin 3	1,680 2,658	12 16	9004	Ringling-Grounds Bldg.	5,181	12	4048	C.C Firestone Utilities	450	2
0281	Rez Waterfront & Operations Rez Conference Ctr Cabin 4	4,427	11	9005	Ringling-Caretaker's House	1,743	13		C.C Chapman Bldg	6,392	37
0282	Rez Dock Cover	963	1	9006	Ringling-North Gatehouse	375	3		1 0	,- · -	
0284	Rez Recreation Building	4,427	10	9007	Ringling-Pumphouse	639	1	All O	han Citaa	452 242	1 0/1
0285	Rez Staff Residence - Cabin 5	1,200	1	9010	Ringling-West Wing	44,353	113	All Ot	her Sites	453,243	1,861
0286	Rez Dorm - Cabin 6	1,767	5	9011	Ringling-Banyan Cafe	5,298	1	1			
0287	Rez Dorm - Cabin 7	1,767	6	9014 9018	Ringling-Pumphouse #2 Ringling-Utilities Plant	143 2,629	1 8	Unive	rsity Total Square Feet	14,6	51,523
0288	Rez Boat House	1,640	3	9018	Ringling-Utilities Plant Ringling-Visitor's Pavilion	50,306	137		rsity Total Rooms		37,371
0289	Rez Storage - Cabin 7	609	1	9019	Ringling-Tibbals Learning Ctr.	60,582	90	6	ECH E TV		
7016	Rez - Pavilion 1	200	1	9021	Ringling-Johnson-Blalock Ct.	73,000	138		e: FSU Facilities Department e: http://www.facilities.fsu.ec	1.,	
7017	Rez - Large Pole Shed	1,600	1						с. 1114.// www.1acmues.isu.et		

Net Assignable Square Footage (NASF) by College

An assignable classification is determined by functionally usable space. The standards for the categories listed are used by the Florida Board of Governors based on federal room classification standards (the Facilities Inventory and Classification Manual maintained by the National Center for Education Statistics). The table does not include residential halls.

		Class	Open	Research		Office &
College / Department	<u>Classrooms</u>	<u>Labs</u>	<u>Labs</u>	<u>Labs</u>	<u>Study</u>	<u>Conference</u>
College of Arts & Sciences	22,582	61,010	16,385	377,814	13,516	333,241
College of Business	162	1,225	5,786	0	998	43,335
College of Communication & Information	737	1,779	3,854	4,685	3,647	41,856
College of Criminology & Criminal Justice	4,349	0	667	0	0	11,676
College of Education	1,394	154	2,040	0	954	47,309
College of Engineering	7,278	25,758	15,074	22,489	7,137	41,916
College of Fine Arts	3,953	23,684	42,761	3,862	2,589	55,130
The Graduate School	0	0	0	0	0	3,070
College of Human Sciences	498	5,091	8,248	3,131	524	16,499
College of Law	1,034	310	1,471	0	30,204	41,802
College of Medicine	5,228	8,268	11,040	36,064	4,263	61,531
College of Motion Picture Arts	240	8,855	4,594	2,545	832	8,467
College of Music	1,797	5,894	12,135	3,083	12,541	18,644
College of Nursing	16,861	4,515	500	355	3,302	10,423
College of Social Sciences & Public Policy	0	1,712	1,720	0	956	35,644
College of Social Work	0	0	0	1,260	0	13,421
Centralized or General Purpose Classrooms	291,141	141,962	1,935	6,622	5,227	37,761
University Libraries	753	0	3,242	347	194,615	12,846
Athletics	0	0	1,780	217	0	61,451
Student Union/Center	0	0	1,461	0	281	20,816
Total	358,007	290,217	134,693	462,474	281,586	916,838

	Special	General		Health	Total, all
College / Department	<u>Use</u>	<u>Use</u>	<u>Support</u>	<u>Care</u>	<u>Categories</u>
College of Arts & Sciences	23,489	9,869	3,324	0	861,230
College of Business	0	2,272	0	0	53,778
College of Communication & Information	4,483	124	0	0	61,165
College of Criminology & Criminal Justice	0	0	0	0	16,692
College of Education	5,533	871	0	0	58,255
College of Engineering	0	988	2,600	0	123,240
College of Fine Arts	0	19,669	10,000	0	161,648
The Graduate School	0	0	0	0	3,070
College of Human Sciences	852	1,367	0	0	36,210
College of Law	0	7,107	0	0	81,928
College of Medicine	8,807	2,987	0	9,153	147,341
College of Motion Picture Arts	0	0	0	0	25,533
College of Music	250	33,023	0	0	87,367
College of Nursing	0	1,754	0	0	37,710
College of Social Sciences & Public Policy	0	0	0	0	40,032
College of Social Work	1,083	0	0	0	15,764
Centralized or General Purpose Classrooms	74,423	62,695	0	0	621,766
University Libraries	179	1,266	0	0	213,248
Athletics	205,770	31,868	3,769	8,721	313,576
Student Union/Center	438	85,963	<u>4,175</u>	0	<u>113,134</u>
Total	325,307	261,823	23,868	17,874	3,072,687

Source: FSU Facilities Department

Florida State University Site and Acreage Holdings

Florida State University Sites

Site			Gross			
Code	County	Name of Site	Square Ft.	Buildings	Rooms	Acres
1	Leon	Main Campus	11,633,268	226	28,956	476.0
2	Franklin	FSU Ball Marine Laboratory	27,716	29	150	78.0
3	Leon	Cascade Lake	0	0	0	79.4
4	Franklin	Alligator Point	2,205	1	12	23.5
5	Leon	Mission Road Station	20,498	3	49	13.7
6	Leon	Plant Street	0	0	0	1.0
7	Leon	FSU Reservation	25,787	19	85	61.5
8	Leon	Southwest Campus	317,083	44	619	599.2
9	Sarasota	Sarasota (Ringling Museum)	595,551	19	1,259	56.9
10	Bay	Panama City Branch Campus	212,082	12	578	25.6
12	Leon	Belle Vue	110,000	1	292	15.3
13	Leon	Ridgeway	69,722	0	284	2.0
17	Leon	FAMU/FSU College of Engineering	220,163	2	584	22.2
18	Leon	Innovation Park	899,535	18	2,413	49.3
19	Gadsden	Gadsden County (Critchfield Hall)	14,400	1	54	2.0
20	Leon	Southwood (FSU Research School)	202,777	0	660	50.4
21	Leon	Kleman Plaza (Downtown)	38,632	2	99	0.0
22	Leon	Northwood Center	0	0	0	27.4
23	Leon	Heritage Grove	9,000	0	285	37.6
27	Leon	WFSU TV Tower	2,041	2	4	0.3
30	Non-Fla	Panama Canal Center	1,000	0	37	0.0
31	Non-Fla	Florence Center	1,000	0	1	0.0
32	Non-Fla	London Center	1,000	0	14	0.0
33	Non-Fla	Valencia Center	1,000	0	1	0.0
40	Leon	Capitol Center	119,992	8	404	6.6
41	Leon	Commonwealth Blvd. (NW Campus)	50,867	2	213	7.8
42	Leon	North Campus	26,498	1	116	5.0
51	Leon	Los Alamos National Laboratory	0	0	6	0.0
61	Volusia	Medicine – Daytona Beach	0	0	2	0.0
62	St. Lucie	Medicine – Fort Pierce	0	0	1	0.0
63	Orange	Medicine – Orlando Regional	0	0	1	0.0
64	Escambia	Medicine – Pensacola Regional	1,000	0	2	0.0
66	Leon	Medicine – Tallahassee	0	0	6	0.0
67	Collier	Immokalee	42,706	1	71	9.4
68	Jackson	Medicine – Marianna Rural	0	0	1	0.0
73	N/A	Roaming Classes	4,000	0	4	0.0
74	Leon	Tallahassee Memorial	<u>2,000</u>	0	53	0.0
		Total	14,651,523	<i>391</i>	<i>37,316</i>	1,650.1

Florida State University Sites by County

		Gross			
County	Site Codes	Square Ft.	Buildings	Rooms	Acres
Bay	10	212,082	12	578	25.6
Collier	67	42,706	1	71	9.4
Escambia	64	1,000	0	2	0.0
Franklin County	2, 4	29,921	30	162	101.5
Gadsden County	19	14,400	1	54	2.0
Leon County	1, 3, 5, 6, 7, 8, 12, 13, 17, 18, 20,				
•	21, 22, 23, 27, 40, 41, 42, 51, 66, 74	13,747,863	328	35,128	1,454.7
Sarasota County	9	595,551	19	1,259	56.9
Non-Florida and					
Various	30, 31, 32, 33, 61, 62, 63, 68, 73	8,000	0	<u>62</u>	0.0
Total All Locations		14,651,523	391	37,316	1,650.1

Source: University Space Management Systems as of July, 2016

Online Resource: The Florida State University Facilities' website can be accessed online at: www.facilities.fsu.edu

University Libraries

University Libraries provide collections, resources and services to enhance the learning, teaching, research, and service activities of the Florida State University. The Libraries' collections include over 4.0 million titles and the web site offers access to more than 1,064 databases and 119,385 electronic journals. Materials not available online or at the libraries may be requested through interlibrary loan or through the statewide UBorrow system, offering FSU faculty and students over 15 million books from 39 other state university and college libraries. The Library Express Delivery Service delivers books and articles to faculty, post-docs, graduate, teaching and research assistants on a daily basis.

With almost 2 million visitors each year, Strozier Library, FSU's largest library, is open 134 hours each week, providing around-the-clock research assistance and other services like free academic tutoring and a robust range of academic support throughout the day and late into the night. Students and faculty have a choice of learning spaces, from the Scholars Commons' quiet Reading Room to the 24-hour coffee shop to the buzz of the Undergraduate Commons. Library faculty offer classes and consultations to teach critical research and thinking skills reaching over 27,000 participants. Seven other campus libraries offer a many of the same services and resources, customized to complement the disciplines they serve. For distant learners and other off-campus library users, online research services are available, and the library staff offers outreach to residence halls and buildings across campus.

The FSU Libraries include 8 libraries on campus: the Robert Manning Strozier Library, Paul A. M. Dirac Science Library, Mildred and Claude Pepper Library, Warren Allen Music Library, Harold Goldstein Library and Information Studies Library, College of Law Library, College of Medicine Medical Library, and the College of Engineering Library. Library materials and services are also available at the FSU Panama City Campus, as well as International Programs study centers in London, Florence, and Panama, and a collection of art and related materials at the John and Mable Ringling Museum of Art in Sarasota, Florida.

	<u>2010-2011</u>	<u>2011-2012</u>	<u>2012-2013</u>	<u>2013-2014</u>	<u>2014-2015</u>
Library Collections					
Print Volumes in Libraries	2,306,836	2,313,532	2,327,396	2,442,180	2,818,724
E-books	360,776	361,489	376,227	393,863	1,244,589
Databases	771	778	887	1,047	1,064
Electronic Journals	72,825	80,758	86,570	95,299	119,385
Public Services					
Reference Transactions	219,881	154,270	136,219	79,187	89,755
Classes Taught	1,168	1,105	1,096	1,050	944
Library-Managed Tutoring Sessions	6,643	5,996	4,118	3,017	7,964
Financial Information					
Staff Salaries					
(including Student Assistants)	\$7,825,715	\$7,733,497	\$7,882,702	\$7,855,731	\$8,755,996
Expenditures for Books					
and Related Materials	\$10,152,290	\$9,087,686	\$8,909,355	\$9,440,934	\$9,445,719
Total Library Expenditures	\$18,626,493	\$17,483,496	\$17,507,305	\$17,931,468	\$18,919,092
Library Expenditure per Student	\$456.11	\$419.17	\$423.90	\$432.33	\$447.34
Library Expenditures as a Percentage					
of University Totals (% of E&G)	3.80%	3.80%	4.21%	3.46%	3.36%

Note: Includes figures for all university libraries.

Source: Strozier Library

Online Resource: The University Libraries' website can be accessed at: www.lib.fsu.edu

Center for Academic and Professional Development (CAPD)

The Center for Academic & Professional Development was established to extend the resources of the Florida State University. Housed in the Augustus B. Turnbull III Florida State Conference Center, the experienced CAPD staff support a variety of learning opportunities as they provide services to colleges, departments, and students on campus and online.

Professional Development and Test Preparation Courses

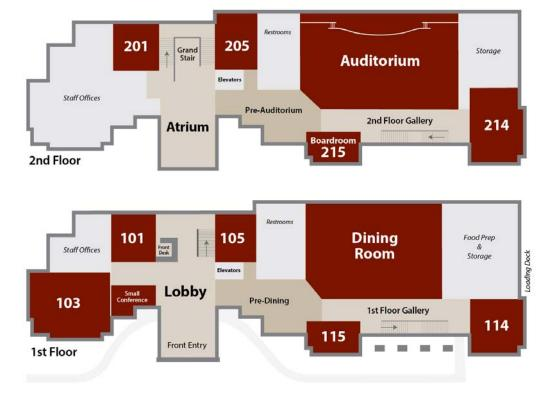
CAPD offers continuing education workshops and online courses that assist many professionals in maintaining their licenses or to stay competitive. These include courses in web design and development and a Certificate in Financial Planning, to provide the skills needed to be successful in today's work environment. The Center offers test prep courses for the GMAT, GRE and LSAT designed by a team of former standardized exam question writers and preparation experts to focus students on acceptance to graduate school.

Academic Programs

CAPD provides academic credit courses, including part-time degree and certificate programs, for the nontraditional student and continues to identify and develop new course offerings to support lifelong learners. Courses are offered on and off campus and online. Specialized courses and teacher institutes are held each summer, including the FSU Holocaust Institute for Educators, the Orff-Schulwerk Music Teacher Education Course, and the Art Therapy Program. CAPD also coordinates returning student scholarship for students 23 years of age or older and administers summer camps for college departments.

Conferencing

The Augustus B. Turnbull III Florida State Conference Center, located at 555 West Pensacola Street, adjacent to FSU's five-story St. Augustine parking garage, hosts small meetings to large international conferences. Center event coordinators assist clients with planning on-site events and registration for attendees. The three-story Jacobean style Center is approximately 47,000 square feet and has 11 meeting spaces, including a 350-seat auditorium, a 280-seat dining room (with catering kitchen), an elegant atrium, 7 breakout rooms, an executive boardroom, a business meeting room, a training room, a full service video studio, and administrative offices. The Conference Center provides the latest in technology infrastructure to support on-site and off-site event presentations. In addition, recording of events through live webcasts are converted to online learning materials for training purposes. To learn more, visit us at: http://learningforlife.fsu.edu.



Room	Inform	ation
Room Number	Square Feet	Seating (Theatre)
101	820	48
103	1,868	120
105	778	50
108	4,828	350
114	936	70
115	601	45
201	820	48
205	904	60
208	5,083	350
214	1,433	96
215	601	-
Atrium	1,800	-

Division of Student Affairs

The Division of Student Affairs collaborates with students, faculty, and staff to create welcoming, supportive and challenging environments that maximize opportunities for student learning and success. Through high quality programs, the Division facilitates student development, celebrates differences, and promotes civic and global responsibility. The programs and services offered by units within the Division of Student Affairs are outlined below.

Office

Services/Programs

Office of the Vice President

Advocacy for students, and administration and management of the Student Affairs activities, budgets, and other personnel services.

Campus Recreation

Provides quality recreational programs, facilities and services to students and the university community through Intramural Sports, Aquatics, Fitness, Wellness & Group Exercise, Sport Clubs, Outdoor Pursuits, FSU Challenge Program, the Dr. Bobby E. Leach Recreation Center, the FSU Reservation waterfront park, the Rec SportsPlex, the Main Campus Fields, the Westside Courts, and Tully Gymnasium.

Career Center

Provides students with assistance in major choice and career planning through the following services: selfexploration, assessments and major and career advising; internship/co-op, mock interview and job shadow opportunities; job search assistance, graduate school application support, on-campus interviews and mentoring/networking opportunities; research and development support through the Center for the Study of Technology in Counseling and Career Development.

Additional Career Center services include SDS 3340, a career planning course for credit, Career Portfolio, an online, skills-management tool and SeminoleLink, an online job bank.

Center for Academic Retention and Enhancement (CARE)

Provides outreach, social and academic support services to students and potential students who are unique because of atypical circumstances. The Center primarily supports first generation college students and others who face socio-economic challenges. Programming empowers scholars to persist unto graduation and to promote a healthy regard for diversity.

Center for Leadership and Civic Education

At Florida State University, leadership, community involvement and civic responsibility are integral elements of a liberal arts education. The Center for Leadership & Civic Education enhances the education of students for responsible citizenship and effective leadership. The Center empowers and enables students to create positive change through leadership development, service learning and civic engagement programs. For more information, visit: thecenter.fsu.edu.

Child Development Programs

Provides child care and educational experiences for students' children from six weeks to eleven years of age, as well as sites for training and research for faculty and students. Programs are administered by University Housing.

Dean of Students Department

The Dean of Students Department is comprised of the following offices: Greek Life, New Student and Family Programs, Student Disability Resource Center, Student Rights and Responsibilities, Victim Advocate Programs, Withdrawal Services and supports the holistic development of students through:

Advocacy: Promote inclusive policies and practices to assure that student needs are recognized; connect students to information, resources and support.

Empowerment: Engage and support students in the problem solving process by guiding how, where, and when they can access resources, develop solutions, and establish identity.

Leadership: Provide creative and innovative programs and services that maximize leadership development and personal growth.

Accountability: Facilitate student learning and development regarding community standards by balancing individual and community rights.

Community: Encourage the presence and celebration of diverse people and ideas to promote civic engagement and community ownership; maintain and support students and community through a developmental and caring crisis management process.

Flying High Circus

A student development activity that provides unique performance opportunities for students and public relations for the University. The Circus features a variety of acts ranging from high wire to juggling. The Flying High Circus is part of the Oglesby Union. For more information, visit circus.fsu.edu.

Center for Global Engagement

The Mission of the Center for Global Engagement is to support campus internationalization, and foster global understanding and awareness within the university community.

Intercultural Programs Cross-cultural exchanges Global Pathways Certificate Immigration Services

Collaborative efforts with academic and administrative departments

Office of Multicultural Affairs

The mission of the Center of Multicultural Affairs at Florida State University is to create a welcoming environment that is inclusive of all students. To that end, the Center of Multicultural Affairs provides advocacy, support services, and culturally based programs that educate students on diversity and multiculturalism and empowers them to be agents of social change in an increasingly diverse and global community.

University Housing

On-campus housing and programming services for traditional undergraduates, graduate students, and students with dependents.

The University Counseling Center

Provides the following free and confidential services to currently enrolled students: individual, couples, and group counseling; psychological assessment; crisis intervention; outreach presentations; suicide prevention programming; online self assessment; peer education; and consultations on mental health and wellness issues. The University Counseling Center also provides supervision and training to graduate students in psychology, counseling, social work and art therapy. For more information, visit: counseling.fsu.edu

Division of Student Affairs

Office

Oglesby Union

Services/Programs

The Oglesby Union is a diverse and engaging community that fosters individual and collective learning by providing outstanding services and opportunities for involvement. The union is the community center of the university, serving students, faculty, staff, alumni and guests. We strive to serve as a unifying force that honors each individual and values diversity. The union provides services and conveniences that members of the college community need in their daily lives and creates an environment for getting to know and understand others through formal and informal associations. For more information, please visit: union.fsu.edu

Student services available in the Oglesby Union:

Art Center/Oglesby Gallery
ATM's
Guest Services/Information Desk
Club Downunder
Clubs and Organizations
Krentzman Lounge
FSView/Florida Flambeau Office
Guest Services/Information Desk
Kaplan Education Center
Krentzman Lounge
Student Government Agencies
Student Government Agencies
Union Ballrooms, meeting &
conference rooms

Computer Lab Lost and Found Union Board
Crenshaw Lanes – Bowling and Moore Auditorium Union Productions
Billiards Post Office UPS Store

Food Court SAFE Escort/Police Substation FSU Computer Store Student Activities Center

Student services available in the Student Life Center:

Cyber Café with video games University Counseling Center

Movie Theatre - Student Life Cinema Information Desk

Housing Office

Student services available in the Student Services Building:

Conference Meeting Rooms - 2nd floor Park Avenue Diner Information Desk

Student Government Association

Provides FSU students with representation, services, and advocacy within the university structure. The Student Government Association provides quality leadership for, and accountability to its constituency by recognizing that strength arises from diversity, engagement, and dialogue. Provides services and activities through financial support of student organizations and through the following Student Government agencies, bureaus, affiliated projects, and funding boards:

Asian American Student Union
Black Student Union
Black Student Union
Center for Participant Education
Child Development Programs
Homecoming
Inter-Residence Hall Council
Law School Council
Medical School Council
Sports Clubs

Class Councils

Men Advocating Responsible
College Leadership Councils

Conduct

Congress of Graduate Students Office of Governmental Affairs Student Publications
FSU First Responder Unit Office of Sustainability Undergraduate Research
Golden Tribe Lecture Series Pride Student Union Women's Center

Hispanic/ Latino Student Union WVFS V-89 Radio Station

Thagard Student Health Center

Provides primary, out-patient health care to students through the following clinics and services:

Allergy Clinic Laboratory

First Responders Unit Nutrition Counseling

General Medical PAR (Partnership for Alcohol Responsibility)

Gynecology Physical Therapy
Health Enhancement and Wellness Program Psychiatric Services
HIV Clinic Travel Clinic
Immunization/Measles Urgent Care

Insurance Information X-ray

The FSU Health and Wellness Center

Maintains, expands and supports student academic success by: advocating for a healthy campus community environment; educating students on healthy and balanced attitudes, perceptions, and behaviors; assisting students to maintain health through diagnosis and treatment of illness and injury; partnering with the community and collaborating with students, faculty and staff to anticipate and meet students' needs

Mission: To promote a healthy campus environment through quality student-centered health care.

Services:

Allergy Clinic Nutrition Services Radiology
First Responder Unit Physical Therapy STI/HIV Testing
Health Promotion Primary Care Travel Clinic
Immunizations/Flu Psychiatry Women's Clinic

Lab (Quest)

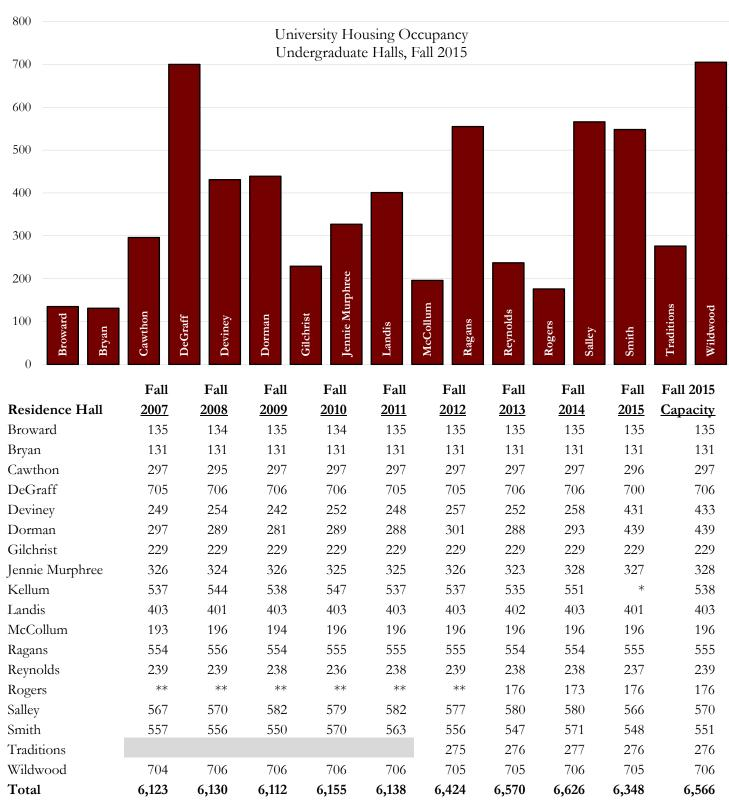
Source: Office of the Vice President for Student Affairs

Online Resource: The Office of the Vice President for Student Affairs' website can be accessed online at: studentaffairs.fsu.edu

Student Academic Programs

Student Broadcast Center

University Housing



^{*}Residence Hall was closed for renovations.

Notes: The residence halls listed do not include Alumni Village (graduate facility, closed in summer 2014) or when Rogers Hall was graduate-only. Deviney Hall and Dorman Hall were razed and rebuilt, and opened again to residents in 2015. Kellum Hall closed in 2015.

Source: University Housing. Online Resource: The University Housing's website can be accessed at: http://housing.fsu.edu.

^{**}Rogers Hall was opened to include upperclassmen undergraduates in 2013.

Office of Financial Aid

The FSU Office of Financial Aid exists to assist students with securing federal, state and institutional financial aid to achieve their degree. Each year, the FSU Office of Financial Aid awards and administers more than 280 million dollars in financial aid to eligible students. Students receive aid in the form of scholarships, grants, work study, and loans -- funds that help them to focus on their education and complete their degree so that they can go into the world with purpose.

Types of Aid Available:

<u>Loans</u> <u>Need-based Scholarships and Grants</u>

Direct Subsidized Stafford Loans Federal Pell
Direct Unsubsidized Stafford Loans SEOG

Direct PLUS Loans State scholarships/grants
Federal Perkins Loans Private scholarships

College/university scholarship or grant aid

In order to award aid, a school must first establish an estimated cost of attendance. This includes fixed amounts, such as tuition and fees, as well as amounts that must be estimated such as room, board, books, transportation, and personal expenses.

Need-based aid, such as Federal Grants, Work-Study, Federal Loans, State Grants, and University Grants can be awarded up to the amount of need established through the federal formula. Loans such as the Federal Unsubsidized Stafford Loan and the Parent Loan for Undergraduate Students (PLUS) or Graduate PLUS loan can be awarded beyond the calculated need, up to the amount of the cost of attendance. The total of all aid awarded cannot exceed the cost of attendance as established by the school.

The budgets below are approximate and represent two semesters (fall 2016 and spring 2017) of regular study (13 credits per semester) at the main campus. The actual budgets used to award aid may vary slightly to comply with any regulatory changes that are made after initial estimation. These budgets are for the purpose of awarding financial aid, and may not represent the actual cost for each individual student, as enrollment and lifestyle choices will impact actual expenses. Tuition includes a differential fee that is applied to all undergraduate students who began enrollment after July 2007 (exception - students who have Florida Pre-Paid Tuition plan active as of 7/1/2007).

Estimated Undergraduate Costs for 2016-17 Academic Year

	Florida	Residents	Non-Florid	la Residents
	On/Off Campus	Living with Parents	On/Off Campus	Living with Parents
Tuition/Fees	\$5,656	\$5,656	\$18,786	\$18,786
Room (Housing)	\$6,256	\$3,128	\$6,256	\$3,128
Board (Food/Meals)	\$4,048	\$2,024	\$4,048	\$2,024
Books/Supplies	\$1,000	\$1,000	\$1,000	\$1,000
Transportation	\$1,508	\$1,508	\$2,976	\$2,976
Personal	<u>\$3,256</u>	\$3,256	\$3,256	\$3,256
Total	\$21,724	\$16,572	\$36,322	\$31,170

Florida State University's Student Financial Aid statistics as reported to the U.S. Department of Education's Integrated Postsecondary Education Data System (IPEDS)

2014	15	Acade	:-	Vaan
2014-	- 15	Acade	mic	Year

	<u>Undergraduates</u>	FTICS
Total Number of Students (cohort established in Fall 2014)	32,948	5,944
Number of students awarded grant or scholarship aid*	26,533	4,901
Average amount of aid	\$4,485	\$4,694
Number of students awarded Pell grants	10,483	1,443
Average amount of aid	\$3,945	\$4,428
Number of students awarded Federal student loans	15,125	2,316
Average amount of aid	\$7,450	\$6,652

^{*}Count grants/scholarships from the federal government, state/local government, the institution, and other sources:

Source: Office of Financial Aid

Online Resource: The Office of Financial Aid's website can be accessed at: http://financialaid.fsu.edu/

Intercollegiate Athletics

The "Seminoles" is the official designation of Florida State University men's and women's athletic teams. The symbol of university athletics at FSU is Osceola. The official colors are Garnet and Gold. Florida State competes in the Atlantic Coast Conference (ACC) for all sports.



Florida State University Seminoles



2014-15 ACC and NCAA Team Results

Director's Cup Final Ranking (Stan Wilcox - A.D.): 11th nationally

Baseball (Mike Martin): ACC Champions; NCAA - Super Regional

Basketball - Men (Leonard Hamilton): ACC Tied for 9th

Basketball - Women (Sue Semrau): ACC - 2nd; NCAA - Elite Eight

Cross Country - Men (Bob Braman): ACC - 5th; Regional - 2nd; NCAA Cross Country Championship - 31st

Cross Country - Women (Kelly Phillips): ACC - 2nd; Regional - 2nd; NCAA Cross Country Championship - 12th

Football (Jimbo Fisher): ACC Champions; College Football Semifinal; Final Rank #5 (AP)

Golf - Men (Trey Jones): ACC - 3rd; NCAA Championship - 11th

Golf - Women (Amy Bond): ACC - 3rd; NCAA Regional - 10th

Soccer (Mark Krikorian): ACC Champions; NCAA – National Champions

Softball (Lonni Alameda): ACC Champions; NCAA - Super Regional

Swimming - Men (Frank Bradley): ACC - 7th; NCAA Championship - 26th

Swimming - Women (Frank Bradley): ACC - 7th; NCAA Championship - 24th

Tennis - Men (Dwayne Hultquist): ACC - 9th; NCAA - 2nd Round

Tennis - Women (Jennifer Hyde): ACC - 10th

Track & Field - Men (Bob Braman): ACC - 1st (Outdoor), 2nd (Indoor); NCAA - 19th (Outdoor), 40th (Indoor)

Track & Field - Women (Bob Braman): ACC – 2nd (Outdoor), 2nd (Indoor); NCAA – 6th (Outdoor), 24th (Indoor)

Volleyball - Indoor (Chris Poole): ACC 2nd; NCAA – Sweet Sixteen

Volleyball - Beach (Brooke Niles): AVCA - 7th

2014-15 ACC Team Champions (5): Football, Softball, Soccer, Baseball, Men's Outdoor Track & Field

All-time Team National Champions (17) (NCAA champion except where noted)

1951 - Men's Gymnastics

1952 - Men's Gymnastics

1955 - Men's Volleyball (awarded by the US Volleyball Association - USVA)

1957 - Men's Volleyball (awarded by the USVA)

1958 - Men's Volleyball (awarded by the USVA, unofficial sport at FSU in 1958)

1981 - Softball (awarded by the Association of Intercollegiate Athletics for Women - AIAW)

1981 - Women's Golf (awarded by the AIAW)

1982 - Softball (awarded by the AIAW)

1984 - Women's Track (Outdoor)

1985 - Women's Track (Indoor)

1993 - Football

1999 - Football

2006 - Men's Track (Outdoor)

2007 - Men's Track (Outdoor)*

2008 - Men's Track (Outdoor)

2013 - Football

2014 - Women's Soccer

^{*} Championship vacated by the NCAA

Intercollegiate Athletics

2014-15 Coach of the Year Honors

Sue Semrau: National Coach of the Year (WBCA, ESPNW, AP); ACC Women's Basketball Coach of the Year

Mark Krikorian: National Coach of the Year (Soccer America, NSCAA); NSCAA Southeast Region COY; ACC Soccer Coach of the Year

Chris Poole: AVCA East Region Coach of the Year Lonni Alameda: ACC Softball Coach of the Year Bob Braman: ACC Men's Outdoor Coach of the Year Trey Jones: ACC Men's Golf Coach of the Year

2014-15 Player of the Year (POY) Honors

Women's Basketball: Shakayla Thomas - ACC Sixth Player of the Year

Baseball: DJ Stewart - Semifinalist for Golden Spikes and Dick Howser Trophy (National Player of the Year)

Danny De La Calle – Semifinalist for Johnny Bench Award (Nation's Best Catcher)

Football: Nick O'Leary – John Mackey Award (Nation's Best Tight End)

Roberto Aguayo – Finalist for Lou Groza (Nation's Best Kicker)

Cameron Erving – Jacob's Trophy (ACC's Best Blocker)

Soccer: Dagny Brynjarsdottir - Soccer America; Runner-up MAC Hermann Trophy; ACC Offensive Player of the Year

Kristin Grubka - MAC Hermann Trophy Semifinalist; ACC Defensive Player of the Year

Softball: Lacey Waldrop - ACC Pitcher of the Year, Finalist for USA Softball National POY

Jessica Warren - Finalist for NFCA National Freshman of the Year

Women's Outdoor Track & Field: Colleen Quigley - ACC Track Performer of the Year

2014-15 Rookie of the Year Honors

Jessica Warren (Softball): ACC Freshman of the Year

Kendal Williams (Men's Indoor Track and Field, Men's Outdoor Track and Field): ACC Freshman of the Year

Chelsea Jarvis (Women's Indoor Track and Field): ACC Freshman of the Year

2014-15 All-American Honors (athletes mentioned on any team by any publication are listed)

Baseball (3): DJ Stewart, Billy Strode, Dylan Busby

Basketball - Men (1): Xavier Rathan-Mayes

Basketball - Women (2): Adut Bulgak, Leticia Romero

Cross Country - Women (1): Colleen Quigley

Football (6): Tre' Jackson, Roberto Aguayo, Nick O'Leary, Rashad Greene, Jalen Ramsey, Eddie Goldman

Golf - Men (3): Jack Maguire, Hank Lebioda, Rowin Caron

Soccer (5): Dagny Brynjarsdottir, Kristin Grubka, Cheyna Williams, Cassie Miller, Emma Koivisto

Softball (1): Lacey Waldrop

Swimming & Diving - Men (3): Connor Knight, Jason Coombs, Tyler Roberge

Swimming & Diving - Women (3): Katrina Young, Chelsea Britt, Kaitlyn Dressel

Track & Field - Men (9): Jalen Ramsey, Kendal Williams, Michael Cherry, Trentavis Friday, Zak Seddon, Jonathan Reid, Alistair Moona, Cejhae Greene, Stefan Brits

Track & Field - Women (11): Colleen Quigley, Kala Funderburk, Helene Swanepoel, Sage Watson, Chelsea Jarvis, Sydnee Over, Bridget Blake, Der'Renae Freeman, Linden Hall, Elizabeth Ichite, Grete Sadeiko

Volleyball - Indoor (4): Nicole Walch, Katie Mosher, Sarah Burrington, Katie Horton

2014-15 Academic Highlights for Student Athletes

ACC Weaver-James-Corrigan Postgraduate Scholarship Award (3): Cristian Gonzalez Mendez, Katie Mosher, Lacey Waldrop CoSIDA Academic All-American (7): Hannah Acton, Stefan Brits, Mike Compton, Josh Delph, Colleen Quigley, Jonathan Reid, DJ Stewart CoSIDA Academic All-District (13): Hannah Acton, Stefan Brits, Dagny Brynjarsdottir, Michael Compton, Ellie Cooper, Josh Delph, Dylan Grisell, Linden Hall, Colleen Quigley, Jonathan Reid, DJ Stewart, Sage Watson, Stargell Williams

ACC Scholar-Athlete of the Year (2): Dagny Brynjarsdottir, Colleen Quigley

Academic All-ACC (62): Daneika Borthwick, Brittany Brown, Dagny Brynjarsdottir, Megan Campbell, Matilda Castren, Mike Compton, Ellie Cooper, Victoria Daddis, Josh Delph, Ben DeLuzio, Kaitlyn Dressel, Carolina Gerhardt, Cristian Gonzalez Mendez, Dylan Grisell, Kristin Grubka, Lydia Gumm, Linden Hall, Cole Hensley, Ryan Hoefeld, Bryant Holtmann, Cristobal Hurtado-Arteaga, Chelsea Jarvis, Kayla Jones, Morgan Klaevemann, Kellion Knibb, Emma Koivisto, Alex Kossoff, Milica Kubura, Josh Lee, Benjamin Lock, Anthony Lyons, Chris Marconcini, Kim Metraux, Morgane Metraux, Alex Milan, Katie Mosher, Marco Nunez, Sydnee Over, Georgia Peel, Carson Pickett, Natalie Pierce, Alex Powers, Colleen Quigley, Tyler Roberge, Travis Rudolph, Bailey Schinella, Daniela Schippers, Isabella Schmid, DJ Stewart, Antony Taylor, Otniel Teixeira, Tyler Udland, Mia Vriens, Nicole Walch, Lacey Waldrop, Lydia Ware, Sage Watson, Sarah Wickstrom, Cheyna Williams, Stargell Williams, Pippa Woolven, Katrina Young

Source: Florida State University Sports Information Office

Online Resource: The Florida State Athletic Department's website can be accessed online at www.seminoles.com

Florida State University Ensembles

Bands:

Florida State Winds This graduate student wind ensemble with flexible instrumentation performs large chamber works and also features guest soloists. The group tours and performs on and off campus at conferences and special events.

Campus Band The Campus Band is open to all students with interest and experience. It meets weekly during both semesters, responding to students' interests and abilities while rehearsing and performing a wide and diverse literature.

Concert Band The Concert Band is devoted to the rehearsal, study, and performance of important band literature.

Marching Chiefs The Marching Chiefs is a marching band of approximately 450 students that performs at all home football games and traditionally travels to two or three out-of-town games during the football season.

Seminole Sound Seminole Sound is a 60-member basketball pep band and spirit group.

Wind Symphony The Wind Symphony meets during the fall semester and is composed of upper level and graduate personnel. The Wind Symphony performs in tandem with the Symphonic Band.

Symphonic Band Although made up essentially of music majors, the Symphonic Band is open to all university students by comprehensive auditions. Two performances are scheduled each semester in addition to tours and frequent appearances at national conventions or conferences.

Harmonie Harmonie is composed of undergraduate students who are interested in the study and performance of chamber music.

Wind Orchestra The Wind Orchestra engages in professional level study of wind literature important to contemporary performing practices.

Choral:

Chamber Choir The Chamber Choir is a highly select group of graduate and upper level undergraduate students performing repertoire particularly suitable for a 24- to 32-voice mixed choir both accompanied and a cappella.

Choral Union The Choral Union is open to any student enrolled in the University who wishes to sing. Both accompanied and a cappella selections are included in its repertoire. Public concerts are presented throughout the year.

Madrigal Singers The Madrigal group is composed of approximately 12 to 15 members chosen from the University Singers. The Madrigal Singers perform for various organizations within Tallahassee and the surrounding area during the Christmas season.

Men's Chorus The Collegians, the FSU men's glee club, is open to students enrolled in the University. Public concerts are presented throughout the year, including off-campus performances.

University Singers The University Singers is a select group of primarily undergraduate music majors. Their activities include public concerts, both on and off campus, as well as frequent tours and performances at professional conferences.

University Chorale/Tallahassee Community Chorus This ensemble is a large mixed ensemble that specializes in the music written for a large chorus and orchestra. The chorus is open to all students and the general public.

Women's Glee Club The FSU Women's Glee Club is open to students enrolled in the University. Public concerts are presented throughout the year, including off-campus performances.

Orchestras:

University Symphony The University Symphony Orchestra consists of 100-plus members who perform the standard symphonic repertoire in a series of six concerts in Tallahassee and on tours both within Florida and throughout the Southeast.

University Philharmonia Membership in the University Philharmonia includes first- and second-year string students and is open to all other instrumentalists through competitive auditions.

Chamber Orchestra The Chamber Orchestra is a select organization of faculty members and the most advanced graduate and upper-level undergraduate students. Two concerts are presented yearly, both of which utilize College of Music faculty members as soloists. **Opera Orchestras** Opera Orchestras are formed for the three fully staged operas that are presented each year.

Jazz Ensembles:

Jazz Ensembles The College of Music has three large performing Jazz Ensembles. The top FSU Jazz Ensemble is a nationally acclaimed ensemble drawn from a select group of graduate and undergraduate students, many majoring in Jazz Studies.

The Jazz/Pop Ensembles The College of Music Jazz/Pop Vocal Ensemble performs in a variety of settings, and emphasis is placed on comprehensive use of musical and stage skills which culminate in dynamic public performances of jazz and popular vocal music.

Chamber Music (Jazz Combos) Small jazz ensembles historically have ranged from traditional New Orleans-style ensembles to modern or contemporary jazz ensembles. These ensembles are featured in a variety of performances that members and faculty schedule.

Other Ensembles:

Chamber Music Various chamber ensembles are organized throughout the year for musicians involved in performing chamber literature.

Opera The FSU Opera presents fully staged productions, featuring students in principal roles, chorus, orchestra, and technical support. **Early Music Ensembles** Approximately twelve ensembles that specialize in music written before 1650.

Music Theatre A joint program of the College of Music & School of Theatre to produce a major musical each fall among other performances.

Special Ensembles A wide variety of chamber groups and special ensembles offer students additional opportunities to perform.

Source: FSU Band and Ensemble Web Page

Florida State University Flying High Circus

There has been an FSU Flying High Circus for almost as long as there has been a Florida State University. When the Florida State College for Women went coeducational in 1947, one of the new faculty members was Jack Haskin. As a high school coach in Pontiac, Illinois, Haskin had staged student gymnastic exhibitions. He wanted to start an activity at the new university which would allow men and women to participate together. His idea was the circus.

The Flying High Circus is a self-supporting activity. No student activity fees, tuition payments, university or state funds go towards circus activities. Unlike many other athletic endeavors, the students receive no tuition waivers or university scholarships for their long hours of practice for the nationally famous shows that bring credit to FSU.

The acts in the Flying High Circus have evolved from "circus activity" to "circus professionalism." Performances are often of such high caliber that professional contracts are sometimes offered to student performers, especially on the flying trapeze. In the circus, you will see tricks attempted and completed that are more difficult than many you would see in other American or European circuses. Examples include the triple somersault on the flying trapeze (accomplished by two performers at FSU), the seven man pyramid on the high wire (which has only been performed by two other groups), double back somersaults on the skypole and many more. Some acts are unique to the FSU Circus or are rarely done elsewhere such as triple aerial high casting and three-lane breakaway. Other acts are traditional circus classics. There are no animal acts in the Circus.

Few of the student performers had any previous circus training before coming to Florida State, although some have had related training such as springboard diving or gymnastics. Many receive their first introduction to the circus through the one-hour course on circus activities offered for credit by the university, but more enter the circus as a result of personal contact with other circus members. Training for the various acts is provided by one full-time coach, a member of the FSU Circus as a student, and a staff of paid and volunteer student assistants. Different acts are added to the show or removed from the show as performers with particular strengths and talents join the circus, learn new acts and different tricks, and then graduate. No two shows are alike.

A significant difference from professional circuses is the use of safety nets and safety lines. These will not help a performer complete a trick, but they do provide an extra margin of security for the student performers. The FSU Circus emphasizes the performances, not the risks. An additional measure of safety is provided by having the students do all the rigging. Since the performers rig their own acts in practice, they become more aware of the importance of correct rigging since they will be working on equipment that they have set up. Because of these safety features, the use of progressive learning techniques, and the high caliber of the students involved, the Flying High Circus maintains a high reputation for safety.

And, yes, they really do it "just for fun." Only one semester hour of credit for the circus activities course can be earned by an undergraduate on a one-time basis and many performers have never taken the course. The participants work on their own time practicing at the circus lot after classes or working on conditioning or juggling skills at home in the evenings and on the weekends. In addition, they must maintain a "C" average to appear in the home shows on campus and "C+" average to travel on the road shows, far above that required for other athletic endeavors. Yes, grades are not a problem; their collective average has always been one of the highest for students in any extracurricular activity in the University, even though many of the students are in demanding fields such as pre-medicine, nursing, computer science, and accounting.

Source: 43rd Home Show Program

Appendix




Photo: FSU Photo Lab

Members of the Seminole Tribe participate in the traditions of Florida State University's annual Homecoming.

LLEGE/DEPARTMENT	N						Degree (
BOG Approved Degree Program	Name of Major	Code	BACH	MAST	ADVM	SPEC	DOCT	PR
'S & SCIENCES								
arth, Ocean & Atmospheric Science 069								
Geology	Geology	116010	400601	400601	_	_	400601	
Oceanography		116020	_	400607	_	_	400607	
70 °F)			_	400607	_	_	400607	
			_	400607	_	_	400607	
	0 1 7		_	400607		_	400607	
			_	400607	_	_	400607	
			_	400607			400007	
	-		_	400607	-	_	-	
Environmental Science			30104	-	-	-	-	
Environmental Science	-			-	-	-	-	
			30104	-	-	-	-	
26.			30104	-	-	-	-	
Meteorology			400401	400401	-	-	400401	
	Applied Geosciences/FSU-Teach	116050	400401	-	-	-	-	
nthropology 072								
Anthropology	Anthropology	110510	450201	450201	-	-	450201	•
ological Science 074								
Biological Sciences	Biological Science	111110	260101	260101	-	-	260101	
	Biology/FSU-Teach	111111	260101	-	-	-	-	
Computational Biology	Computational Biology - Biological Science	111112	261104	-	-	-	-	
Neuroscience	Neuroscience - Biology	111150	-	-	-	-	261501	
	Neuroscience	115501	-	-	-	-	-	
	Neuroscience - Psychology	118440	-	-	-	-	261501	
	Neuroscience - Movement Science	254470	-	-	-	-	261501	
	Neuroscience - Nutrition Science	254475	-	-	-	-	261501	
omioter and Biochamioter 075								
emistry and Biochemistry 075 Chemistry	Chemistry	111610	400501	400501	_	_	400501	
Chemistry	•		400301	400501		_	400501	
			-		_		400501	
	•		-	400501	-	-		
	•		-	400501	-	-	400501	
	•		-	400501	-	-	400501	
	-		-	400501	-	-	400501	
			-	400501	-	-	400501	
	, and the second	111617	400501	-	-	-	-	
	Materials Chemistry	111618	-	-	-	-	400501	
Chemical Physics	Chemical Physics	117810	-	400508	-	-	400508	
Chemical Science	Chemical Science	111620	400599	-	-	-	-	
	Chemical Sciences/FSU-Teach	111621	400599	-	-	-	-	
Biochemistry	Biochemistry	111612	260202	-	-	-	-	
ossica 076								
assics 076	Classics	111010					1/1200	
Classics			-	-	-	-	161200	
			161200	161200	-	-	-	
	9		161200	-	-	-	-	
		111913	161200	161200	-	-	-	
	Greek & Latin	111915	161200	161200	-	-	-	
	Ancient History	111919	-	161200	-	-	-	
Greek	Greek	111920	161202	161202	-	-	-	
Latin	Latin	111930	161203	161203	-	-	-	
glish 077								
English	English	114210	230101	230101	_	_	230101	
8	9		230101	230101	_	_	230101	
			230101	230101	_	_	230101	
	9		230101 230101	-	-	-	230101	
	0			-	-	-	-	
	Oceanography 11602 Biological Oceanography 11602 Chemical Oceanography 11602 Physical Oceanography 11602 Physical Oceanography 11602 Physical Oceanography 11602 Physical Oceanography 11602 PSM in Aquatic Environmental Sciences 11602 PSM in Aquatic Environmental Science 11603 Environmental Science and Policy 11603 Environmental Science 11603 Environmental Science 11603 Anthropology 11604 Applied Geosciences/FSU-Teach 11605 Anthropology 11051 Biological Science 11111 Biology/FSU-Teach 11111 Computational Biology - Biological Science 11111 Neuroscience 11550 Neuroscience 11509 Neuroscience 11509 Neuroscience 11509 Neuroscience 11509 Neuroscience 11609 Ne		230101 230101	-	-	-	-	
Croativo White			230101	231302	-	-	-	
Creative Writing	Creative Writing (MFA)	114216	-	231302	-	-	-	
istory 079								
History	•	115210	540101	540101 540101	-	-	540101	
							_	

Appendix A – Degree Program Inventory – Page 1

COLLECE /DEBARTMENT		Maion	Dec	orea I ava	el Offered	at ESII b	v Dagraa	CID
COLLEGE/DEPARTMENT BOG Approved Degree Program	Name of Major	Major Code	,	_	ADVM			
2001ft-0012 - 18-00 108-mil	- · · · · · · · · · · · · · · · · · · ·				,			
Computer Science 080								
Computer Science	Computer Science**	116610	110101	110101	-	-	110101	-
	Computer Science BA**	116611	110101	-	-	-	-	-
	Computer & Network Systems Administration	116620	-	110101	-	-	-	-
	Software Engineering**	116630	110101	110101	-	-	-	-
0 10:11	Information Security	116640	-	110101	-	-	-	-
Computational Criminology	Computer Criminology	116660	430116	430116	-	-	-	-
Computational Biology	Computational Biology - Computer Science	116650	261104	-	-	-	-	-
Mathematics 081								
Mathematics	Mathematics	116810	270101	270101	-	-	270101	-
	Applied & Computational Mathematics	116811	270101	270101	-	-	270101	_
	Financial Mathematics	116813	_	270101	_	_	270101	_
	Biomathematics	116815	270101	270101	_	_	270101	
	Mathematics/FSU-Teach	116816	270101			_	-	
Actuarial Science	Actuarial Science	116820	521304					
Actuariai Science	Actuariai Science	110020	321304	-	-	-	-	-
Modern Languages 082								
Russian	Russian	117130	160402	-	-	-	-	-
	Russian/Business	117131	160402	-	-	-	-	-
	Russian and Spanish	117132	160402	-	-	-	-	-
Slavic	Slavic	117150	-	160400	-	-	-	-
German	German	117120	160501	160501	-	-	-	-
	German/Business	117121	160501	-	-	-	-	-
	German and Russian	117122	160501	-	-	-	-	-
	German and Spanish	117123	160501	-	-	-	-	-
	German and Italian	117124	160501	-	-	-	-	-
	German Studies	117125	-	160501	-	-	-	-
French	French	117110	160901	160901	-	-	160901	-
	French/Business	117111	160901	-	-	-	-	-
	French and Russian	117112	160901	-	-	-	-	-
	French and Spanish	117113	160901	-	-	-	-	-
	French and German	117114	160901	-	-	-	-	_
	French and Italian	117115	160901	-	-	-	-	-
French and Francophone Studies	French and Francophone Studies	117116	050124	-	-	-	-	-
Italian	Italian	117160	160902	-	-	-	-	-
	Italian/Business	117161	160902	-	-	-	-	-
	Italian and Russian	117162	160902	-	-	-	-	-
	Italian and Spanish	117163	160902	-	-	-	-	-
Italian Studies	Italian Studies	117164	-	050126	-	-	-	-
Spanish	Spanish	117140	160905	160905	-	-	160905	-
1	Spanish/Business	117141	160905	-	-	-	-	-
East Asian Languages & Cultures	Chinese Language and Culture	117170	160399	-	-	-	-	-
	Japanese Language and Culture	117171	160399	-	-	-	-	-
	Chinese and Japanese	117172	160399	-	-	-	-	_
	Chinese/Business	117173	160399	-	_	_	-	_
	Japanese/Business	117174	160399	_	-	-	-	_
	J 1 ,							
Philosophy 083								
Philosophy	Philosophy	117610	380101	380101	-	-	380101	-
DI : 004								
Physics 084	m · ta·		400000					
Physical Science	Physical Science	118140	400899	-	-	-	-	-
	Physical Science/FSU-Teach	118151	400899	-	-	-	-	-
Physics	Physics	118110	400801	400801	-	-	400801	-
	Physics and Astrophysics	118111	400801	-	-	-	-	-
0								
Statistics 088								
Statistics	Statistics	119310	270501	270501	-	-	270501	-
	Statistical Data Science	119312	-	270501	-	-	-	-
Biostatistics	Biostatistics	119311	-	261102	-	-	261102	-
D 11 000								
Psychology 089								
Psychology	Psychology **	118410	420101	420101	-	-	420101	-
	Psychobiology	118409	-	420101	-	-	-	-
	Clinical Psychology	118412	-	420101	-	-	420101	-
	Cognitive Psychology	118414	-	420101	-	-	420101	-
	Developmental Psychology	118415	-	420101	-	-	420101	-
	Social Psychology	118416	_	420101	-	_	420101	_
Neuroscience	Neuroscience-Psychology {duplicate listing/Biological Sci.}	118440	_	-	_	_	261501	_
	(auphone none)							
Religion 092								
Religion	Religion	118610	380201	380201	-	-	380201	-
	Religion & Classics	118611	380201	-	-	-	-	-

BOG Approved Degree Program GFDI 071		Major	Deg	gree Level	Offered :	at FSU by	Degree (CIP
GFDI 071	Name of Major	Code		,	ADVM	•		
GFDI 071								
Geophysical Fluid Dynamics	Geophysical Fluid Dynamics	117510	_	_	_	_	409999	_
	Geophysical Falla Bylannies	11/010					10,,,,	
Molecular Biophysics 073	Mologylas Bioshysias	117710					260206	
Molecular Biophysics	Molecular Biophysics Biochemistry, Molecular & Cell Biology	117710	-	-	-	-	260206	-
	Computational Structural Biology	117712	_	_	_	_	260206	-
	1							
Computational Science 137 Computational Science	Computational Science	114010	303001	303001			303001	
Computational Science	PSM in Computational Science	114010	303001	303001	-	-	303001	-
	PSM in Comp. Sci. (Comp. Molecular Biology/Bioinform.)	114012	_	303001	_	_	_	_
	Computational Science (Atmospheric Science)	114020					303001	
	Computational Science (Biochemistry)	114021					303001	
	Computational Science (Biological Science)	114022					303001	
	Computational Science (Geological Sciences)	114023					303001	
	Computational Science (Material Science)	114024					303001	
	Computational Science (Physics)	114025					303001	
Arts & Sciences - Other Departmental Units								
Secondary Science and/or Math Teaching	,	112210	131205	-	-	-	-	-
	Science Teaching Community College Science Teaching	112211 112212	-	131205 131205	-	-	-	-
History and Philosophy of Science	History and Philosophy of Science	115310	-	540104	-	-	-	_
Humanities	Humanities	115910	240103	240103	-	-	240103	-
	Women's Studies	115912	240103	-	-	-	-	-
	Digital Humanities (effetcive Fall 2016)	115914	-	240103	-	-	-	-
American and Florida Studies	American Studies	115915	050102	050102	-	-	-	-
THE GRADUATE SCHOOL 113								
Materials Science								
Materials Science	Materials Science	680001	-	401001	-	-	-	-
	Materials Science/Chemical & Biomedical Engineering	680010		401001				
	Materials Science/Civil & Environmental Engineering	680011		401001				
	Materials Science/Electrical & Computer Engineering Materials Science/Industrial & Manufacturing Engineering	680012 680013		401001 401001				
	Materials Science and Engineering	680014	-	401001	-	-	401001	_
	Materials Science/Mechanical Engineering	680015		401001				
	Materials Science/Chemistry & Biochemistry	680030		401001				
	Materials Science/Physics	680031		401001				
	Materials Science/Scientific Computing	680032	-	401001	-	-	-	-
BUSINESS								
Hospitality Administration 115								-
Hospitality Management	Hospitality Management**	215710	520901	-	-	-	-	-
	Professional Golf Management**	215711	520901	-	-	-	-	-
	Global Golf Management	215712	520901	-	-	-		-
Business Administration	Hospitality & Tourism Management	211317	-	520101	-	-	-	-
Dusiness rummistration								
Accounting 117								
	Accounting**	210110	520301	-	-	-	-	-
Accounting 117	Assurance Services	210111	-	520301	-	-	-	-
Accounting 117	Assurance Services Accounting Information Systems	210111 210112		520301 520301	-	-	-	-
Accounting 117	Assurance Services Accounting Information Systems Taxation	210111 210112 210113	-	520301 520301 520301	-	-	-	-
Accounting 117	Assurance Services Accounting Information Systems	210111 210112	-	520301 520301	-	-	520101	
Accounting 117 Accounting Business Administration	Assurance Services Accounting Information Systems Taxation Corporate/Accounting Accounting	210111 210112 210113 210114	-	520301 520301 520301	-	-	520101	-
Accounting 117 Accounting Business Administration Risk Management/Insurance, Real Estate and	Assurance Services Accounting Information Systems Taxation Corporate/Accounting Accounting Legal Studies 118	210111 210112 210113 210114 211311	- - - -	520301 520301 520301	-	-	520101	-
Accounting 117 Accounting Business Administration Risk Management/Insurance, Real Estate and Risk Management - Insurance	Assurance Services Accounting Information Systems Taxation Corporate/Accounting Accounting Legal Studies 118 Risk Management-Insurance***	210111 210112 210113 210114 211311 216210	-	520301 520301 520301 520301 -	-	-	520101	-
Accounting 117 Accounting Business Administration Risk Management/Insurance, Real Estate and	Assurance Services Accounting Information Systems Taxation Corporate/Accounting Accounting Legal Studies 118	210111 210112 210113 210114 211311	521701	520301 520301 520301 520301	-	-	520101	-
Accounting 117 Accounting Business Administration Risk Management/Insurance, Real Estate and Risk Management - Insurance Risk Management	Assurance Services Accounting Information Systems Taxation Corporate/Accounting Accounting Legal Studies 118 Risk Management-Insurance** Risk Management	210111 210112 210113 210114 211311 216210 216215	521701	520301 520301 520301 520301 - - 521701	-	-	520101 - - - 520101	-
Accounting 117 Accounting Business Administration Risk Management/Insurance, Real Estate and Entire Risk Management - Insurance Risk Management Real Estate Business Administration	Assurance Services Accounting Information Systems Taxation Corporate/Accounting Accounting Legal Studies 118 Risk Management-Insurance** Risk Management Real Estate**	210111 210112 210113 210114 211311 216210 216215 216220	521701	520301 520301 520301 520301 - - 521701	-	-	- - -	-
Accounting 117	Assurance Services Accounting Information Systems Taxation Corporate/Accounting Accounting Legal Studies 118 Risk Management-Insurance** Risk Management Real Estate** Risk Management & Insurance	210111 210112 210113 210114 211311 216210 216215 216220 211316	521701 - 521501	520301 520301 520301 520301 - - 521701	-	-	- - -	-
Accounting 117 Accounting Business Administration Risk Management/Insurance, Real Estate and Entire Risk Management - Insurance Risk Management Real Estate Business Administration	Assurance Services Accounting Information Systems Taxation Corporate/Accounting Accounting Legal Studies 118 Risk Management-Insurance** Risk Management Real Estate** Risk Management & Insurance	210111 210112 210113 210114 211311 216210 216215 216220	521701	520301 520301 520301 520301 - - 521701		-	- - -	-
Accounting 117	Assurance Services Accounting Information Systems Taxation Corporate/Accounting Accounting Legal Studies 118 Risk Management-Insurance** Risk Management Real Estate** Risk Management & Insurance	210111 210112 210113 210114 211311 216210 216215 216220 211316	521701 - 521501	520301 520301 520301 520301 - - 521701 - - 520201			- - -	-
Accounting 117	Assurance Services Accounting Information Systems Taxation Corporate/Accounting Accounting Legal Studies 118 Risk Management-Insurance** Risk Management Real Estate** Risk Management & Insurance	210111 210112 210113 210114 211311 216210 216215 216220 211316 216610 216611	521701 - 520201	520301 520301 520301 520301 - - 521701 - - 520201 520201			- - -	
Accounting 117	Assurance Services Accounting Information Systems Taxation Corporate/Accounting Accounting Legal Studies 118 Risk Management-Insurance** Risk Management Real Estate** Risk Management & Insurance Management** Hospitality and Tourism Human Resource Management**	210111 210112 210113 210114 211311 216210 216215 216220 211316 216610 216611 216612	521701 - 521501 - 520201 - 520201	520301 520301 520301 520301 - 521701 - 520201 520201	-	-	- - -	

COLLEGE (DEDA DELATE)		36.	D		1.000 1	POLLI	D .	CID
COLLEGE/DEPARTMENT BOG Approved Degree Program	Name of Major	Major Code	,				Degree DOCT	PROF
BOO Apploved Degree Hogram	Name of Major	Code	DACII	MASI	ADVM	31 EC	DOCI	IKOI
Marketing 120								
Marketing	Marketing**	216710	521401	521401	-	-	-	-
	Professional Sales**	216711	521401	-	-	-	-	-
	Retail Management	216712	521401	-	-	-	-	-
Business Administration	Marketing	211315	-	-	-	-	520101	-
Finance 121								_
Finance	Finance**	214310	520801	520801	-	-	-	-
Business Administration	Finance	211312	-	-	-	-	520101	-
Entrepreneurship, Strategy & Information System	no 121							
Management Information Systems	Management Information Systems**	216810	521201	521201	_	_	_	-
Entrepreneurship	Entrepreneurship	216820	520101	-	_	_	_	_
Business Administration	Management Information Systems	211313	-	-	-	-	520101	-
	Entrepreneurship**	211321	520101	-	-	-	-	-
	Strategic Management	211323	-	-	-	-	520101	-
	Strategy	211324	-	-	-	-	520101	-
Business Interdepartmental								
Business Administration	Business Administration** (Panama City Campus)	211310	520101	_	_	_	_	_
	Business Administration**	211310		520101	_	_	520101	-
<note: degree="" joint=""></note:>	Business Administration and Social Work	217774	-	520101	-	-	-	-
, ,	On Campus MBA	211390	-	520101	-	-	-	-
EDUCATION								
School of Teacher Education 130								
English Education	English Education	220903	131305	131305	-	131305	131305	_
	English Teaching	220930	-	131305	-	-	-	-
Mathematics Education	Mathematics Education	220904	131311	131311	-	131311	131311	-
	{Mathematics Education Mapping}	220964	131311	-	-	-	-	-
	Secondary Mathematics Education	220905	131311	-	-	-	-	-
	{Secondary Mathematics Education Mapping}	220965	131311	-	-	-	-	-
	Middle Grade Mathematics Education	220906	131311	-	-	-	-	-
	{Middle Grade Mathematics Education Mapping}	220966	131311	-	-	-	-	-
M 127 - 1/M 12 1 - 171 - 2	Mathematics Teaching	220950	-	131311	-	-	-	-
Multilingual/Multicultural Education	Multilingual/Multicultural Education	220907 220923	131306	131306 131306	-	131306	131306	-
	Foreign and Second Language Teaching {Multilingual/Multicultural Education Mapping}	220923 220967	- 131306	131300 -	-	-	-	-
Science Education	Science Education	220908	131316	131316	-	131316	131316	_
Social Science Education	Social Science Education	220909	131317	131317	_	131317	131317	_
	Social Science Teaching	220931	-	131317	-	-	-	-
Special Education	Special Education	220911	-	131001	-	131001	131001	-
	Special Education Studies	220921	-	131001	-	-	-	-
	Exceptional Student Education	220922	131001	131001	-	-	-	-
Visual Disabilities	Visual Disabilities**	220913	131009	131009	-	131009	-	-
	Visual Disabilities Studies**	220914	131009	-	-	-	-	-
	Visual Disabilities Education**	220915	131009	-	-	-	-	-
Early Childhood Education	Early Childhood Education**	220918	131210	131210	-	131210	131210	-
Elementary Education	Elementary Education**	220919	131202	131202	-	131202	131202	-
Reading Education Secondary Science and/or Math Teaching	Reading Education/Language Arts Science or Mathematics Teaching/FSU Teach	220920 220940	- 131205	131315 -	-	131315	131315	-
Curriculum and Instruction	Special Education	220980	-	130301	-	130301	130301	-
Surredian and Historia	Special Education Studies	220981	_	130301	_	-	-	_
	Exceptional Student Education	220982	_	130301	_	_	_	_
	Visual Disabilities	220983	-	130301	-	130301	-	-
	Elementary Education	220984	-	130301	-	130301	130301	-
	Early Childhood Education	220985	-	130301	-	130301	130301	-
	. ,					120201	130301	-
	English Education	220986	-	130301	-	130301	130301	
	English Education English Teaching	220987	-	130301	-	-	-	-
	English Education English Teaching Foreign and Second Language Teaching	220987 220988		130301 130301		-	-	-
	English Education English Teaching Foreign and Second Language Teaching Foreign and Second Language Education	220987 220988 220989	- - -	130301 130301 130301	- - -	- - 130301	- - 130301	- - -
	English Education English Teaching Foreign and Second Language Teaching Foreign and Second Language Education Mathematics Education	220987 220988 220989 220990	- - -	130301 130301 130301 130301	- - -	- 130301 130301	130301 130301	- - -
	English Education English Teaching Foreign and Second Language Teaching Foreign and Second Language Education Mathematics Education Mathematics Teaching	220987 220988 220989 220990 220991	- - - -	130301 130301 130301 130301 130301	- - - -	130301 130301	130301 130301	- - - -
	English Education English Teaching Foreign and Second Language Teaching Foreign and Second Language Education Mathematics Education Mathematics Teaching Reading Education and Language Arts	220987 220988 220989 220990 220991 220992	- - - -	130301 130301 130301 130301 130301 130301	- - - - -	130301 130301 - 130301	130301 130301 - 130301	
	English Education English Teaching Foreign and Second Language Teaching Foreign and Second Language Education Mathematics Education Mathematics Teaching	220987 220988 220989 220990 220991	- - - -	130301 130301 130301 130301 130301	- - - -	130301 130301	130301 130301	-

BOG Approved Degree Program		Major	Deg	gree Leve	l Offered	at FSU by	y Degree C	CIP
BOO Apploved Degree Hogiani	Name of Major	Code	BACH	MAST	ADVM	SPEC	DOCT	PROF
Educational Psychology & Learning Systems 126								
Educational Psychology	Learning & Cognition	220306	-	422806	-	422806	422806	-
, 3,	Sports Psychology	220312	-	422806	-	-	422806	-
Instructional Systems	Instructional Systems	220307	-	130501	-	130501	130501	-
·	Instructional Systems and Learning Technologies	220311	-	130501	-	130501	130501	-
	Open and Distance Learning	220313	-	130501	-	-	-	-
	Performance Improvement and Human Resource Developmen	220317		130501				
Measurement & Statistics	Measurement & Statistics	220301	-	130603	-	130603	130603	-
Counseling Psychology & Human Systems	Career Counseling	220314	-	131101	-	131101	-	-
	Mental Health Counseling	220315	-	131101	-	131101	-	-
	School Counseling	220316	-	131101	-	131101	-	-
	School Psychology	220305	-	131101	-	131101	-	-
	Combined Prog-Counseling Psychology & School Psychology	220309	-	-	-	-	131101	-
Rehabilitation Counseling	Rehabilitation Counseling	220326	-	-	-	512310	512310	-
Sport Management 128								
	Recreation and Leisure Services Administration +	220404	310301	-	-	-	-	-
Sport Management	Sport Management **	220410	310504	310504	-	-	310504	-
Educational Leadership & Policy Studies 129								
Research & Evaluation Methods	Program Evaluation	220601	-	130601	-	-	130601	-
Higher Education	Higher Education	220602	-	130406	-	130406	130406	-
Educational Leadership and Policy	Educational Leadership/Administration	220604	-	130401	-	130401	130401	-
	Educational Policy, Planning and Analysis	220605	-	130401	-	130401	130401	-
	Education Policy & Evaluation	220614	-	130401	-	130401	130401	-
Foundations of Education	Sociocultural and International Development Education Studie	220609	-	130901	-	130901	130901	-
	Social Historical and Philosophical Foundations of Education	220613	-	130901	-	130901	130901	-
HUMAN SCIENCES								
Retail Merchandising & Product Development 13	4							
Clothing, Textiles, & Merchandising	Apparel Design & Technology	252020	190901	190901	-	-	-	-
	Apparel Design	252025	-	-	-	-	<190101>	-
	Merchandising	252030	190901	190901	-	-	-	-
	Retail Merchandising	252035	-	-	-	-	<190101>	-
	Textiles	252040	190901	190901	-	-	-	-
	Textile Product Development	252045	-	-	-	-	<190101>	-
	Retail Merchandising and Product Development	252070	190901	-	-	-	-	-
	Global Merchandising and Product Development	252080	-	190901	-	-	-	-
Retail, Merchandising & Product Development		252021	190901	190901	-	-	-	-
	Merchandising	252031	190901	190901	-	-	-	-
	Textiles	252041	190901	190901	-	-	-	-
	Retail Merchandising and Product Development	252071	190901	-	-	-	-	-
	Global Merchandising and Product Development	252081	-	190901	-	-	-	-
Nutrition, Food & Exercise Science 135								
Food & Nutrition	Dietetics	254410	513101	-	-	-	-	-
	Food & Nutrition Science	254440	513101	-	-	-	-	-
	Nutrition & Food Science	254445	-	513101	-	-	<190101>	-
Dietetics	Dietetics	254411	513102	-	-	-	-	-
Athletic Training	Athletic Training+	254491	510913	-	-	-	-	-
Exercise Science	Exercise Science	254455	310505	_	-	-	-	-
	Sports Sciences	254456	-	310505	-	-	-	-
	Exercise Physiology	254450	-	310505	-	310505	310505	_
	Sports Nutrition	254457	-	310505	-	-	-	-
	Exercise Science	254451	260908	_	_	_	_	_
Exercise Science		254452	-	260908	_	_	_	_
Exercise Science	Sports Sciences							
Exercise Science	Sports Sciences Exercise Physiology		-	260908	_	260908	260908	-
Exercise Science	Sports Sciences Exercise Physiology Sports Nutrition	254453 254454	-	260908 260908	-	260908 -	260908 -	-
	Exercise Physiology Sports Nutrition	254453 254454	- - 260908		<u>-</u> -	260908 - -	260908 - -	-
Exercise Science Exercise Physiology	Exercise Physiology Sports Nutrition Exercise Science	254453 254454 254465	260908	260908 -	- - -	260908 - - -	260908 - - -	-
	Exercise Physiology Sports Nutrition Exercise Science Sports Sciences	254453 254454 254465 254466	- - 260908 -	260908 - 260908	- - -	-	- - -	- - -
	Exercise Physiology Sports Nutrition Exercise Science Sports Sciences Exercise Physiology	254453 254454 254465 254466 254467	260908 - -	260908 - 260908 260908	- - - -	260908 - - - - 260908	260908 - - - 260908	-
Exercise Physiology	Exercise Physiology Sports Nutrition Exercise Science Sports Sciences	254453 254454 254465 254466 254467 254468	260908	260908 - 260908	- - - -	-	- - -	- - - -
	Exercise Physiology Sports Nutrition Exercise Science Sports Sciences Exercise Physiology	254453 254454 254465 254466 254467	260908	260908 - 260908 260908	- - - - -	-	- - -	- - - - -

COLLEGE/DEPARTMENT		Major	Dec	rree Leve	l Offered	at FSII b	y Degree (TIP
BOG Approved Degree Program	Name of Major	Code	_				DOCT	
Family 9 Child Saint and 120								
Family & Child Sciences 136 Family and Child Sciences	Family and Child Sciences	255315	190701	190701	_	_	_	_
rammy and omit october	Family Relations	255312	-	-	_	_	<190101>	_
	Child Development	255320	-	-	_	_	<190101>	_
M 1 E 1 - Th	•							
Marriage and Family Therapy	Marriage & Family Therapy	255360	-	-	-	-	511505	
Human Sciences Interdepartmental Human Sciences	Human Sciences (not published at D)	250010					190101	
Truman Sciences	Truman sciences (not published at D)	230010	_	-	-	-	170101	-
NURSING								
Nursing 140								
Nursing	Nursing+	247310	513801	513801	-	-	-	-
	Nursing (RN-BSN)	247312	513801	-	-	-	-	-
	Nursing - Accelerated BSN	247313	513801	-	-	-	-	-
	Nursing - Nurse Educator	247315	-	513801	-	-	-	-
	Nurse Leader	247316	-	513801	-	-		-
Doctor of Nursing Practice	Nursing Practice - Health Systems Leadership	247320	-	-	-	-	513818	-
	Nursing Practice - Family Nurse Practitioner	247321	-	-	-	-	513818	-
CRIMINOLOGY & CRIMINAL JUSTICE								
Criminology & Criminal Justice 141								
Criminology	Criminology	349410	430104	430104	-	-	430104	-
	Criminal Justice Studies	349411	-	430104	-	-	-	-
<note: degree="" joint=""></note:>	Criminology and Social Work	347773	-	430104	-	-	-	-
<note: degree="" joint=""></note:>	Criminology and Public Administration	347775	-	430104	-	-	-	-
Computer Criminology	Computer Criminology	349412	430116	-	-	-	-	-
	Computer Criminology - Computer Science	116660	430116	430116	-	-	-	-
SOCIAL WORK			Jacobs	January	J.	Jeses	L	
Social Work 142								
Social Work	Social Work	338910		440701	-	-	440701	-
	Social Work, BSW**	338911	440701	-	-	-	-	-
<note: degree="" joint=""></note:>	Social Work and Public Administration	337772	-	440701	-	-	-	-
<note: degree="" joint=""></note:>	Social Work and Criminology	337773	-	440701	-	-	-	-
<note: degree="" joint=""></note:>	Social Work and Business Administration	337774	-	440701	-	-	-	-
LAW								
Law 144								
Law	Law	313410	-	-	-	-	-	220101
<note: degree="" joint=""></note:>	Law (Business)	313411	-	-	-	-	-	220101
<note: degree="" joint=""></note:>	Law (Economics)	313412	-	-	-	-	-	220101
<note: degree="" joint=""></note:>	Law (International Affairs)	313413	-	-	-	-	-	220101
<note: degree="" joint=""></note:>	Law (Public Administration)	313414	-	-	-	-	-	220101
<note: degree="" joint=""></note:>	Law (Urban & Regional Planning)	313415	-	-	-	-	-	220101
<note: degree="" joint=""></note:>	Law (Social Work)	313416	-	-	-	_	-	220101
<note: degree="" joint=""></note:>								220101
Tite: John degree-	Law (Library and Information Studies)	313417	-	-	-	-	-	
<note: degree="" joint=""></note:>	* *	313417 313418	-	-	-	-	-	220101
	Law (Family and Child Sciences)		- - -	- - -	-	- - -	-	220101 220101
<note: degree="" joint=""></note:>	Law (Family and Child Sciences) Law (Sport Management)	313418	- - -	- - -	- - -	- - -	- - -	
<note: degree="" joint=""> <note: degree="" joint=""></note:></note:>	Law (Family and Child Sciences)	313418 313419	-	- - - - 220201	- - - -	- - -	- - - -	220101
<note: degree="" joint=""> <note: degree="" joint=""> <note: degree="" joint=""></note:></note:></note:>	Law (Family and Child Sciences) Law (Sport Management) Law (Aquatic Environmental Science)	313418 313419 313422	- - - -	- - - 220201 220202	- - - -	- - - -	- - - -	220101
<note: degree="" joint=""> <note: degree="" joint=""> <note: degree="" joint=""> Law</note:></note:></note:>	Law (Family and Child Sciences) Law (Sport Management) Law (Aquatic Environmental Science) Juris Master	313418 313419 313422 313423	- - - - -		- - - - -	- - - - -	- - - - -	220101
<note: degree="" joint=""> <note: degree="" joint=""> <note: degree="" joint=""> Law American Law for Foreign Lawyers Environmental Law and Policy</note:></note:></note:>	Law (Family and Child Sciences) Law (Sport Management) Law (Aquatic Environmental Science) Juris Master American Law for Foreign Lawyers	313418 313419 313422 313423 313420		220202	- - - - -	- - - - - -	- - - - - -	220101
<note: degree="" joint=""> <note: degree="" joint=""> <note: degree="" joint=""> <note: degree="" joint=""> Law American Law for Foreign Lawyers Environmental Law and Policy SOCIAL SCIENCE & PUBLIC POLICY</note:></note:></note:></note:>	Law (Family and Child Sciences) Law (Sport Management) Law (Aquatic Environmental Science) Juris Master American Law for Foreign Lawyers	313418 313419 313422 313423 313420	-	220202	- - - - -	- - - - - - -	- - - - - -	220101
<note: degree="" joint=""> <note: degree="" joint=""> <note: degree="" joint=""> <law &="" 164<="" american="" and="" economics="" environmental="" for="" foreign="" law="" lawyers="" policy="" public="" science="" social="" td=""><td>Law (Family and Child Sciences) Law (Sport Management) Law (Aquatic Environmental Science) Juris Master American Law for Foreign Lawyers Environmental Law and Policy</td><td>313418 313419 313422 313423 313420 313421</td><td>- - -</td><td>220202 220207</td><td>- - - - -</td><td>- - - - - - -</td><td>- - - - - - -</td><td>220101</td></law></note:></note:></note:>	Law (Family and Child Sciences) Law (Sport Management) Law (Aquatic Environmental Science) Juris Master American Law for Foreign Lawyers Environmental Law and Policy	313418 313419 313422 313423 313420 313421	- - -	220202 220207	- - - - -	- - - - - - -	- - - - - - -	220101
<note: degree="" joint=""> <note: degree="" joint=""> <note: degree="" joint=""> <note: degree="" joint=""> Law American Law for Foreign Lawyers Environmental Law and Policy SOCIAL SCIENCE & PUBLIC POLICY</note:></note:></note:></note:>	Law (Family and Child Sciences) Law (Sport Management) Law (Aquatic Environmental Science) Juris Master American Law for Foreign Lawyers Environmental Law and Policy Economics**	313418 313419 313422 313423 313420 313421	450601	220202	- - - - - - -	-	450601	220101
<note: degree="" joint=""> <note: degree="" joint=""> <note: degree="" joint=""> <law &="" 164="" american="" and="" economics="" economics<="" environmental="" for="" foreign="" law="" lawyers="" policy="" public="" science="" social="" td=""><td>Law (Family and Child Sciences) Law (Sport Management) Law (Aquatic Environmental Science) Juris Master American Law for Foreign Lawyers Environmental Law and Policy Economics** Applied Economics**</td><td>313418 313419 313422 313423 313420 313421 322210 322211</td><td>- - -</td><td>220202 220207 450601</td><td></td><td></td><td>450601</td><td>220101</td></law></note:></note:></note:>	Law (Family and Child Sciences) Law (Sport Management) Law (Aquatic Environmental Science) Juris Master American Law for Foreign Lawyers Environmental Law and Policy Economics** Applied Economics**	313418 313419 313422 313423 313420 313421 322210 322211	- - -	220202 220207 450601			450601	220101
<note: degree="" joint=""> <note: degree="" joint=""> <note: degree="" joint=""> <note: degree="" joint=""> Law American Law for Foreign Lawyers Environmental Law and Policy SOCIAL SCIENCE & PUBLIC POLICY Economics 164 Economics Applied Economics</note:></note:></note:></note:>	Law (Family and Child Sciences) Law (Sport Management) Law (Aquatic Environmental Science) Juris Master American Law for Foreign Lawyers Environmental Law and Policy Economics**	313418 313419 313422 313423 313420 313421	- - - 450601 450601	220202 220207	-		450601	220101
<note: degree="" joint=""> <note: degree="" joint=""> <note: degree="" joint=""> <law &="" 164="" american="" and="" economics="" economics<="" environmental="" for="" foreign="" law="" lawyers="" policy="" public="" science="" social="" td=""><td>Law (Family and Child Sciences) Law (Sport Management) Law (Aquatic Environmental Science) Juris Master American Law for Foreign Lawyers Environmental Law and Policy Economics** Applied Economics**</td><td>313418 313419 313422 313423 313420 313421 322210 322211</td><td>- - - 450601 450601</td><td>220202 220207 450601</td><td>- - - - - - - - - - - - - - - - - - -</td><td>- - - - - - - - -</td><td>450601</td><td>220101</td></law></note:></note:></note:>	Law (Family and Child Sciences) Law (Sport Management) Law (Aquatic Environmental Science) Juris Master American Law for Foreign Lawyers Environmental Law and Policy Economics** Applied Economics**	313418 313419 313422 313423 313420 313421 322210 322211	- - - 450601 450601	220202 220207 450601	- - - - - - - - - - - - - - - - - - -	- - - - - - - - -	450601	220101
<note: degree="" joint=""> <note: degree="" joint=""> <note: degree="" joint=""> <note: degree="" joint=""> Law American Law for Foreign Lawyers Environmental Law and Policy SOCIAL SCIENCE & PUBLIC POLICY Economics 164 Economics Applied Economics</note:></note:></note:></note:>	Law (Family and Child Sciences) Law (Sport Management) Law (Aquatic Environmental Science) Juris Master American Law for Foreign Lawyers Environmental Law and Policy Economics** Applied Economics**	313418 313419 313422 313423 313420 313421 322210 322211	- - - 450601 450601	220202 220207 450601	- - - - - - - -	- - - - - - - -	- - - - - - - 450601 - - 450701	220101
<note: degree="" joint=""> <note: degree="" joint=""> <note: degree="" joint=""> <note: degree="" joint=""> Law American Law for Foreign Lawyers Environmental Law and Policy SOCIAL SCIENCE & PUBLIC POLICY Economics 164 Economics Applied Economics Geography 166</note:></note:></note:></note:>	Law (Family and Child Sciences) Law (Sport Management) Law (Aquatic Environmental Science) Juris Master American Law for Foreign Lawyers Environmental Law and Policy Economics** Applied Economics** Applied Economics**	313418 313419 313422 313423 313420 313421 322210 322211 322215 324610 324620	450601 - 450601	220202 220207 450601 - 450602 450701 -			-	220101
<note: degree="" joint=""> <note: degree="" joint=""> <note: degree="" joint=""> <note: degree="" joint=""> Law American Law for Foreign Lawyers Environmental Law and Policy SOCIAL SCIENCE & PUBLIC POLICY Economics 164 Economics Applied Economics Geography 166</note:></note:></note:></note:>	Law (Family and Child Sciences) Law (Sport Management) Law (Aquatic Environmental Science) Juris Master American Law for Foreign Lawyers Environmental Law and Policy Economics** Applied Economics** Applied Economics** Geography	313418 313419 313422 313423 313420 313421 322210 322211 322215	450601 450601 - 450701	220202 220207 450601 - 450602			-	220101
<note: degree="" joint=""> <note: degree="" joint=""> <note: degree="" joint=""> <note: degree="" joint=""> Law American Law for Foreign Lawyers Environmental Law and Policy SOCIAL SCIENCE & PUBLIC POLICY Economics 164 Economics Applied Economics Geography 166</note:></note:></note:></note:>	Law (Family and Child Sciences) Law (Sport Management) Law (Aquatic Environmental Science) Juris Master American Law for Foreign Lawyers Environmental Law and Policy Economics** Applied Economics** Applied Economics** Geography Environmental Studies	313418 313419 313422 313423 313420 313421 322210 322211 322215 324610 324620	450601 450601 - 450701	220202 220207 450601 - 450602 450701 -			-	220101
<note: degree="" joint=""> <note: degree="" joint=""> <note: degree="" joint=""> <law &="" 164="" 166="" american="" and="" applied="" economics="" environmental="" for="" foreign="" geographic="" geography="" information="" law="" lawyers="" policy="" public="" science="" science<="" social="" td=""><td>Law (Family and Child Sciences) Law (Sport Management) Law (Aquatic Environmental Science) Juris Master American Law for Foreign Lawyers Environmental Law and Policy Economics** Applied Economics** Applied Economics** Geography Environmental Studies Geographic Information Systems</td><td>313418 313419 313422 313423 313420 313421 322210 322211 322215 324610 324620 324630</td><td>450601 450601 - 450701</td><td>220202 220207 450601 - 450602 450701 - 450701</td><td></td><td></td><td>-</td><td>220101</td></law></note:></note:></note:>	Law (Family and Child Sciences) Law (Sport Management) Law (Aquatic Environmental Science) Juris Master American Law for Foreign Lawyers Environmental Law and Policy Economics** Applied Economics** Applied Economics** Geography Environmental Studies Geographic Information Systems	313418 313419 313422 313423 313420 313421 322210 322211 322215 324610 324620 324630	450601 450601 - 450701	220202 220207 450601 - 450602 450701 - 450701			-	220101
<note: degree="" joint=""> <note: degree="" joint=""> <note: degree="" joint=""> Law American Law for Foreign Lawyers Environmental Law and Policy SOCIAL SCIENCE & PUBLIC POLICY Economics 164 Economics Applied Economics Geography 166 Geography Geographic Information Science Urban & Regional Planning 167</note:></note:></note:>	Law (Family and Child Sciences) Law (Sport Management) Law (Aquatic Environmental Science) Juris Master American Law for Foreign Lawyers Environmental Law and Policy Economics** Applied Economics** Applied Economics** Geography Environmental Studies Geographic Information Systems Geographic Information Science	313418 313419 313422 313423 313420 313421 322210 322211 322215 324610 324620 324630 324640	450601 450601 - 450701 450701	220202 220207 450601 - 450602 450701 - 450701 450702			- - 450701 - -	220101
<note: degree="" joint=""> <note: degree="" joint=""> <note: degree="" joint=""> Law American Law for Foreign Lawyers Environmental Law and Policy SOCIAL SCIENCE & PUBLIC POLICY Economics 164 Economics Applied Economics Geography 166 Geography Geographic Information Science Urban & Regional Planning 167 Urban and Regional Planning</note:></note:></note:>	Law (Family and Child Sciences) Law (Sport Management) Law (Aquatic Environmental Science) Juris Master American Law for Foreign Lawyers Environmental Law and Policy Economics** Applied Economics** Applied Economics** Geography Environmental Studies Geographic Information Systems Geographic Information Science Urban and Regional Planning	313418 313419 313422 313423 313420 313421 322210 322211 322215 324610 324620 324630 324640	450601 450601 - 450701	220202 220207 450601 - 450602 450701 - 450702 040301			-	220101
<note: degree="" joint=""> <note: degree="" joint=""> <note: degree="" joint=""> Law American Law for Foreign Lawyers Environmental Law and Policy SOCIAL SCIENCE & PUBLIC POLICY Economics 164 Economics Applied Economics Geography 166 Geography Geography Information Science Urban & Regional Planning 167 Urban and Regional Planning <note: degree="" joint=""></note:></note:></note:></note:>	Law (Family and Child Sciences) Law (Sport Management) Law (Aquatic Environmental Science) Juris Master American Law for Foreign Lawyers Environmental Law and Policy Economics** Applied Economics** Applied Economics** Geography Environmental Studies Geographic Information Systems Geographic Information Science Urban and Regional Planning Urban and Regional Planning/ Public Health	313418 313419 313422 313423 313420 313421 322210 322211 322215 324610 324620 324630 324640	450601 450601 - 450701 450701	220202 220207 450601 - 450602 450701 - 450701 450702			- - 450701 - -	220101
<note: degree="" joint=""> <note: degree="" joint=""> <note: degree="" joint=""> Law American Law for Foreign Lawyers Environmental Law and Policy SOCIAL SCIENCE & PUBLIC POLICY Economics 164 Economics Applied Economics Geography 166 Geography Geography Information Science Urban & Regional Planning 167 Urban and Regional Planning <note: degree="" joint=""> <note: degree="" joint=""></note:></note:></note:></note:></note:>	Law (Family and Child Sciences) Law (Sport Management) Law (Aquatic Environmental Science) Juris Master American Law for Foreign Lawyers Environmental Law and Policy Economics** Applied Economics** Applied Economics** Geography Environmental Studies Geographic Information Systems Geographic Information Science Urban and Regional Planning	313418 313419 313422 313423 313420 313421 322210 322211 322215 324610 324620 324630 324640	450601 450601 - 450701 450701	220202 220207 450601 - 450602 450701 - 450702 040301			- - 450701 - -	220101
<note: degree="" joint=""> <note: degree="" joint=""> <note: degree="" joint=""> Law American Law for Foreign Lawyers Environmental Law and Policy SOCIAL SCIENCE & PUBLIC POLICY Economics 164 Economics Applied Economics Geography 166 Geography Geographic Information Science Urban & Regional Planning 167 Urban and Regional Planning <note: degree="" joint=""> <note: degree="" joint=""> <note: degree="" joint=""> <note: degree="" joint=""></note:></note:></note:></note:></note:></note:></note:>	Law (Family and Child Sciences) Law (Sport Management) Law (Aquatic Environmental Science) Juris Master American Law for Foreign Lawyers Environmental Law and Policy Economics** Applied Economics** Applied Economics** Geography Environmental Studies Geographic Information Systems Geographic Information Science Urban and Regional Planning Urban and Regional Planning/ Public Health	313418 313419 313422 313423 313420 313421 322210 322211 322215 324610 324620 324630 324640	450601 450601 - 450701 450701 - -	220202 220207 450601 - 450602 450701 - 450702 040301 040301			- - 450701 - -	220101
<note: degree="" joint=""> <note: degree="" joint=""> <note: degree="" joint=""> Law American Law for Foreign Lawyers Environmental Law and Policy SOCIAL SCIENCE & PUBLIC POLICY Economics 164 Economics Applied Economics Geography 166 Geography Geography Information Science Urban & Regional Planning 167 Urban and Regional Planning <note: degree="" joint=""> <note: degree="" joint=""></note:></note:></note:></note:></note:>	Law (Family and Child Sciences) Law (Sport Management) Law (Aquatic Environmental Science) Juris Master American Law for Foreign Lawyers Environmental Law and Policy Economics** Applied Economics** Applied Economics** Geography Environmental Studies Geographic Information Systems Geographic Information Science Urban and Regional Planning Urban and Regional Planning/ Public Health Urban and Regional Planning/ Demography	313418 313419 313422 313423 313420 313421 322210 322211 322215 324610 324620 324630 324640 329720 327770 327771	450601 450601 - 450701 450701 - -	220202 220207 450601 - 450602 450701 - 450702 040301 040301 040301			- - 450701 - -	220101

COLLEGE/DEPARTMENT		Major	Deg	gree Leve	Offered	at FSU by	Degree (CIP
BOG Approved Degree Program	Name of Major	Code	BACH	MAST	ADVM	SPEC	DOCT	PROF
P. P								
Political Science 168	P. V. A.	*****		151001			454004	
Political Science	Political Science	324910	451001	451001	-	-	451001	-
	Applied American Politics and Policy	324911	-	451001	-	-	-	-
Public Administration 170								
Public Administration	Public Administration	325110	_	440401	_	_	440401	_
<note: degree="" joint=""></note:>	Public Administration and Urban and Regional Planning	327777	_	040301	_	_	-	_
<note: degree="" joint=""></note:>	Public Administration and Health Policy Research	327778	_	440401				
<note: degree="" joint=""></note:>	Public Administration and Social Work	327772	_	440401	_	_	_	_
5 6		327775			-	-	-	-
<note: degree="" joint=""></note:>	Public Administration and Criminology	32///5	-	440401	-	-	-	-
Sociology 172								
Sociology	Sociology	329010	451101	451101	-	-	451101	-
	Applied Social Research	329011	-	451101	-	-	-	-
	Sociology of Aging and Health	329012	-	451101	-	-	-	-
D 1 474								
Demography 174	D 1	220010		450504				
Demography	Demography	328910	-	450501	-	-	-	-
<note: degree="" joint=""></note:>	Demography/ Urban and Regional Planning	327771	-	040301	-	-	-	-
Social Sciences Interdisciplinary								
Social Science	Social Science	328810	450101	450101	_	_	_	_
Latin-American & Caribbean Studies	Latin-American & Caribbean Studies	328820	050134	_	_	_	_	_
Parent I merican ee sambbean ottalee	Latin-American & Caribbean Studies/Business	328821	050134	_	_	_	_	_
Asian Studies	Asian Studies	321710	050104	050103				
Asian Studies	Asian Studies/Business	321710	050103	030103	-	-	-	-
AT a Tital	•			440404	-	-	-	-
<note: degree="" joint=""></note:>	Health Policy Research/ Public Administration	327778	-	440401	-	-	-	-
International Affairs	International Affairs	329910	450901	450901	-	-	-	-
<note: degree="" joint=""></note:>	International Affairs/ Urban & Regional Planning	327779	-	450901	-	-	-	-
Russian & East European Studies	Russian & East European Studies	328710	050105	050105	-	-	-	-
Public Health	Public Health	326120	-	512201	-	-	-	-
<note: degree="" joint=""></note:>	Public Health/ Urban and Regional Planning	327770	-	040301	-	-	-	-
African-American Studies	African American Studies	328110	050201	_	_	-	-	-
Attrican-Attrictican Studies	Timean Timenean Studies	0=00						
Affican-Afficican Studies	Titican / titicican otdics	0_0110						
COMMUNICATION AND INFORMATION	Afficial Afficient octobes	0_010						
	Afficial Afficient states							
COMMUNICATION AND INFORMATION	Media Production**	410103	090199	-	-	-	-	-
COMMUNICATION AND INFORMATION Communication 182				- -	- -	- -	- -	- -
COMMUNICATION AND INFORMATION Communication 182	Media Production**	410103	090199	- - 090199	- - -	- - -	- - 090199	- - -
COMMUNICATION AND INFORMATION Communication 182	Media Production** Advertising** Mass Communication	410103 410105	090199 090199	- -	- - -	- - -	- - 090199 090199	- - -
COMMUNICATION AND INFORMATION Communication 182	Media Production** Advertising** Mass Communication Speech Communication	410103 410105 410111 410112	090199 090199	- -	- - -	- - - -	090199	- - - -
COMMUNICATION AND INFORMATION Communication 182	Media Production** Advertising** Mass Communication Speech Communication Communication Theory & Research	410103 410105 410111 410112 410114	090199 090199 - -	- -	-	-		- - - -
COMMUNICATION AND INFORMATION Communication 182	Media Production** Advertising** Mass Communication Speech Communication Communication Theory & Research Media / Communication Studies**	410103 410105 410111 410112 410114 410115	090199 090199 - - - - 090199	- -	-	-	090199	- - - -
COMMUNICATION AND INFORMATION Communication 182	Media Production** Advertising** Mass Communication Speech Communication Communication Theory & Research Media / Communication Studies** Public Relations**	410103 410105 410111 410112 410114 410115 410120	090199 090199 - - - 090199	- -	-	-	090199	- - - - -
COMMUNICATION AND INFORMATION Communication 182	Media Production** Advertising** Mass Communication Speech Communication Communication Theory & Research Media / Communication Studies** Public Relations** Professional Communications** {Panama City Campus}	410103 410105 410111 410112 410114 410115 410120 410125	090199 090199 - - - - 090199	- - 090199 - - - -	-	-	090199	
COMMUNICATION AND INFORMATION Communication 182	Media Production** Advertising** Mass Communication Speech Communication Communication Theory & Research Media / Communication Studies** Public Relations** Professional Communications** {Panama City Campus} Integrated Marketing and Management Communication	410103 410105 410111 410112 410114 410115 410120 410125 410133	090199 090199 - - - 090199	- - - 090199 - - - - - - - 090199	-	-	090199	- - - - - - -
COMMUNICATION AND INFORMATION Communication 182	Media Production** Advertising** Mass Communication Speech Communication Communication Theory & Research Media / Communication Studies** Public Relations** Professional Communications** {Panama City Campus} Integrated Marketing and Management Communication Corporate and Public Communication {Panama City Campus}	410103 410105 410111 410112 410114 410115 410120 410125 410133 410135	090199 090199 - - - 090199 090199 090199	- - 090199 - - - - - - 090199 090199	-	-	090199	- - - - - - - -
COMMUNICATION AND INFORMATION Communication 182	Media Production** Advertising** Mass Communication Speech Communication Communication Theory & Research Media / Communication Studies** Public Relations** Professional Communications** Professional Communications** Integrated Marketing and Management Communication Corporate and Public Communication (Panama City Campus) Media and Communication Studies	410103 410105 410111 410112 410114 410115 410125 410125 410133 410135 410136	090199 090199 - - - 090199 090199 - -	- - - 090199 - - - - - - - 090199	-	-	090199	
COMMUNICATION AND INFORMATION Communication 182 Communication	Media Production** Advertising** Mass Communication Speech Communication Communication Theory & Research Media / Communication Studies** Public Relations** Professional Communications** {Panama City Campus} Integrated Marketing and Management Communication Corporate and Public Communication {Panama City Campus} Media and Communication Studies Digital Media Production***	410103 410105 410111 410112 410114 410115 410125 410133 410135 410136 410137	090199 090199 - - - 090199 090199 - - -	- - 090199 - - - - - - 090199 090199	-	-	090199	
COMMUNICATION AND INFORMATION Communication 182	Media Production** Advertising** Mass Communication Speech Communication Communication Theory & Research Media / Communication Studies** Public Relations** Professional Communications** {Panama City Campus} Integrated Marketing and Management Communication Corporate and Public Communication {Panama City Campus} Media and Communication Studies Digital Media Production** Advertising**	410103 410105 410111 410112 410114 410115 410125 410133 410135 410136 410137 410140	090199 090199 - - - 090199 090199 - - - - 090199 090199	- - 090199 - - - - - - 090199 090199	-	-	090199	
COMMUNICATION AND INFORMATION Communication 182 Communication	Media Production** Advertising** Mass Communication Speech Communication Communication Theory & Research Media / Communication Studies** Public Relations** Professional Communications** {Panama City Campus} Integrated Marketing and Management Communication Corporate and Public Communication {Panama City Campus} Media and Communication Studies Digital Media Production***	410103 410105 410111 410112 410114 410115 410125 410133 410135 410136 410137	090199 090199 - - - 090199 090199 - - -	- 090199 - - - - - - 090199 090199	-	-	090199	
COMMUNICATION AND INFORMATION Communication 182 Communication	Media Production** Advertising** Mass Communication Speech Communication Communication Theory & Research Media / Communication Studies** Public Relations** Professional Communications** {Panama City Campus} Integrated Marketing and Management Communication Corporate and Public Communication {Panama City Campus} Media and Communication Studies Digital Media Production** Advertising**	410103 410105 410111 410112 410114 410115 410125 410133 410135 410136 410137 410140	090199 090199 - - - 090199 090199 - - - - 090199 090199	- - 090199 - - - - - 090199 090199 - -	-	-	090199	
COMMUNICATION AND INFORMATION Communication 182 Communication	Media Production** Advertising** Mass Communication Speech Communication Communication Theory & Research Media / Communication Studies** Public Relations** Professional Communications** {Panama City Campus} Integrated Marketing and Management Communication Corporate and Public Communication {Panama City Campus} Media and Communication Studies Digital Media Production** Advertising** Public Relations**	410103 410105 410111 410112 410114 410115 410125 410125 410133 410136 410137 410140 410141	090199 090199 - - - 090199 090199 - - - - 090199 090900 090900	- 090199 - - - - 090199 090199 - -	-	-	090199	
COMMUNICATION AND INFORMATION Communication 182 Communication Professional Communication	Media Production** Advertising** Mass Communication Speech Communication Communication Theory & Research Media / Communication Studies** Public Relations** Professional Communications** {Panama City Campus} Integrated Marketing and Management Communication Corporate and Public Communication {Panama City Campus} Media and Communication Studies Digital Media Production** Advertising** Public Relations** Integrated Marketing and Management Communication	410103 410105 410111 410112 410114 410115 410125 410125 410133 410136 410137 410140 410141 410142	090199 090199 - - - 090199 090199 - - - - 090199 090900	- 090199 - - - - 090199 090199 - -	-	-	090199	
COMMUNICATION AND INFORMATION Communication 182 Communication Professional Communication	Media Production** Advertising** Mass Communication Speech Communication Communication Theory & Research Media / Communication Studies** Public Relations** Professional Communications** {Panama City Campus} Integrated Marketing and Management Communication Corporate and Public Communication {Panama City Campus} Media and Communication Studies Digital Media Production** Advertising** Public Relations** Integrated Marketing and Management Communication Media / Communication Studies**	410103 410105 410111 410112 410114 410115 410125 410125 410133 410136 410137 410140 410141 410142 410151	090199 090199 - - - 090199 090199 090199 - - - 090199 090900 090900	- 090199 - - - - 090199 090199 - - - 090900	-	-	090199	
COMMUNICATION AND INFORMATION Communication 182 Communication Professional Communication	Media Production** Advertising** Mass Communication Speech Communication Gommunication Theory & Research Media / Communication Studies** Public Relations** Professional Communications** {Panama City Campus} Integrated Marketing and Management Communication Corporate and Public Communication {Panama City Campus} Media and Communication Studies Digital Media Production** Advertising** Public Relations** Integrated Marketing and Management Communication Media / Communication Studies** Media and Communication Studies** Media and Communication Studies	410103 410105 410111 410112 410114 410115 410125 410125 410133 410135 410137 410140 410141 410142 410151 410152	090199 090199 - - 090199 090199 - - - 090199 090900 090900 090900		-	-	090199	
COMMUNICATION AND INFORMATION Communication 182 Communication Professional Communication Communication & Digital Media Studies	Media Production** Advertising** Mass Communication Speech Communication Communication Theory & Research Media / Communication Studies** Public Relations** Professional Communications** {Panama City Campus} Integrated Marketing and Management Communication Corporate and Public Communication {Panama City Campus} Media and Communication Studies Digital Media Production** Public Relations** Integrated Marketing and Management Communication Media / Communication Studies** Media and Communication Studies Digital Media Production**	410103 410105 410111 410112 410114 410115 410120 410125 410133 410135 410137 410140 410141 410142 410151 410152 410153	090199 090199 - - 090199 090199 090199 - - - 090199 090900 090900 - 090702		-	-	090199	
COMMUNICATION AND INFORMATION Communication 182 Communication Professional Communication	Media Production** Advertising** Mass Communication Speech Communication Communication Theory & Research Media / Communication Studies** Public Relations** Professional Communications** {Panama City Campus} Integrated Marketing and Management Communication Corporate and Public Communication {Panama City Campus} Media and Communication Studies Digital Media Production** Public Relations** Integrated Marketing and Management Communication Media / Communication Studies** Media and Communication Studies Digital Media Production**	410103 410105 410111 410112 410114 410115 410120 410125 410133 410135 410137 410140 410141 410142 410151 410152 410153	090199 090199 - - 090199 090199 090199 - - - 090199 090900 090900 - 090702		-	-	090199	
COMMUNICATION AND INFORMATION Communication 182 Communication Professional Communication Communication & Digital Media Studies	Media Production** Advertising** Mass Communication Speech Communication Communication Theory & Research Media / Communication Studies** Public Relations** Professional Communications** {Panama City Campus} Integrated Marketing and Management Communication Corporate and Public Communication {Panama City Campus} Media and Communication Studies Digital Media Production** Public Relations** Integrated Marketing and Management Communication Media / Communication Studies** Media and Communication Studies Digital Media Production**	410103 410105 410111 410112 410114 410115 410120 410125 410133 410135 410137 410140 410141 410142 410151 410152 410153	090199 090199 - - 090199 090199 090199 - - - 090199 090900 090900 - 090702		-	-	090199	
COMMUNICATION AND INFORMATION Communication 182 Communication Professional Communication Communication & Digital Media Studies Communication Science and Disorders 183 Communication Science & Disorders	Media Production** Advertising** Mass Communication Speech Communication Communication Theory & Research Media / Communication Studies** Public Relations** Professional Communications** {Panama City Campus} Integrated Marketing and Management Communication Corporate and Public Communication {Panama City Campus} Media and Communication Studies Digital Media Production** Advertising** Public Relations** Integrated Marketing and Management Communication Media / Communication Studies** Media and Communication Studies** Media and Communication Studies Digital Media Production** Public Interest Media & Communication	410103 410105 410111 410112 410114 410115 410125 410133 410135 410136 410137 410140 410141 410142 410151 410152 410153 410154	090199 090199 - - - 090199 090199 090199 - - - 090199 090900 090900 - 090702 -	- 090199 - - - - 090199 090199 - - - 090702 - 090702		-	090199 090199	
COMMUNICATION AND INFORMATION Communication 182 Communication Professional Communication Communication & Digital Media Studies Communication Science and Disorders 183 Communication Science & Disorders Library and Information Studies 138	Media Production** Advertising** Mass Communication Speech Communication Gommunication Theory & Research Media / Communication Studies** Public Relations** Professional Communications** {Panama City Campus} Integrated Marketing and Management Communication Corporate and Public Communication {Panama City Campus} Media and Communication Studies Digital Media Production** Public Relations** Integrated Marketing and Management Communication Media / Communication Studies** Media and Communication Studies Digital Media Production** Public Interest Media & Communication Communication Science & Disorders***	410103 410105 410111 410112 410114 410115 410125 410133 410133 410137 410140 410141 410142 410151 410152 410153 410153	090199 090199 - - - 090199 090199 090199 - - - 090199 090900 090900 - 090702 -				090199 090199 - - - - - - - - - - - - - - - - - -	
COMMUNICATION AND INFORMATION Communication 182 Communication Professional Communication Communication & Digital Media Studies Communication Science and Disorders 183 Communication Science & Disorders	Media Production** Advertising** Mass Communication Speech Communication Communication Theory & Research Media / Communication Studies** Public Relations** Professional Communications** {Panama City Campus} Integrated Marketing and Management Communication Corporate and Public Communication {Panama City Campus} Media and Communication Studies Digital Media Production** Advertising** Public Relations** Integrated Marketing and Management Communication Media / Communication Studies** Media and Communication Studies Digital Media Production** Public Interest Media & Communication Communication Science & Disorders***	410103 410105 410111 410112 410114 410115 410125 410133 410135 410136 410137 410140 410141 410142 410151 410152 410153 410153 410154	090199 090199 - - 090199 090199 - - - 090199 090900 090900 - 090702 - 090702 -				090199 090199 - - - - - - - - - - - - - - - - - -	
COMMUNICATION AND INFORMATION Communication 182 Communication Professional Communication Communication & Digital Media Studies Communication Science and Disorders 183 Communication Science & Disorders Library and Information Studies 138	Media Production** Advertising** Mass Communication Speech Communication Communication Theory & Research Media / Communication Studies** Public Relations** Professional Communications** {Panama City Campus} Integrated Marketing and Management Communication Corporate and Public Communication {Panama City Campus} Media and Communication Studies Digital Media Production** Advertising** Public Relations** Integrated Marketing and Management Communication Media / Communication Studies** Media and Communication Studies Digital Media Production** Public Interest Media & Communication Communication Science & Disorders** Library Studies Information Studies	410103 410105 410111 410112 410114 410115 410125 410133 410135 410136 410137 410140 410141 410142 410151 410152 410153 410153 410154	090199 090199 - - - 090199 090199 090199 - - - 090199 090900 090900 - 090702 -				090199 090199 - - - - - - - - - - - - - - - - - -	
COMMUNICATION AND INFORMATION Communication 182 Communication Professional Communication Communication & Digital Media Studies Communication Science and Disorders 183 Communication Science & Disorders Library and Information Studies 138	Media Production** Advertising** Mass Communication Speech Communication Communication Theory & Research Media / Communication Studies** Public Relations** Professional Communications** {Panama City Campus} Integrated Marketing and Management Communication Corporate and Public Communication {Panama City Campus} Media and Communication Studies Digital Media Production** Advertising** Public Relations** Integrated Marketing and Management Communication Media / Communication Studies** Media and Communication Studies Digital Media Production** Public Interest Media & Communication Communication Science & Disorders***	410103 410105 410111 410112 410114 410115 410125 410133 410135 410136 410137 410140 410141 410142 410151 410152 410153 410153 410154	090199 090199 - - 090199 090199 - - - 090199 090900 090900 - 090702 - 090702 -				090199 090199 - - - - - - - - - - - - - - - - - -	
COMMUNICATION AND INFORMATION Communication 182 Communication Professional Communication Communication & Digital Media Studies Communication Science and Disorders 183 Communication Science & Disorders Library and Information Studies 138	Media Production** Advertising** Mass Communication Speech Communication Communication Theory & Research Media / Communication Studies** Public Relations** Professional Communications** {Panama City Campus} Integrated Marketing and Management Communication Corporate and Public Communication {Panama City Campus} Media and Communication Studies Digital Media Production** Advertising** Public Relations** Integrated Marketing and Management Communication Media / Communication Studies** Media and Communication Studies Digital Media Production** Public Interest Media & Communication Communication Science & Disorders** Library Studies Information Studies	410103 410105 410111 410112 410114 410115 410125 410133 410135 410136 410137 410140 410141 410142 410151 410152 410153 410153 410154	090199 090199 - - 090199 090199 - - - 090199 090900 090900 - 090702 - 510204		- - - - - - - - - - - - - - - - - - -		090199 090199 - - - - - - - - - - - - - - - - - -	
COMMUNICATION AND INFORMATION Communication 182 Communication Professional Communication Communication & Digital Media Studies Communication Science and Disorders 183 Communication Science & Disorders Library and Information Studies 138	Media Production** Advertising** Mass Communication Speech Communication Communication Theory & Research Media / Communication Studies** Public Relations** Professional Communications** {Panama City Campus} Integrated Marketing and Management Communication Corporate and Public Communication {Panama City Campus} Media and Communication Studies Digital Media Production** Advertising** Public Relations** Integrated Marketing and Management Communication Media / Communication Studies** Media and Communication Studies Digital Media Production** Public Interest Media & Communication Communication Science & Disorders** Library Studies Information Studies Information Studies/School Media	410103 410105 410111 410112 410114 410115 410125 410133 410135 410137 410140 410141 410142 410151 410152 410153 410154 418510	090199 090199 - - 090199 090199 - - - 090199 090900 090900 - 090702 - 510204		- - - - - - - - - - - - - - - - - - -		090199 090199 - - - - - - - - - - - - - - - - - -	
COMMUNICATION AND INFORMATION Communication 182 Communication Professional Communication Communication & Digital Media Studies Communication Science and Disorders 183 Communication Science & Disorders Library and Information Studies 138 Library & Information Studies	Media Production** Advertising** Mass Communication Speech Communication Communication Theory & Research Media / Communication Studies** Public Relations** Professional Communications** {Panama City Campus} Integrated Marketing and Management Communication Corporate and Public Communication {Panama City Campus} Media and Communication Studies Digital Media Production** Advertising** Public Relations** Integrated Marketing and Management Communication Media / Communication Studies** Media and Communication Studies Digital Media Production** Public Interest Media & Communication Communication Science & Disorders** Library Studies Information Studies Information Studies/School Media {Information Technology, Prerequisites Incomplete}	410103 410105 410111 410112 410114 410115 410125 410133 410135 410137 410140 410141 410142 410151 410153 410153 410154 418510 416520 416520 416521 416597	090199 090199 - - - 090199 090199 090199 090900 090900 - 090702 - 510204		- - - - - - - - - - - - - - - - - - -		090199 090199 - - - - - - - - - - - - - - - - - -	

LLEGE/DEPARTMENT		Major	Deg	gree Leve	Offered a	at FSU by	Degree (CIP
BOG Approved Degree Program	Name of Major	Code	BACH	MAST	ADVM	SPEC	DOCT	PRO
OFFICE I BIOTHER A BITC								
TION PICTURE ARTS Motion Picture Arts 185								
Motion Picture Arts	Motion Picture Arts - Production++	400102	500602	500602	_	_	_	_
Titolio Titolio	Animation and Digital Arts++	400103	500602	-	_	_	_	_
Motion Picture Arts - Writing	Motion Picture Arts - Writing	400111	-	500504	-	-	-	-
SIC								
fusic 187		4.40.00	#00004	5 00004				
Music - Liberal Arts	Music - Liberal Arts++	449300	500901	500901	-	-	-	-
	Jazz Sacred Music	449320 449321	500901 500901	-	-	-	-	-
	Commercial Music	449322	500901	-	_	_	-	
Music Performance	Music Performance++	447210	500903	500903	_	-	500903	
	Brass Performance++	447231	500903	500903	-	-	500903	
	Harp Performance++	447232	500903	500903	-	-	500903	
	Organ Performance++	447233	500903	500903	-	-	500903	-
	Percussion Performance++	447234	500903	500903	-	-	500903	
	Piano Performance++	447235	500903	500903	-	-	500903	-
	String Performance++	447236	500903	500903	-	-	500903	
	Voice Performance++	447237	500903	500903	-	-	500903	
	Woodwind Performance++	447238	500903	500903	-	-	500903	
	Harpsichord Performance++ Jazz Studies	447239 447221	500903	500903 500903	-	-	500903	
	Choral Conducting	447280	-	500903	-	-	-	
	Instrumental Conducting	447281	_	500903	_	_	_	
	Accompanying	447285	_	500903	-	-	_	
	Music Theatre - Music++	447290	500903	500903	-	-	-	
	Piano Pedagogy++	447209	500903	500903	-	-	-	
	Guitar Performance++	447241	500903	-	-	-	-	
Music Theory and Composition	Music Composition++	447220	500904	500904	-	-	500904	
	Music Theory	447270	500904	500904	-	-	500904	
Musicology	Musicology	447271	-	500905	-	-	500905	
Opera Production	Opera	447240	-	500908	-	-	-	-
) (T)	Opera Production	447242	-	500908	-	-	-	
Music Therapy Music Education	Music Therapy++ Music Education**	447260 447250	512305 131312	512305 131312	-	-	131312	-
Music Education	Choral Music Education**	447251	131312	131312	-	-	131312	
	Instrumental Music Education**	447252	131312	_	_	_	-	
Arts Administration {also in Art Education}	Arts Administration - Music	447208	-	501002	-	-	-	-
E ARTS								
heatre 189								
Theatre	Theatre++	428010	500501	500501	-	-	500501	-
	Costume Design	428015	-	500501	-	-	-	-
	Acting++ Directing	428020 428025	500501	500501 500501	-	-	-	
	Lighting Design	428025 428035	-	500501	-	-	-	
	Scenic Design	428040	_	500501	_	_	-	
	Technical Production	428045	_	500501	_	-	_	
	Theatre Management	428050	_	500501	_	-	-	
	MS for Theatre Educators	428060	-	500501	-	-	-	
	Musical Theatre - Theatre++	428080	500501	-	-	-	-	
	Music Theatre - Theatre	428081	500501	-	-	-	-	
terior Design 192								
Interior Design	Interior Design**	422610	500408	500408	_	_	_	
	Interior Design/MFA	422612		500408				
. 100								
t 196 Studio Art	Studio Art++	420610	500702	500702				
Studio Ait	Studio Art BA	420620	500702	-	-	-	-	
Graphic Design	Graphic Design	420630	500409	-	-	-	-	-
	-							
chool of Dance 194								
Dance	Dance++	422810	500301	500301	-	-	-	-
	Studio and Related Studies	422812	-	500301	-	-	-	-
	American Dance Studies	422813	-	500301	-	-	-	-
rt History 193								
History & Criticism of Art	Art History	420810	500703	500703	-	-	500703	-
·	Museum and Cultural Heritage Studies	420811	-	500703	-	-	-	-

COLLEGE/DEPARTMENT		Major	Des	ree Level	Offered :	at FSU by	Degree (CIP
BOG Approved Degree Program	Name of Major	Code	•		ADVM		_	
Art Education 197								
Art Education Art Education	Art Education	420711	131302	131302	_	131302	131302	_
	Art Teaching	420714	-	131302	_	-	-	_
Arts Administration {also in Music}	Arts Administration - Art	420712	-	501002	-	_	-	-
Art Therapy	Art Therapy	420713		512301	-	-	-	-
ENGINEERING								
Chemical & Biomedical 214								
Chemical Engineering	Chemical Engineering	556010	140701	140701	-	-	140701	-
	Chemical - Environmental Engineering	556011	140701	-	-	-	-	-
	Chemical - Bioengineering	556012	140701	-	-	-	-	-
	Chemical - Materials Engineering	556013	140701	-	-	-	-	-
	Chemical - Biomedical Engineering	556014	140701	-	-	-	-	-
Biomedical Engineering	Biomedical Engineering	556080	-	140501	-	-	140501	-
Civil and Environmental Engineering 215								
Civil Engineering	Civil Engineering	555010	140801	140801	-	-	140801	-
	Environmental Engineering-Civil	555020	140801	-	-	-	-	-
	Civil Engineering - MEng	555030	-	140801	-	-	-	-
Electrical and Computer Engineering 216								
Electrical Engineering	Electrical Engineering	558010	141001	141001			141001	
Computer Engineering	Computer Engineering	558020	140901	141001	-	-	141001	-
	Computer Engineering	330020	140701	_	_	_	_	-
Industrial and Manufacturing Engineering 217								
Industrial Engineering	Industrial Engineering	557010	143501	143501	-	-	143501	-
	Engineering Management	557011	-	143501	-	-	-	-
	Global Manufacturing Engineering Management in Orthodontics and Prosthetics	557012 557013	-	143501 143501	-	-	-	-
	Engineering Management in Orthodonides and Frostreties	337013	_	143301	_	_	_	-
Mechanical Engineering 218								
Mechanical Engineering	Mechanical Engineering	554010	141901	141901	-	-	141901	-
	Computational Materials Science and Mechanics	554011	-	-	-	-	141901	
	Sustainable Energy	554012	-	141901	-	-	-	-
MEDICINE								
Medicine 200								
Medicine	Medicine	621201	-	-	-	-	-	511201
Health Sciences Interdisciplinary								
Biomedical Sciences	Biomedical Sciences	620100	-	-	-	-	260102	-
	Research in Biomedical Sciences	620101	-	260102	-	-	-	-
	Bridge to Clinical Medicine	620102	-	260102	-	-	-	-
	Neuroscience BMS	620110	-	-	-	-	260102	-
APPLIED STUDIES & SL. S.								
APPLIED STUDIES (Panama City Campus)	Recreation and Leisure Services Administration +	471004	210201					
Recreation & Leisure Services Administration		461004	310301 210201	-	-	-	-	-
D 2 7 1 1 1 1 1 1 1 1 1 1 1 1 1 1 1 1 1 1	{Recreation and Leisure Services Administration Mapping}	461064	310301	-	-	-	-	-
Recreation, Tourism, and Events	Recreation, Tourism, and Events	461005	310301	-	-	-	-	-
D.11: 0.6 10 1	Recreation, Tourism, and Events - Mapping	461065	310301	-	-	-	-	-
Public Safety and Security	Police Science	462011	430107	-	-	-	-	-
	Law Enforcement Operations	462012	430107	-	-	-	-	-
	Law Enforcement Intelligence	462013	430107	-	-	-	-	-
B 6 1 10 11	Crime Scene Investigations	462014	430107	-	-	-	-	-
Professional Communication	Professional Communication (P.C. Campus Only)	463001	090900	-	-	-	-	-
Corporate & Public Communication	Corporate & Public Communication (P.C. Campus Only)	463002	-	090900	-	-	-	-

NOTES:

Indicates removal pending some action not yet finalized, or temporary suspension, or major not published.

	BACH	MAST	ADVM	SPEC	DOCT	PROF
Total Degree Programs:	107	125	1	25	80	3
Fields Offered at FSU:	215	284	1	41	172	12

^{*} Can exceed 120 Hour Limitation

⁺ Limited enrollment by specialized accreditation or licensure requirement

⁺⁺ Limited Enrollment by audition or portfolio review (special talent)

^{**} Limited enrollment

Glossary of Terms

<u>Academic Year</u> - Usually, consecutive fall and spring semesters, currently August through April; sometimes, however, summer semester is included in the term "academic year." In Florida, the summer term precedes fall and spring semesters in the school year.

Administrative and Professional (A&P) - A pay plan for middle and upper level administrative and professional positions. This pay plan category combines administrative employees, who are responsible for formulating, interpreting, and implementing policies that affect the activities of the University, with professional employees, whose responsibilities are on a recognized level of comparability with the instruction and research personnel of the University.

<u>Articulation Agreement</u> - The articulation agreement between all 28 Florida state/community colleges and the twelve state universities enables students to complete an associate in arts degree at any Florida state/community college and be admitted automatically into available upper division programs for the last two years of course work at any of the twelve state universities.

<u>Board of Education, State</u> - Board consisting of the Commissioner of Education and seven appointed members. This Board oversees Florida's education from kindergarten through graduate school (K-20) and the 13-member Boards of Trustees for each of the 12 public universities. See page 9 for a complete list of the board members.

<u>Board of Governors, Florida</u> - A 17-member board which coordinates the State University System and supports the role of the 11 individual University Boards of Trustees. The Florida Board of Governors is composed of 14 appointed members, the Commissioner of Education, the Chair of the Advisory Council of Faculty Senates, and the President of the Florida Student Association. See page 9 of this Fact Book for a complete list of the board members. More information can be found online at: <u>flbog.org</u>

<u>Board of Trustees, Florida State University</u> - A 13-member board which governs Florida State University. It is composed of 12 appointed members and FSU's student body president. The trustees are appointed by the Governor, subject to confirmation by the Senate, and serve for staggered four-year terms. The board of trustees performs duties as assigned by law or by rule of the Florida Board of Education. See page 8 for a complete list and brief biography of the board members. More information can be found online at: <u>trustees.fsu.edu</u>

<u>Chancellor of the State University System</u> - Functions as Chief Executive Officer of the SUS. Responsible for the formulation of plans and programs and for providing overall direction and management to all areas of the SUS within authority delegated by the Board of Governors. Plans and initiates programs concerning all phases of operations within the SUS. Acts as Chief Budget Officer.

<u>CIP (Classification of Instructional Programs) Discipline Code</u> - These codes represent a nationally used, common taxonomy for the classification of higher education degree programs. The CIP classification describes content of the programs at three levels with each providing varying levels of detail. A directory of the CIP codes can be found online at: ncseq.gov/ipeds/cipcode

<u>Common Course Numbering System</u> - Developed in 1978, the common course numbering system is a statewide system of prefixes and numbers for courses offered by all postsecondary and participating private institutions in Florida. Its purpose is to make transferring easier by identifying equivalent courses, all of which carry the same prefix and last three digits; the title of the course may vary at different institutions.

<u>Contracts and Grants (C&G) Budget</u> - A budget entity which deals primarily with sponsored research activities and federally-funded educational grants. Also called Sponsored Research budget.

<u>Credit Hour</u> - College credit is the type of credit assigned to courses or course equivalent learning that is part of an organized and specified program leading to a graduate, baccalaureate, or associate degree. One (1) college credit is based on the learning expected from the equivalent of fifteen (15) fifty-minute periods of classroom instruction. Credits for such things as laboratory instruction, internships, and clinical experience are determined by the institution based on the proportion of direct instruction to the laboratory exercise, internship hours, clinical practice hours (Source: 6A-10.033 (1)(a), FAC).

<u>Educational and General (E&G) Budget</u> - A budget entity which provides instructional programs leading to formal degrees, and for research and public service programs.

<u>Faculty Assignments, Commitments, and Effort Certification Tracking (FACET)</u> - System for tracking how an employee spent his/her paid university time during the period on each major academic function/activity. Reporting is on a basis of 100% of total time (in whole numbers), and portions of that time, regardless of the level of funded semester or monthly FTE.

<u>Faculty</u> - This category includes all individuals in the educational program who hold the title of Professor, Associate Professor, Assistant Professor, and Instructor, including those with titles preceded by the term "visiting," "adjunct," "clinical," or any other designation. The collective bargaining agreement currently in force includes in the faculty population all Developmental Research School (university lab school) personnel, all University Librarian classifications, staff physicists, and the President.

Fiscal Year - A 12-month period running from July 1 through the following June 30.

Glossary of Terms

<u>Florida Endowment Trust Fund for Eminent Scholars</u> - The Trust Fund established in the State Treasury for Eminent Scholars provides the opportunity for each state university to match and receive challenge grants to create endowments for selected eminent scholars to occupy Chairs within the university.

<u>FTIC (first-time-in-college)</u> - An entering freshman, or a first-year student attending college for the first time at the undergraduate level. Includes students enrolled in the fall term who attended college for the first time in the prior summer term. Also includes students who entered with advanced standing (college credits earned before graduation from high school).

<u>Full-time Equivalent (FTE) Student Calculation Factors</u> - Under the semester system, the BOG-Defined factors for calculating the number of student FTE's generated are as follows:

Fall and Spring Terms: 15 undergraduate student credit hours equal 1 FTE;

12 graduate student credit hours equal 1 FTE.

Summer Term: 10 undergraduate student credit hours equal 1 FTE;

8 graduate student credit hours equal 1 FTE.

<u>Full-Time Equivalent (FTE) Employee</u> - A numerical designator for an appointment based on 100% for full time. An FTE for a full-time employee is 1.00. (Two people each serving in half-time faculty positions would equal, together, one FTE position.)

<u>Full-Time Equivalent (FTE) Student</u> - A measure of student enrollment based on the number of student credit hours for which students enroll. See definition of *Full-time Equivalent FTE Student Calculation Factors* for other FTE equivalencies.

<u>Full-Time Student</u> - Generally classified as an undergraduate student taking 12 hours or more in the fall or spring, 9 hours or more in the summer; or a graduate student taking 9 hours or more in the fall or spring, 6 hours or more in the summer.

<u>Instruction and Research Data File (IRDF)</u> - A file generated from the Faculty Assignments, Commitments, and Effort Certification Tracking (FACET) file which contains detailed data on course section, enrollment, and credit hours, as well as funding and demographic information on instructors.

<u>IPEDS</u> (Integrated Postsecondary Education Data System) - IPEDS is the core postsecondary education data collection program in the U.S. Department of Education's National Center for Education Statistics (NCES). It was designed to help NCES meet its mandate to report full and complete statistics on the condition of postsecondary education in the United States. It is a single, comprehensive data collection system developed to encompass all institutions and organizations whose primary purpose is to provide postsecondary education. IPEDS is built around a series of interrelated surveys to collect institution-level data in such areas as enrollment, program completions, faculty and staff, and financing.

<u>Major Code</u> - A six-digit number assigned to an area of study designated as the student's major field. For internal classifying and reporting, the major code was replaced in Fall 2013 by the Academic Plan which is an alpha-numeric representation of the student major and degree type, combined.

<u>Major Field of Study</u> - Students are classified as majors according to their selection of a primary field of study. This field must be selected from approved degree programs and university approved majors within each degree program.

Occupation Code - A four-digit code which indicates the title and general description of the position to which a person is appointed. Occupation codes range from 0001 to 9179 and 9199 to 9499 for regular salaried positions. The range 9180-9198 is reserved for student related titles. Graduate assistants, post doctorates and fellows are appointed to classifications within this range. All codes within this latter range are paid through OPS funds. Faculty, A&P, and USPS may be appointed on OPS in the entire range of occupation codes; this, however, is limited primarily to faculty appointments.

Operating Budget - An expenditure plan developed for each fiscal year. The plan must conform to the annual allocation/appropriation and list estimated expenditures by budget category for the year.

Other Personal Services (OPS) - This is one of two sources of salary funds. Persons paid from OPS are performing temporary work of some nature. There is no continuing obligation on the part of the state toward persons on OPS appointments.

<u>Preliminary Headcount Enrollment</u> - The enrollment taken from the official data files of the university as of the end of the 28th calendar day of the term. This figure includes all students, fundable and non-fundable, who are on the Student Instruction File.

<u>Race/Ethnicity</u> - Categories used to describe groups to which individuals belong, identify with, or belong in the eyes of the community. The categories do not denote scientific definitions of anthropological origins. They are used to categorize U.S. citizens, resident aliens, and other eligible non-citizens.

Glossary of Terms

Race/Ethnicity Categories - Beginning in 2010, a new methodology for reporting race/ethnicity was required by the U.S. Department of Education (https://nces.ed.gov/ipeds/Section/ana Changes to 25 2007 169). United States citizens and resident aliens are asked to first designate ethnicity as: Hispanic or Latino or Not Hispanic or Latino. Second, individuals are asked to indicate one or more races that apply among the following: American Indian or Alaska Native, Asian, Black or African American, Native Hawaiian or Other Pacific Islander, or White.

State Fundable Student Credit Hours - Those student credit hours for which the University receives funding by the state.

Student Classification Level (from Student Information File) - Students are classified on division levels as follows:

Lower Division: A student who has earned fewer than 60 semester credit hours, or a student who has

not been admitted to upper division.

Upper Division: A student who has earned 60 or more semester credit hours, or has an associate of arts

(AA) degree, or is working toward an additional bachelor's degree.

Beginning Graduate: A graduate student who has been formally admitted to a graduate degree program but

who is not an advanced graduate student.

Advanced Graduate: A graduate student who has been formally admitted to a recognized Doctoral or Post-

Master's degree program.

Unclassified: A student not admitted to a degree program, or not seeking a degree.

Student Course Loads (FSU Bulletin) - Students are classified on the basis of semester hours earned as follows:

Freshman: Zero to 29 semester hours Sophomore: 30 to 59 semester hours

Junior: 60 to 89 semester hours and all lower division requirements

Senior: 90 semester hours

Graduate: Any student admitted to a graduate program

Unclassified: Any student not yet admitted to a degree program, including:

Special Non-Degree Seeking without Baccalaureate Degree Special Non-Degree Seeking with Baccalaureate Degree

Provisional Transient

High School Students

<u>Student Credit Hours</u> - A measure which is equal to the product of the number of students enrolled in a course section times the number of credit hours for the course section. Student Credit Hours for which the University receives funding by the state are called State Fundable Student Credit Hours (SFSCH). Not all SCH are fundable - for instance, credit hours produced by some fee waivers and by students enrolled for audit are not state fundable.

Lower Level SCH: Hours generated by courses numbered between 1000 and 2999. Upper Level SCH: Hours generated by courses numbered between 3000 and 4999.

Graduate I Level SCH: Hours generated by courses numbered between 5000 and 8999 and not Graduate II or

Graduate III courses.

Graduate II Level SCH: Hours generated by courses numbered between 5000 and 8999 and student's

classification level is Advanced Graduate or the degree level sought is Advanced Master's, Specialist, Juris Doctorate, or Doctorate. The student program category

must be an authorized Doctoral degree program.

Graduate III Level SCH: Hours generated by courses numbered between 5000 and 9999 and course section

type is Medical.

<u>Student Instruction File (SIF)</u> - A Florida Board of Governor's required file prepared five times annually (summer final, fall preliminary, fall final, spring preliminary, spring final) which contains specific data on all students, enrollments, course sections, degrees, and credit hours.

<u>Tenure</u> - The condition attained by a faculty member through highly competent scholarly activities which assures the faculty member security of employment and immunity from reprisals or threats due to an intellectual position or belief which may be unpopular, and which guarantees annual reappointment for that faculty member until voluntary resignation, retirement, or removal for adequate cause.