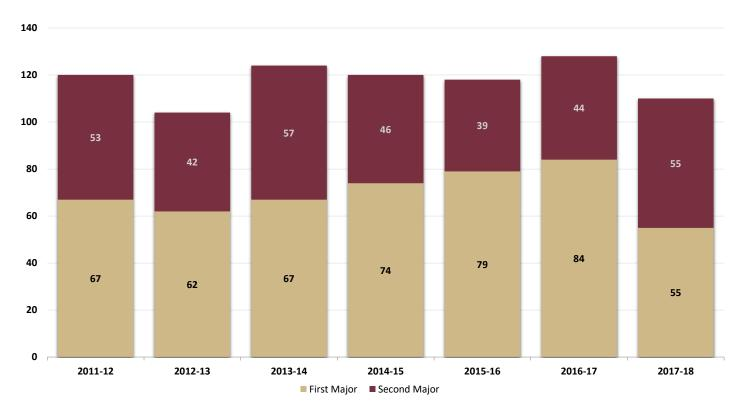


		Fa		Fal		Fal		Fal		Fal		Fall		Fall	
Gender	Race/Ethnicity	201 L	U	201 L	.3 U	201 L	.4 U	201 L	5 U	201 L	ь U	2011 L	, U	2018 L	8 U
	American Indian/Native Alaskan	0	0	0	0	0	0	0	0	0	0	0	0	0	0
	Asian	0	4	0	3	1	3	0	3	1	2	0	5	0	2
	Black	2	13	2	9	2	11	2	9	0	9	0	6	3	1
	Hispanic	2	9	3	6	1	16	3	12	5	16	2	12	4	10
Female	Native Hawaiian or Pacific Islander	0	0	0	0	0	0	0	0	0	0	0	0	0	0
	White	29	69	26	69	18	67	14	53	13	39	15	40	7	37
	Non-Resident Alien	0	0	0	0	0	1	0	0	0	1	0	0	0	0
	Two or More Races	1	5	0	6	0	4	0	1	0	2	1	0	0	1
	Not Reported	1	1	0	3	0	1	1	0	0	3	0	2	0	1
Female To	otal	35	101	31	96	22	103	20	78	19	72	18	65	14	52
	American Indian/Native Alaskan	0	0	0	0	0	0	0	0	0	0	0	0	0	0
	Asian	0	3	0	4	0	2	0	1	0	3	0	5	0	2
	Black	1	4	1	2	0	3	2	3	1	5	1	4	0	3
	Hispanic	1	6	3	12	1	11	0	17	1	15	1	7	3	6
Male	Native Hawaiian or Pacific Islander	0	0	0	0	0	0	0	0	0	0	0	0	0	0
	White	17	47	19	40	21	42	14	47	7	41	8	35	7	27
	Non-Resident Alien	0	0	0	0	0	0	0	0	0	0	0	0	0	0
	Two or More Races	1	2	0	1	1	2	1	4	0	3	0	1	0	2
	Not Reported	0	2	0	2	0	1	0	0	0	1	1	1	0	3
Male Tota	al	20	64	23	61	23	61	17	72	9	68	11	53	10	43
Class Leve	el Total	55	165	54	157	45	164	37	150	28	140	29	118	24	95
Grand To	tal	22	0	21:	ı	20	9	187	,	168	3	147	,	119	_

Data includes CIP codes: 05.0108, 16.0902, 16.0399, 16.0400, 16.0402, 16.0501, 16.0901, 16.0905.

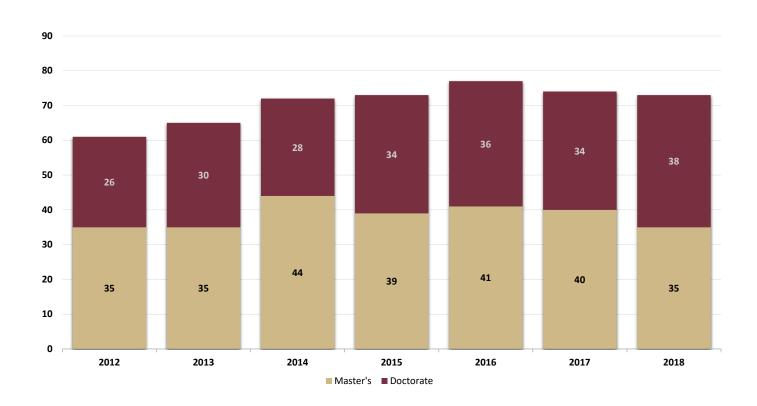
L = Lower Division; U = Upper Division



		2011	-12	2012	-13	2013	-14	2014	-15	2015	-16	2016	-17	2017	-18
Gender	Race/Ethnicity	1st	2nd												
	American Indian/Native Alaskan	0	1	0	0	0	1	0	0	1	0	0	0	0	0
	Asian	0	2	0	1	1	2	3	1	1	2	1	0	3	0
	Black	3	3	4	2	7	5	5	3	6	3	4	3	1	2
	Hispanic	10	6	8	5	4	5	5	4	5	5	14	7	6	13
Female	Native Hawaiian or Pacific Islander	0	0	0	0	0	0	0	0	0	0	0	0	0	0
	White	24	24	16	15	22	18	35	18	33	16	25	22	18	23
	Non-Resident Alien	0	0	0	0	0	0	0	0	0	0	0	0	1	0
	Two or More Races	3	0	1	0	2	4	1	2	3	0	1	0	2	0
	Not Reported	0	0	0	0	1	1	1	0	0	0	1	0	0	0
Female T	otal	40	36	29	23	37	36	50	28	49	26	46	32	31	38
	American Indian/Native Alaskan	0	0	0	0	0	0	0	0	0	0	0	0	0	0
	Asian	0	0	0	1	5	1	0	1	1	0	1	0	2	1
	Black	3	2	3	1	0	0	0	0	2	0	1	1	3	0
	Hispanic	7	4	4	3	5	2	7	4	5	2	12	1	0	4
Male	Native Hawaiian or Pacific Islander	0	0	0	0	0	0	0	0	0	0	0	0	0	0
	White	17	11	23	13	17	17	16	12	22	10	20	10	17	12
	Non-Resident Alien	0	0	0	0	0	0	0	0	0	0	0	0	0	0
	Two or More Races	0	0	3	1	2	1	1	1	0	1	3	0	2	0
	Not Reported	0	0	0	0	1	0	0	0	0	0	1	0	0	0
Male Tota	al	27	17	33	19	30	21	24	18	30	13	38	12	24	17
Degree Le	evel Total	67	53	62	42	67	57	74	46	79	39	84	44	55	55
Grand To	tal	12	0	10	4	12	4	12	0	11	8	128	3	110	0

Data includes CIP codes: 05.0108, 16.0902, 16.0399, 16.0400, 16.0402, 16.0501, 16.0901, 16.0905.

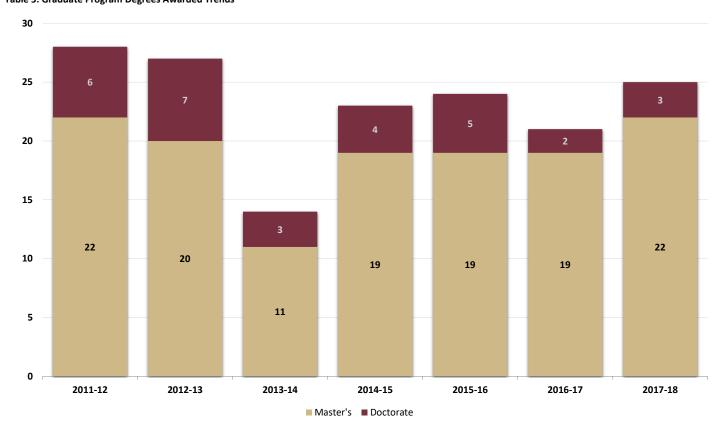
1st = First Major; 2nd = Second Major



		Fal 201		Fall 201		Fall 2014		Fall 201		Fall 2016		Fall 2017		Fall 201	
Gender	Race/Ethnicity	М	D	М	D	М	D	М	D	М	D	М	D	М	D
	American Indian/Native Alaskan	0	0	0	0	0	0	0	0	0	0	0	0	0	0
	Asian	0	0	0	0	0	0	0	0	0	0	0	0	0	0
	Black	1	2	0	3	2	1	3	1	2	2	1	2	1	3
	Hispanic	2	3	5	3	5	3	3	6	4	5	4	3	5	4
Female	Native Hawaiian or Pacific Islander	0	0	0	0	0	0	0	0	0	0	0	0	0	0
	White	15	12	14	14	15	10	14	8	15	10	15	8	10	8
	Non-Resident Alien	4	4	2	6	5	6	7	9	9	8	6	9	5	10
	Two or More Races	0	0	1	0	2	0	1	0	2	0	1	0	0	0
	Not Reported	0	1	0	1	0	3	1	2	0	1	0	1	0	1
Female To	otal	22	22	22	27	29	23	29	26	32	26	27	23	21	26
	American Indian/Native Alaskan	1	0	0	0	0	0	0	0	0	0	0	0	0	0
	Asian	0	0	0	0	0	0	0	0	0	0	0	0	3	0
	Black	0	1	0	0	0	0	0	1	0	1	0	1	0	1
	Hispanic	1	0	1	0	1	1	1	1	2	1	3	2	2	2
Male	Native Hawaiian or Pacific Islander	0	0	0	0	0	0	0	0	0	0	0	0	0	0
	White	7	2	8	1	11	1	8	1	6	2	9	4	8	5
	Non-Resident Alien	4	1	4	2	3	3	1	5	1	6	1	4	1	4
	Two or More Races	0	0	0	0	0	0	0	0	0	0	0	0	0	0
	Not Reported	0	0	0	0	0	0	0	0	0	0	0	0	0	0
Male Tota		13	4	13	3	15	5	10	8	9	10	13	11	14	12
Class Leve	el Total	35	26	35	30	44	28	39	34	41	36	40	34	35	38
Grand To	tal	61		65		72		73		77		74		73	

Data includes CIP codes 05.0126, 16.0399, 16.0400, 16.0501, 16.0901, 16.0905.

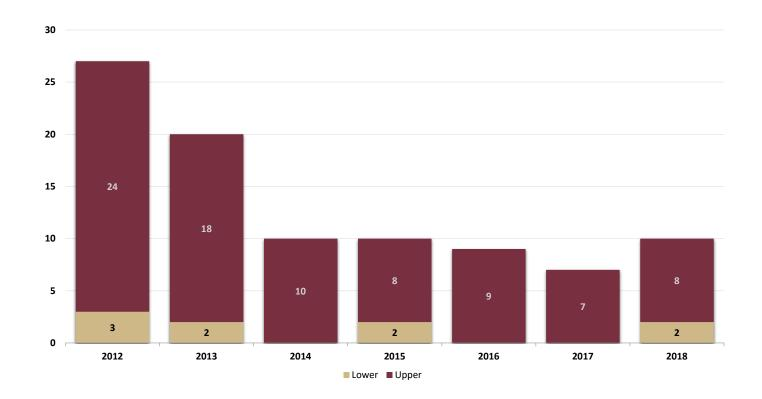
M = Masters; D = Doctorate



		2011-12	2	2012-1	13	2013-1	L4	2014-1	.5	2015-1	16	2016-1	L <b>7</b>	2017-	18
Gender	Race/Ethnicity	M	D	М	D	М	D	M	D	M	D	М	D	М	D
	American Indian/Native Alaskan	0	0	0	0	0	0	0	0	0	0	0	0	0	0
	Asian	0	0	0	0	0	0	0	0	0	0	0	0	0	0
	Black	0	0	1	0	0	1	0	0	1	0	2	0	1	0
	Hispanic	1	0	0	1	1	0	2	0	3	1	1	0	1	0
Female	Native Hawaiian or Pacific Islander	0	0	0	0	0	0	0	0	0	0	0	0	0	0
	White	11	4	9	2	7	1	5	4	5	1	7	2	10	2
	Non-Resident Alien	2	0	3	1	0	1	2	0	3	1	4	0	4	1
	Two or More Races	0	0	0	0	0	0	1	0	1	0	1	0	0	0
	Not Reported	1	0	0	0	0	0	0	0	0	0	0	0	0	0
Female T	otal	15	4	13	4	8	3	10	4	13	3	15	2	16	3
	American Indian/Native Alaskan	0	0	1	0	0	0	0	0	0	0	0	0	0	0
	Asian	0	0	0	0	0	0	0	0	0	0	0	0	0	0
	Black	0	0	0	1	0	0	0	0	0	0	0	0	0	0
	Hispanic	1	0	1	0	1	0	0	0	1	0	1	0	1	0
Male	Native Hawaiian or Pacific Islander	0	0	0	0	0	0	0	0	0	0	0	0	0	0
	White	6	1	4	2	1	0	7	0	4	1	3	0	5	0
	Non-Resident Alien	0	1	1	0	1	0	2	0	1	1	0	0	0	0
	Two or More Races	0	0	0	0	0	0	0	0	0	0	0	0	0	0
	Not Reported	0	0	0	0	0	0	0	0	0	0	0	0	0	0
Male Tota	al	7	2	7	3	3	0	9	0	6	2	4	0	6	0
Degree Le	evel Total	22	6	20	7	11	3	19	4	19	5	19	2	22	3
Grand To	tal	28		27		14		23		24		21		25	

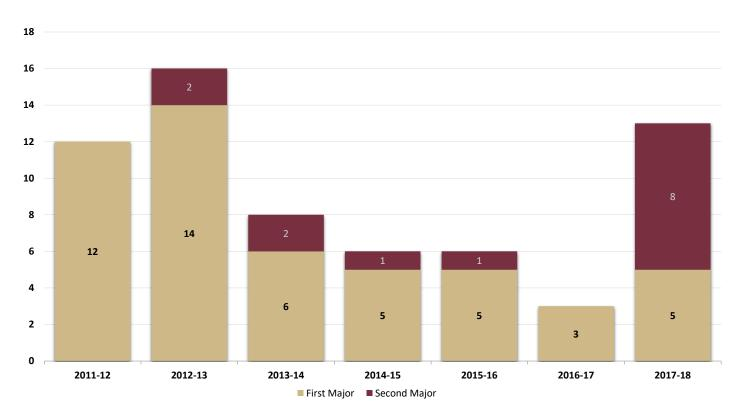
Data includes CIP codes 05.0126, 16.0399, 16.0400, 16.0501, 16.0901, 16.0905.

M = Masters; D = Doctorate



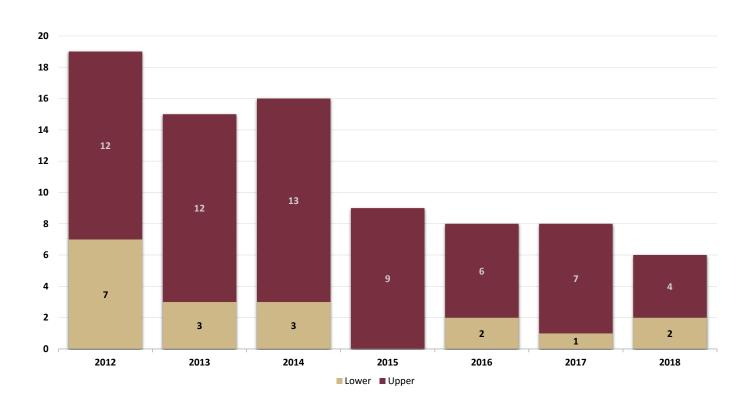
		Fall 2012		Fall 2013		Fall 2014		Fall 2015		Fall 2016		Fall 2017		Fall 2018	
Gender	Race/Ethnicity	L	U	L	U	L	U	L	U	L	U	L	U	L	U
	American Indian/Native Alaskan	0	0	0	0	0	0	0	0	0	0	0	0	0	0
	Asian	0	0	0	0	0	0	0	0	0	0	0	0	0	0
	Black	0	0	0	0	0	0	0	0	0	0	0	0	0	0
	Hispanic	1	1	0	1	0	1	0	0	0	0	0	0	1	0
Female	Native Hawaiian or Pacific Islander	0	0	0	0	0	0	0	0	0	0	0	0	0	0
	White	0	12	1	11	0	3	2	2	0	3	0	3	0	2
	Non-Resident Alien	0	0	0	0	0	0	0	0	0	0	0	0	0	0
	Two or More Races	0	0	0	0	0	0	0	0	0	0	0	0	0	0
	Not Reported	0	0	0	0	0	0	0	0	0	0	0	0	0	0
Female To	otal	1	13	1	12	0	4	2	2	0	3	0	3	1	2
	American Indian/Native Alaskan	0	0	0	0	0	0	0	0	0	0	0	0	0	0
	Asian	0	0	0	0	0	0	0	0	0	1	0	1	0	0
	Black	0	1	0	0	0	0	0	0	0	0	0	0	0	0
	Hispanic	0	0	1	0	0	0	0	1	0	0	0	0	0	0
Male	Native Hawaiian or Pacific Islander	0	0	0	0	0	0	0	0	0	0	0	0	0	0
	White	2	9	0	4	0	5	0	5	0	5	0	3	1	5
	Non-Resident Alien	0	0	0	0	0	0	0	0	0	0	0	0	0	0
	Two or More Races	0	0	0	0	0	0	0	0	0	0	0	0	0	1
	Not Reported	0	1	0	2	0	1	0	0	0	0	0	0	0	0
Male Tota	al	2	11	1	6	0	6	0	6	0	6	0	4	1	6
Class Leve	el Total	3	24	2	18	0	10	2	8	0	9	0	7	2	8
Grand To	tal	27		20		10		10		9		7		10	

Data includes CIP code 05.0108. L = Lower Division; U = Upper Division



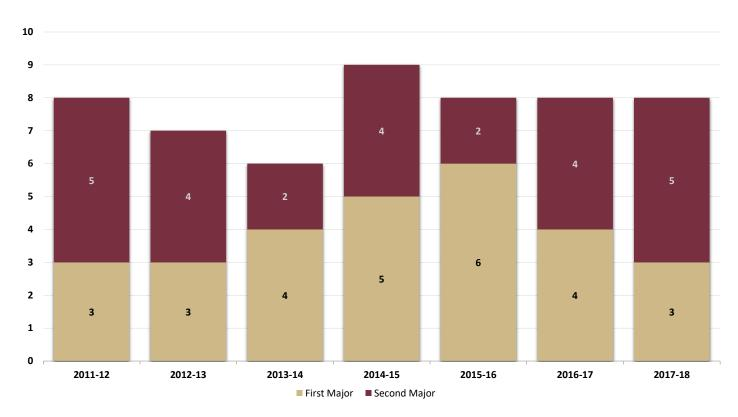
		2011	-12	2012	-13	2013	-14	2014	-15	2015	-16	2016	-17	2017	-18
Gender	Race/Ethnicity	1st	2nd												
	American Indian/Native Alaskan	0	0	0	0	0	0	0	0	1	0	0	0	0	0
	Asian	0	0	0	0	0	0	0	0	0	0	0	0	0	0
	Black	1	0	0	0	0	0	0	0	0	0	0	0	0	0
	Hispanic	0	0	3	0	0	0	0	0	1	0	0	0	0	1
Female	Native Hawaiian or Pacific Islander	0	0	4	2	0	0	0	0	0	0	0	0	0	0
	White	4	0	0	0	5	2	2	0	0	0	1	0	2	5
	Non-Resident Alien	0	0	0	0	0	0	0	0	0	0	0	0	0	0
	Two or More Races	1	0	0	0	0	0	0	0	0	0	0	0	0	0
	Not Reported	0	0	0	0	0	0	0	0	0	0	0	0	0	0
Female To	otal	6	0	7	2	5	2	2	0	2	0	1	0	2	6
	American Indian/Native Alaskan	0	0	0	0	0	0	0	0	0	0	0	0	0	0
	Asian	0	0	0	0	0	0	0	0	0	0	0	0	1	0
	Black	0	0	0	0	0	0	0	0	0	0	0	0	0	0
	Hispanic	2	0	0	0	0	0	0	1	0	0	0	0	0	0
Male	Native Hawaiian or Pacific Islander	0	0	0	0	0	0	0	0	0	0	0	0	0	0
	White	4	0	6	0	0	0	3	0	3	1	1	0	2	2
	Non-Resident Alien	0	0	0	0	0	0	0	0	0	0	0	0	0	0
	Two or More Races	0	0	1	0	0	0	0	0	0	0	1	0	0	0
	Not Reported	0	0	0	0	1	0	0	0	0	0	0	0	0	0
Male Tota	al	6	0	7	0	1	0	3	1	3	1	2	0	3	2
Degree Le	evel Total	12	0	14	2	6	2	5	1	5	1	3	0	5	8
Grand To	tal	12	2	16	;	8		6		6		3		13	,

Data includes CIP codes 05.0108. 1st = First Major; 2nd = Second Major



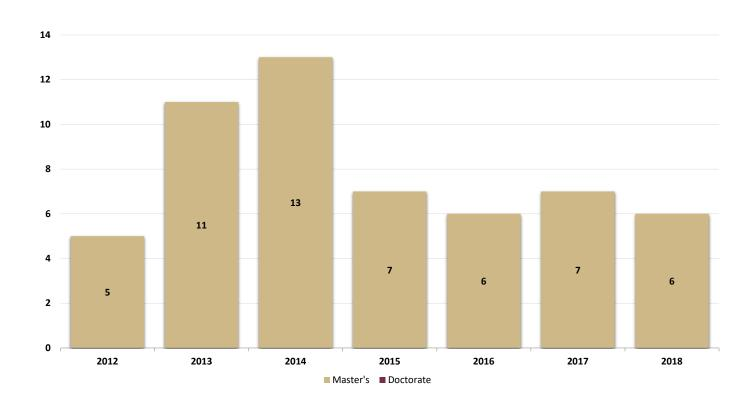
		Fall 2012		Fall 2013		Fall 2014		Fall 2015		Fall 2016		Fall 2017		Fall 2018	
Gender	Race/Ethnicity	L 2012	U	2013 L	U	2014 L	U	L	U	L	U		U	L	U
	American Indian/Native Alaskan	0	0	0	0	0	0	0	0	0	0	0	0	0	0
	Asian	0	0	0	0	0	0	0	0	0	0	0	0	0	0
	Black	0	0	0	0	0	0	0	0	0	0	0	0	0	0
	Hispanic	0	2	0	3	0	3	0	0	1	0	0	1	0	1
Female	Native Hawaiian or Pacific Islander	0	0	0	0	0	0	0	0	0	0	0	0	0	0
	White	5	8	0	5	2	4	0	8	1	4	1	4	2	1
	Non-Resident Alien	0	0	0	0	0	0	0	0	0	0	0	0	0	0
	Two or More Races	0	0	0	0	0	0	0	0	0	0	0	0	0	0
	Not Reported	0	1	0	1	0	0	0	0	0	0	0	0	0	0
Female T	otal	5	11	0	9	2	7	0	8	2	4	1	5	2	2
	American Indian/Native Alaskan	0	0	0	0	0	0	0	0	0	0	0	0	0	0
	Asian	0	0	0	0	0	0	0	0	0	0	0	0	0	0
	Black	0	0	0	0	0	0	0	0	0	0	0	0	0	0
	Hispanic	0	0	0	0	0	1	0	0	0	0	0	0	0	0
Male	Native Hawaiian or Pacific Islander	0	0	0	0	0	0	0	0	0	0	0	0	0	0
	White	1	1	3	3	1	5	0	1	0	2	0	2	0	1
	Non-Resident Alien	0	0	0	0	0	0	0	0	0	0	0	0	0	0
	Two or More Races	1	0	0	0	0	0	0	0	0	0	0	0	0	1
	Not Reported	0	0	0	0	0	0	0	0	0	0	0	0	0	0
Male Tota	al	2	1	3	3	1	6	0	1	0	2	0	2	0	2
Class Leve	el Total	7	12	3	12	3	13	0	9	2	6	1	7	2	4
Grand To	tal	19		15		16		9		8		8		6	

Data includes CIP code 16.0902. L = Lower Division; U = Upper Division



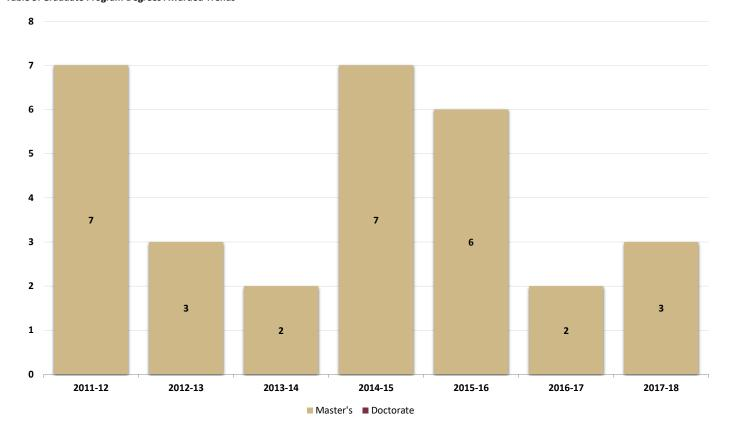
		2011	-12	2012	-13	2013	-14	2014	-15	2015	-16	2016	-17	2017	-18
Gender	Race/Ethnicity	1st	2nd	1st	2nd	1st	2nd	1st	2nd	1st	2nd	1st	2nd	1st	2nd
	American Indian/Native Alaskan	0	0	0	0	0	0	0	0	0	0	0	0	0	0
	Asian	0	0	0	0	0	0	0	0	0	0	0	0	0	0
	Black	0	0	0	0	0	0	0	0	0	1	0	0	0	1
	Hispanic	0	1	0	2	2	0	2	2	0	1	1	1	0	1
Female	Native Hawaiian or Pacific Islander	0	0	0	0	0	0	0	0	0	0	0	0	0	0
	White	2	3	2	1	1	2	1	0	4	0	3	3	2	1
	Non-Resident Alien	0	0	0	0	0	0	0	0	0	0	0	0	0	0
	Two or More Races	0	0	0	0	1	0	0	0	0	0	0	0	0	0
	Not Reported	0	0	0	0	0	0	0	0	0	0	0	0	0	0
Female To	otal	2	4	2	3	4	2	3	2	4	2	4	4	2	3
	American Indian/Native Alaskan	0	0	0	0	0	0	0	0	0	0	0	0	0	0
	Asian	0	0	0	0	0	0	0	0	0	0	0	0	0	0
	Black	0	0	0	0	0	0	0	0	0	0	0	0	0	0
	Hispanic	0	0	0	0	0	0	0	0	1	0	0	0	0	0
Male	Native Hawaiian or Pacific Islander	0	0	0	0	0	0	0	0	0	0	0	0	0	0
	White	1	1	1	1	0	0	2	2	1	0	0	0	1	2
	Non-Resident Alien	0	0	0	0	0	0	0	0	0	0	0	0	0	0
	Two or More Races	0	0	0	0	0	0	0	0	0	0	0	0	0	0
	Not Reported	0	0	0	0	0	0	0	0	0	0	0	0	0	0
Male Tota	al	1	1	1	1	0	0	2	2	2	0	0	0	1	2
Degree Le	evel Total	3	5	3	4	4	2	5	4	6	2	4	4	3	5
Grand To	tal	8		7	, and the second	6		9		8		8		8	

Data includes CIP code 16.0902. 1st = First Major; 2nd = Second Major



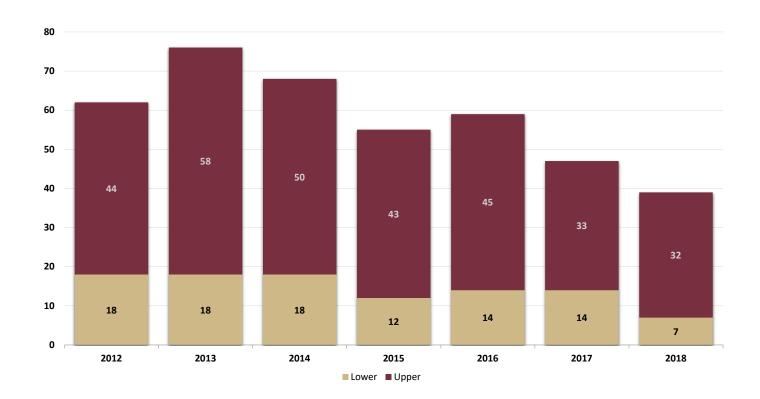
		Fall 2012		Fall 2013		Fall 2014		Fall 2015		Fall 2016		Fall 2017		Fall 2018	
Gender	Race/Ethnicity	М	D	М	D	М	D	М	D	М	D	М	D	M	D
	American Indian/Native Alaskan	0	0	0	0	0	0	0	0	0	0	0	0	0	0
	Asian	0	0	0	0	0	0	0	0	0	0	0	0	0	0
	Black	1	0	0	0	1	0	1	0	0	0	0	0	0	0
	Hispanic	0	0	0	0	0	0	1	0	2	0	1	0	1	0
Female	Native Hawaiian or Pacific Islander	0	0	0	0	0	0	0	0	0	0	0	0	0	0
	White	2	0	6	0	7	0	4	0	1	0	1	0	2	0
	Non-Resident Alien	0	0	0	0	0	0	0	0	1	0	2	0	1	0
	Two or More Races	0	0	1	0	1	0	0	0	0	0	0	0	0	0
	Not Reported	0	0	0	0	0	0	0	0	0	0	0	0	0	0
Female T	otal	3	0	7	0	9	0	6	0	4	0	4	0	4	0
	American Indian/Native Alaskan	0	0	0	0	0	0	0	0	0	0	0	0	0	0
	Asian	0	0	0	0	0	0	0	0	0	0	0	0	0	0
	Black	0	0	0	0	0	0	0	0	0	0	0	0	0	0
	Hispanic	0	0	0	0	0	0	0	0	1	0	1	0	0	0
Male	Native Hawaiian or Pacific Islander	0	0	0	0	0	0	0	0	0	0	0	0	0	0
	White	1	0	2	0	1	0	0	0	0	0	1	0	1	0
	Non-Resident Alien	1	0	2	0	3	0	1	0	1	0	1	0	1	0
	Two or More Races	0	0	0	0	0	0	0	0	0	0	0	0	0	0
	Not Reported	0	0	0	0	0	0	0	0	0	0	0	0	0	0
Male Tota	al	2	0	4	0	4	0	1	0	2	0	3	0	2	0
Class Leve	el Total	5	0	11	0	13	0	7	0	6	0	7	0	6	0
Grand To	tal	5		11		13		7		6		7		6	

Data includes CIP code 05.0126. M = Masters; D = Doctorate



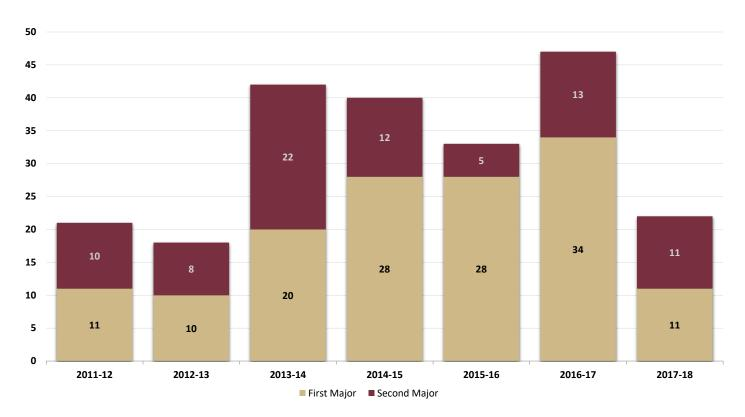
		2011-1	2	2012-1	13	2013-	14	2014-1	15	2015-	16	2016-	17	2017-	18
Gender	Race/Ethnicity	М	D	М	D	М	D	М	D	М	D	M	D	М	D
	American Indian/Native Alaskan	0	0	1	0	0	0	0	0	1	0	0	0	0	0
	Asian	0	0	0	0	0	0	0	0	0	0	0	0	0	0
	Black	0	0	0	0	0	0	0	0	0	0	0	0	0	0
	Hispanic	0	0	0	0	0	0	0	0	0	0	1	0	0	0
Female	Native Hawaiian or Pacific Islander	0	0	0	0	0	0	0	0	0	0	0	0	0	0
	White	4	0	1	0	1	0	3	0	3	0	1	0	1	0
	Non-Resident Alien	0	0	0	0	0	0	0	0	0	0	0	0	1	0
	Two or More Races	0	0	0	0	0	0	1	0	1	0	0	0	0	0
	Not Reported	0	0	0	0	0	0	0	0	0	0	0	0	0	0
Female T	otal	4	0	2	0	1	0	4	0	5	0	2	0	2	0
	American Indian/Native Alaskan	0	0	0	0	0	0	0	0	0	0	0	0	0	0
	Asian	0	0	0	0	0	0	0	0	0	0	0	0	0	0
	Black	0	0	0	0	0	0	0	0	0	0	0	0	0	0
	Hispanic	0	0	0	0	0	0	0	0	0	0	0	0	1	0
Male	Native Hawaiian or Pacific Islander	0	0	0	0	0	0	0	0	0	0	0	0	0	0
	White	3	0	0	0	1	0	1	0	0	0	0	0	0	0
	Non-Resident Alien	0	0	1	0	0	0	2	0	1	0	0	0	0	0
	Two or More Races	0	0	0	0	0	0	0	0	0	0	0	0	0	0
	Not Reported	0	0	0	0	0	0	0	0	0	0	0	0	0	0
Male Tota	al	3	0	1	0	1	0	3	0	1	0	0	0	1	0
Degree Le	evel Total	7	0	3	0	2	0	7	0	6	0	2	0	3	0
<b>Grand To</b>	tal	7		3		2		7		6		2		3	

Data includes CIP code 05.0126. M = Masters; D = Doctorate



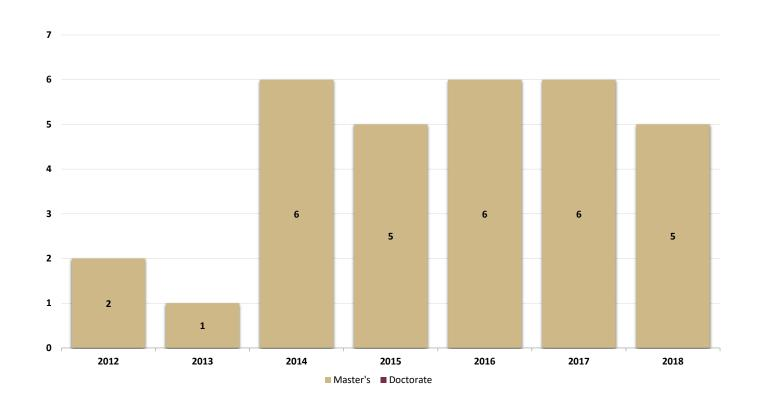
		Fall 201		Fall 201		Fall 201		Fall 2015		Fall 2016	;	Fall 2017	,	Fall 2018	
Gender	Race/Ethnicity	L	U	L	U	L	U	L	U	L	U	L	U	L	U
	American Indian/Native Alaskan	0	0	0	0	0	0	0	0	0	0	0	0	0	0
	Asian	0	3	0	2	1	2	0	2	1	2	0	5	0	2
	Black	2	6	2	7	0	5	0	3	0	2	0	1	0	0
	Hispanic	0	1	2	0	0	3	1	3	3	4	2	2	1	3
Female	Native Hawaiian or Pacific Islander	0	0	0	0	0	0	0	0	0	0	0	0	0	0
	White	8	16	7	26	8	20	7	10	5	14	6	10	0	13
	Non-Resident Alien	0	0	0	0	0	0	0	0	0	1	0	0	0	0
	Two or More Races	0	4	0	4	0	1	0	0	0	1	0	0	0	0
	Not Reported	0	0	0	0	0	0	0	0	0	0	0	0	0	0
Female T	otal	10	30	11	39	9	31	8	18	9	24	8	18	1	18
	American Indian/Native Alaskan	0	0	0	0	0	0	0	0	0	0	0	0	0	0
	Asian	0	3	0	4	0	1	0	0	0	1	0	3	0	1
	Black	1	1	1	1	0	3	0	2	1	2	1	1	0	1
	Hispanic	1	1	0	3	0	1	0	4	0	4	0	1	1	1
Male	Native Hawaiian or Pacific Islander	0	0	0	0	0	0	0	0	0	0	0	0	0	0
	White	6	7	6	10	9	13	4	17	4	12	5	8	5	9
	Non-Resident Alien	0	0	0	0	0	0	0	0	0	0	0	0	0	0
	Two or More Races	0	2	0	1	0	1	0	2	0	1	0	1	0	0
	Not Reported	0	0	0	0	0	0	0	0	0	1	0	1	0	2
Male Tota	al	8	14	7	19	9	19	4	25	5	21	6	15	6	14
Class Leve	el Total	18	44	18	58	18	50	12	43	14	45	14	33	7	32
Grand To	tal	62		76		68		55		59		47		39	

Data includes CIP code 16.0399. L = Lower Division; U = Upper Division




		2011	-12	2012	-13	2013	-14	2014	-15	2015	-16	2016	-17	2017	-18
Gender	Race/Ethnicity	1st	2nd												
	American Indian/Native Alaskan	0	0	0	0	0	0	0	0	0	0	0	0	0	0
	Asian	0	2	0	0	1	2	2	1	1	1	1	0	3	0
	Black	0	0	0	0	4	1	3	0	4	2	2	1	0	1
	Hispanic	1	0	0	1	0	2	1	1	2	0	4	2	0	0
Female	Native Hawaiian or Pacific Islander	0	0	0	0	0	0	0	0	0	0	0	0	0	0
	White	4	3	2	2	3	3	16	5	8	1	9	6	3	6
	Non-Resident Alien	0	0	0	0	0	0	0	0	0	0	0	0	1	0
	Two or More Races	0	0	0	0	1	2	1	2	0	0	1	0	0	0
	Not Reported	0	0	0	0	0	1	0	0	0	0	0	0	0	0
Female To	otal	5	5	2	3	9	11	23	9	15	4	17	9	7	7
	American Indian/Native Alaskan	0	0	0	0	0	0	0	0	0	0	0	0	0	0
	Asian	0	0	0	1	3	1	0	0	1	0	0	0	0	1
	Black	2	0	1	0	0	0	0	0	2	0	1	0	1	0
	Hispanic	2	1	1	1	2	2	1	1	2	0	4	0	0	1
Male	Native Hawaiian or Pacific Islander	0	0	0	0	0	0	0	0	0	0	0	0	0	0
	White	2	4	5	3	5	8	4	2	8	1	10	4	2	2
	Non-Resident Alien	0	0	0	0	0	0	0	0	0	0	0	0	0	0
	Two or More Races	0	0	1	0	1	0	0	0	0	0	1	0	1	0
	Not Reported	0	0	0	0	0	0	0	0	0	0	1	0	0	0
Male Tota	al	6	5	8	5	11	11	5	3	13	1	17	4	4	4
Degree Le	evel Total	11	10	10	8	20	22	28	12	28	5	34	13	11	11
Grand To	tal	21	L	18	3	42	2	40	)	33	3	47		22	·

Data includes CIP code 16.0399. 1st = First Major; 2nd = Second Major



		Fall 2012		Fall 2013		Fall 2014		Fall 2015		Fall 2016		Fall 2017		Fall 2018	
Gender	Race/Ethnicity	М	D	М	D	M	D	М	D	М	D	М	D	М	D
	American Indian/Native Alaskan	0	0	0	0	0	0	0	0	0	0	0	0	0	0
	Asian	0	0	0	0	0	0	0	0	0	0	0	0	0	0
	Black	0	0	0	0	0	0	0	0	1	0	1	0	0	0
	Hispanic	0	0	0	0	0	0	0	0	0	0	0	0	0	0
Female	Native Hawaiian or Pacific Islander	0	0	0	0	0	0	0	0	0	0	0	0	0	0
	White	1	0	0	0	2	0	3	0	3	0	3	0	3	0
	Non-Resident Alien	0	0	0	0	2	0	1	0	1	0	0	0	0	0
	Two or More Races	0	0	0	0	0	0	0	0	0	0	0	0	0	0
	Not Reported	0	0	0	0	0	0	0	0	0	0	0	0	0	0
Female T	otal	1	0	0	0	4	0	4	0	5	0	4	0	3	0
	American Indian/Native Alaskan	0	0	0	0	0	0	0	0	0	0	0	0	0	0
	Asian	0	0	0	0	0	0	0	0	0	0	0	0	0	0
	Black	0	0	0	0	0	0	0	0	0	0	0	0	0	0
	Hispanic	0	0	0	0	0	0	0	0	0	0	1	0	1	0
Male	Native Hawaiian or Pacific Islander	0	0	0	0	0	0	0	0	0	0	0	0	0	0
	White	1	0	1	0	2	0	1	0	1	0	1	0	1	0
	Non-Resident Alien	0	0	0	0	0	0	0	0	0	0	0	0	0	0
	Two or More Races	0	0	0	0	0	0	0	0	0	0	0	0	0	0
	Not Reported	0	0	0	0	0	0	0	0	0	0	0	0	0	0
Male Tota	al	1	0	1	0	2	0	1	0	1	0	2	0	2	0
Class Leve	el Total	2	0	1	0	6	0	5	0	6	0	6	0	5	0
Grand To	tal	2		1		6		5		6		6		5	

Data includes CIP code 16.0400. M = Masters; D = Doctorate



3

2014-15

1

2015-16

5

2017-18

3

2016-17

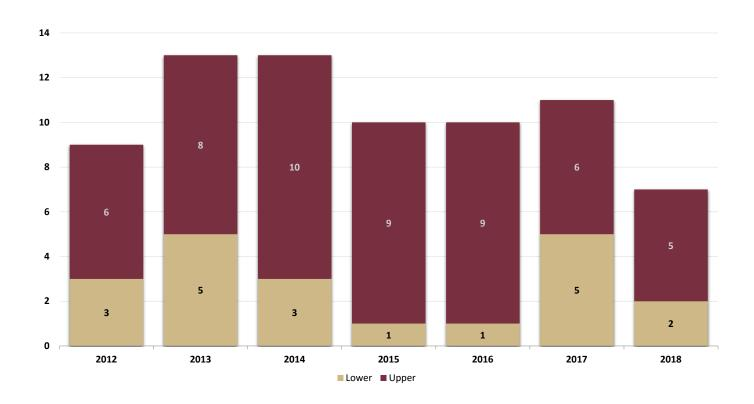
2011-12 2012-13 2013-14 ■ Master's ■ Doctorate

**Graduate Degrees Awarded by Level** 

2

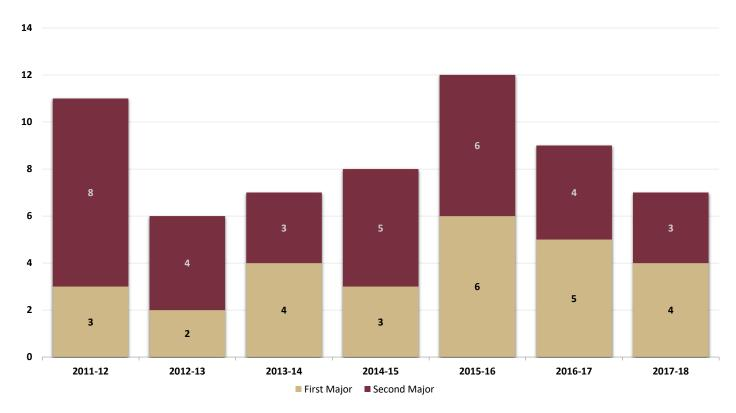
		2011-	12	2012-	13	2013-	14	2014-1	L5	2015-1	16	2016-1	.7	2017-1	18
Gender	Race/Ethnicity	М	D	М	D	М	D	М	D	М	D	M	D	М	D
	American Indian/Native Alaskan	0	0	0	0	0	0	0	0	0	0	0	0	0	0
	Asian	0	0	0	0	0	0	0	0	0	0	0	0	0	0
	Black	0	0	0	0	0	0	0	0	0	0	0	0	1	0
	Hispanic	0	0	0	0	0	0	0	0	0	0	0	0	0	0
Female	Native Hawaiian or Pacific Islander	0	0	0	0	0	0	0	0	0	0	0	0	0	0
	White	0	0	1	0	0	0	1	0	0	0	2	0	3	0
	Non-Resident Alien	0	0	0	0	0	0	0	0	0	0	1	0	0	0
	Two or More Races	0	0	0	0	0	0	0	0	0	0	0	0	0	0
	Not Reported	0	0	0	0	0	0	0	0	0	0	0	0	0	0
Female T	otal	0	0	1	0	0	0	1	0	0	0	3	0	4	0
	American Indian/Native Alaskan	0	0	0	0	0	0	0	0	0	0	0	0	0	0
	Asian	0	0	0	0	0	0	0	0	0	0	0	0	0	0
	Black	0	0	0	0	0	0	0	0	0	0	0	0	0	0
	Hispanic	0	0	0	0	0	0	0	0	0	0	0	0	0	0
Male	Native Hawaiian or Pacific Islander	0	0	0	0	0	0	0	0	0	0	0	0	0	0
	White	0	0	1	0	0	0	2	0	1	0	0	0	1	0
	Non-Resident Alien	0	0	0	0	0	0	0	0	0	0	0	0	0	0
	Two or More Races	0	0	0	0	0	0	0	0	0	0	0	0	0	0
	Not Reported	0	0	0	0	0	0	0	0	0	0	0	0	0	0
Male Tota	al	0	0	1	0	0	0	2	0	1	0	0	0	1	0
Degree Le	evel Total	0	0	2	0	0	0	3	0	1	0	3	0	5	0
Grand To	tal	0		2		0		3		1		3		5	

Data includes CIP code 16.0400. M = Masters; D = Doctorate



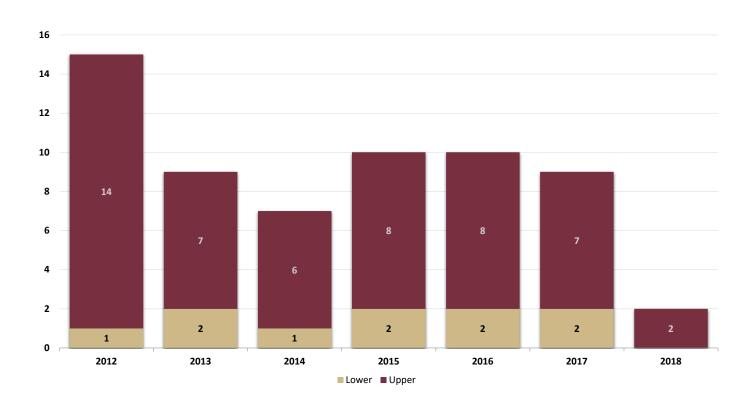
		Fall 2012		Fall 2013		Fall 2014		Fall 2015		Fall 2016		Fall 2017		Fall 2018	
Gender	Race/Ethnicity	L	U	L	U	L	U	L	U	L	U	L	U	L	U
	American Indian/Native Alaskan	0	0	0	0	0	0	0	0	0	0	0	0	0	0
	Asian	0	0	0	0	0	0	0	0	0	0	0	0	0	0
	Black	0	1	0	1	0	0	0	0	0	0	0	0	0	0
	Hispanic	0	0	0	0	0	0	0	0	0	1	0	1	1	1
Female	Native Hawaiian or Pacific Islander	0	0	0	0	0	0	0	0	0	0	0	0	0	0
	White	1	2	2	1	1	4	0	3	0	2	3	1	1	2
	Non-Resident Alien	0	0	0	0	0	0	0	0	0	0	0	0	0	0
	Two or More Races	0	0	0	1	0	1	0	0	0	0	0	0	0	0
	Not Reported	0	0	0	0	0	0	0	0	0	1	0	0	0	0
Female To	otal	1	3	2	3	1	5	0	3	0	4	3	2	2	3
	American Indian/Native Alaskan	0	0	0	0	0	0	0	0	0	0	0	0	0	0
	Asian	0	0	0	0	0	0	0	0	0	0	0	0	0	0
	Black	0	0	0	1	0	0	0	0	0	0	0	0	0	0
	Hispanic	0	0	1	0	1	0	0	0	0	0	0	0	0	0
Male	Native Hawaiian or Pacific Islander	0	0	0	0	0	0	0	0	0	0	0	0	0	0
	White	2	3	2	4	1	5	1	5	1	4	2	4	0	2
	Non-Resident Alien	0	0	0	0	0	0	0	0	0	0	0	0	0	0
	Two or More Races	0	0	0	0	0	0	0	1	0	1	0	0	0	0
	Not Reported	0	0	0	0	0	0	0	0	0	0	0	0	0	0
Male Tota	al	2	3	3	5	2	5	1	6	1	5	2	4	0	2
Class Leve	el Total	3	6	5	8	3	10	1	9	1	9	5	6	2	5
Grand To	tal	9		13		13		10		10		11		7	

Data includes CIP code 16.0402. L = Lower Division; U = Upper Division



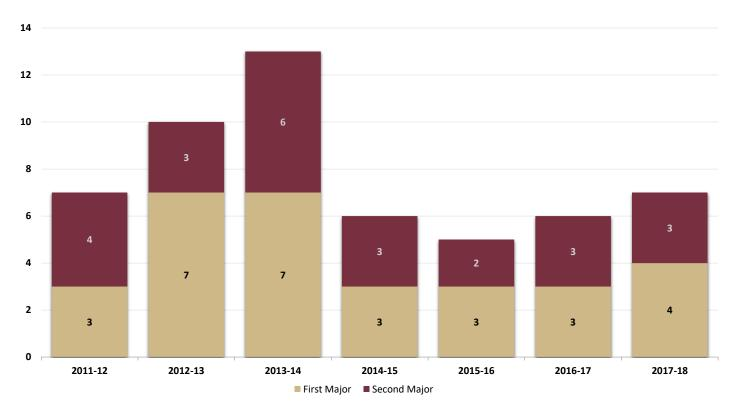
		2011	-12	2012	-13	2013	-14	2014	-15	2015	-16	2016	-17	2017	-18
Gender	Race/Ethnicity	1st	2nd												
	American Indian/Native Alaskan	0	0	0	0	0	0	0	0	0	0	0	0	0	0
	Asian	0	0	0	0	0	0	0	0	0	0	0	0	0	0
	Black	0	0	0	0	1	0	0	0	0	0	0	0	0	0
	Hispanic	0	1	0	0	0	0	0	0	0	0	0	0	0	0
Female	Native Hawaiian or Pacific Islander	0	0	0	0	0	0	0	0	0	0	0	0	0	0
	White	2	4	1	1	0	0	2	1	2	2	0	2	3	2
	Non-Resident Alien	0	0	0	0	0	0	0	0	0	0	0	0	0	0
	Two or More Races	0	0	0	0	0	0	0	0	2	0	0	0	0	0
	Not Reported	0	0	0	0	0	0	0	0	0	0	1	0	0	0
Female T	otal	2	5	1	1	1	0	2	1	4	2	1	2	3	2
	American Indian/Native Alaskan	0	0	0	0	0	0	0	0	0	0	0	0	0	0
	Asian	0	0	0	0	0	0	0	0	0	0	0	0	0	0
	Black	0	0	0	0	0	0	0	0	0	0	0	0	0	0
	Hispanic	0	1	0	0	0	0	0	1	0	0	0	1	0	0
Male	Native Hawaiian or Pacific Islander	0	0	0	0	0	0	0	0	0	0	0	0	0	0
	White	1	2	1	3	3	3	1	2	2	3	3	1	1	1
Ì	Non-Resident Alien	0	0	0	0	0	0	0	0	0	0	0	0	0	0
	Two or More Races	0	0	0	0	0	0	0	1	0	1	1	0	0	0
	Not Reported	0	0	0	0	0	0	0	0	0	0	0	0	0	0
Male Tot	al	1	3	1	3	3	3	1	4	2	4	4	2	1	1
Degree Le	evel Total	3	8	2	4	4	3	3	5	6	6	5	4	4	3
Grand To	tal	1:	1	6		7		8		12	!	9		7	

Data includes CIP code 16.0402. 1st = First Major; 2nd = Second Major



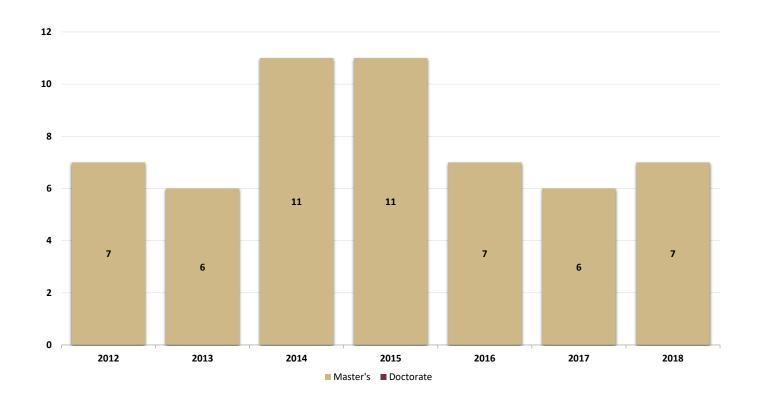
		Fall 2012	2	Fall 2013		Fall 2014		Fall 2015		Fall 2016		Fall 2017		Fall 2018	
Gender	Race/Ethnicity	L	U	L	U	L	U	L	U	L	U	L	U	L	U
	American Indian/Native Alaskan	0	0	0	0	0	0	0	0	0	0	0	0	0	0
	Asian	0	0	0	0	0	0	0	0	0	0	0	0	0	0
	Black	0	0	0	0	0	0	0	0	0	0	0	0	0	0
	Hispanic	0	1	0	1	0	0	0	0	0	0	0	0	0	0
Female	Native Hawaiian or Pacific Islander	0	0	0	0	0	0	0	0	0	0	0	0	0	0
	White	1	4	1	3	0	3	1	5	1	2	1	3	0	2
	Non-Resident Alien	0	0	0	0	0	0	0	0	0	0	0	0	0	0
	Two or More Races	0	1	0	0	0	0	0	0	0	0	0	0	0	0
	Not Reported	0	0	0	1	0	0	0	0	0	0	0	0	0	0
Female To	otal	1	6	1	5	0	3	1	5	1	2	1	3	0	2
	American Indian/Native Alaskan	0	0	0	0	0	0	0	0	0	0	0	0	0	0
	Asian	0	0	0	0	0	0	0	0	0	0	0	0	0	0
	Black	0	0	0	0	0	0	0	0	0	0	0	0	0	0
	Hispanic	0	2	0	2	0	2	0	2	0	2	0	1	0	0
Male	Native Hawaiian or Pacific Islander	0	0	0	0	0	0	0	0	0	0	0	0	0	0
	White	0	6	1	0	1	0	1	0	1	3	1	3	0	0
	Non-Resident Alien	0	0	0	0	0	0	0	0	0	0	0	0	0	0
	Two or More Races	0	0	0	0	0	1	0	1	0	1	0	0	0	0
	Not Reported	0	0	0	0	0	0	0	0	0	0	0	0	0	0
Male Tota	al	0	8	1	2	1	3	1	3	1	6	1	4	0	0
Class Leve	el Total	1	14	2	7	1	6	2	8	2	8	2	7	0	2
Grand To	tal	15		9		7		10		10		9		2	

Data includes CIP code 16.0501. L = Lower Division; U = Upper Division



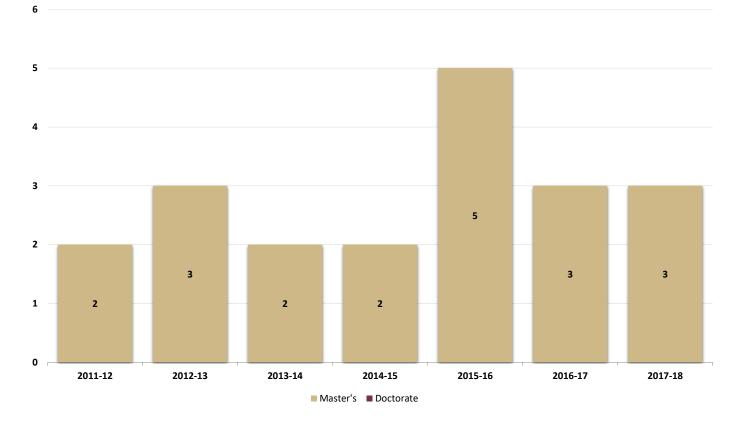
		2011	-12	2012	-13	2013	-14	2014	-15	2015	-16	2016	-17	2017	-18
Gender	Race/Ethnicity	1st	2nd												
	American Indian/Native Alaskan	0	0	0	0	0	0	0	0	0	0	0	0	0	0
	Asian	0	0	0	0	0	0	0	0	0	0	0	0	0	0
	Black	0	0	0	0	0	0	0	0	0	0	0	0	0	0
	Hispanic	1	0	0	0	1	2	0	0	0	0	0	0	0	1
Female	Native Hawaiian or Pacific Islander	0	0	0	0	0	0	0	0	0	0	0	0	0	0
	White	1	3	2	0	3	1	1	2	3	0	1	2	0	0
	Non-Resident Alien	0	0	0	0	0	0	0	0	0	0	0	0	0	0
	Two or More Races	0	0	0	0	0	1	0	0	0	0	0	0	0	0
	Not Reported	0	0	0	0	1	0	0	0	0	0	0	0	0	0
Female T	otal	2	3	2	0	5	4	1	2	3	0	1	2	0	1
	American Indian/Native Alaskan	0	0	0	0	0	0	0	0	0	0	0	0	0	0
	Asian	0	0	0	0	1	0	0	0	0	0	0	0	1	0
	Black	0	0	0	0	0	0	0	0	0	0	0	0	0	0
	Hispanic	0	0	1	0	0	0	2	0	0	1	2	0	0	0
Male	Native Hawaiian or Pacific Islander	0	0	0	0	0	0	0	0	0	0	0	0	0	0
	White	1	1	3	2	0	2	0	1	0	1	0	1	2	2
	Non-Resident Alien	0	0	0	0	0	0	0	0	0	0	0	0	0	0
	Two or More Races	0	0	1	1	1	0	0	0	0	0	0	0	1	0
	Not Reported	0	0	0	0	0	0	0	0	0	0	0	0	0	0
Male Tota	al	1	1	5	3	2	2	2	1	0	2	2	1	4	2
Degree Le	evel Total	3	4	7	3	7	6	3	3	3	2	3	3	4	3
Grand To	tal	7		10	)	13	3	6		5		6		7	

Data includes CIP code 16.0501. 1st = First Major; 2nd = Second Major



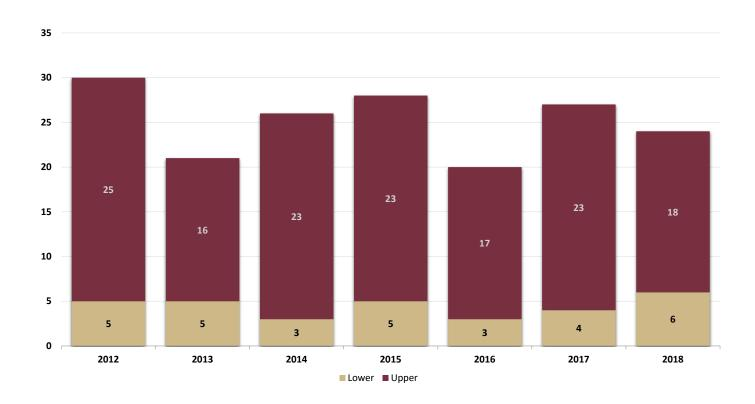
		Fall 2012		Fall 2013		Fall 2014		Fall 2015		Fall 2016		Fall 2017		Fall 2018	
Gender	Race/Ethnicity	M	D	М	D	М	D	М	D	М	D	M	D	М	D
	American Indian/Native Alaskan	0	0	0	0	0	0	0	0	0	0	0	0	0	0
	Asian	0	0	0	0	0	0	0	0	0	0	0	0	0	0
	Black	0	0	0	0	0	0	0	0	0	0	0	0	1	0
	Hispanic	0	0	0	0	1	0	1	0	0	0	0	0	1	0
Female	Native Hawaiian or Pacific Islander	0	0	0	0	0	0	0	0	0	0	0	0	0	0
	White	2	0	3	0	3	0	3	0	3	0	2	0	0	0
	Non-Resident Alien	1	0	1	0	2	0	2	0	2	0	1	0	1	0
	Two or More Races	0	0	0	0	1	0	1	0	1	0	1	0	0	0
	Not Reported	0	0	0	0	0	0	0	0	0	0	0	0	0	0
Female T	otal	3	0	4	0	7	0	7	0	6	0	4	0	3	0
	American Indian/Native Alaskan	0	0	0	0	0	0	0	0	0	0	0	0	0	0
	Asian	0	0	0	0	0	0	0	0	0	0	0	0	1	0
	Black	0	0	0	0	0	0	0	0	0	0	0	0	0	0
	Hispanic	0	0	0	0	0	0	1	0	1	0	0	0	0	0
Male	Native Hawaiian or Pacific Islander	0	0	0	0	0	0	0	0	0	0	0	0	0	0
	White	3	0	2	0	4	0	3	0	0	0	2	0	3	0
	Non-Resident Alien	1	0	0	0	0	0	0	0	0	0	0	0	0	0
	Two or More Races	0	0	0	0	0	0	0	0	0	0	0	0	0	0
	Not Reported	0	0	0	0	0	0	0	0	0	0	0	0	0	0
Male Tota	al	4	0	2	0	4	0	4	0	1	0	2	0	4	0
Class Leve	el Total	7	0	6	0	11	0	11	0	7	0	6	0	7	0
Grand To	tal	7		6		11		11		7		6		7	

Data includes CIP code 16.0501. M = Masters; D = Doctorate



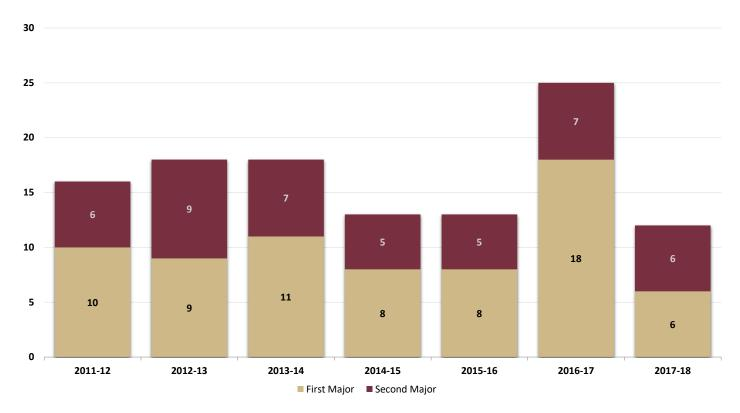
		2011-	12	2012-1	13	2013-	14	2014-1	15	2015-1	16	2016-1	<b>.7</b>	2017-1	18
Gender	Race/Ethnicity	М	D	M	D	М	D	М	D	М	D	М	D	М	D
	American Indian/Native Alaskan	0	0	0	0	0	0	0	0	0	0	0	0	0	0
	Asian	0	0	0	0	0	0	0	0	0	0	0	0	0	0
	Black	0	0	0	0	0	0	0	0	0	0	0	0	0	0
	Hispanic	0	0	0	0	0	0	0	0	1	0	0	0	0	0
Female	Native Hawaiian or Pacific Islander	0	0	0	0	0	0	0	0	0	0	0	0	0	0
	White	1	0	0	0	2	0	0	0	0	0	1	0	2	0
	Non-Resident Alien	0	0	1	0	0	0	1	0	1	0	1	0	1	0
	Two or More Races	0	0	0	0	0	0	0	0	0	0	0	0	0	0
	Not Reported	0	0	0	0	0	0	0	0	0	0	0	0	0	0
Female T	otal	1	0	1	0	2	0	1	0	2	0	2	0	3	0
	American Indian/Native Alaskan	0	0	0	0	0	0	0	0	0	0	0	0	0	0
	Asian	0	0	0	0	0	0	0	0	0	0	0	0	0	0
	Black	0	0	0	0	0	0	0	0	0	0	0	0	0	0
	Hispanic	0	0	0	0	0	0	0	0	0	0	1	0	0	0
Male	Native Hawaiian or Pacific Islander	0	0	0	0	0	0	0	0	0	0	0	0	0	0
	White	1	0	2	0	0	0	1	0	3	0	0	0	0	0
	Non-Resident Alien	0	0	0	0	0	0	0	0	0	0	0	0	0	0
	Two or More Races	0	0	0	0	0	0	0	0	0	0	0	0	0	0
	Not Reported	0	0	0	0	0	0	0	0	0	0	0	0	0	0
Male Tot	al	1	0	2	0	0	0	1	0	3	0	1	0	0	0
Degree Le	evel Total	2	0	3	0	2	0	2	0	5	0	3	0	3	0
<b>Grand To</b>	tal	2		3		2		2		5		3		3	

Data includes CIP code 16.0501. M = Masters; D = Doctorate



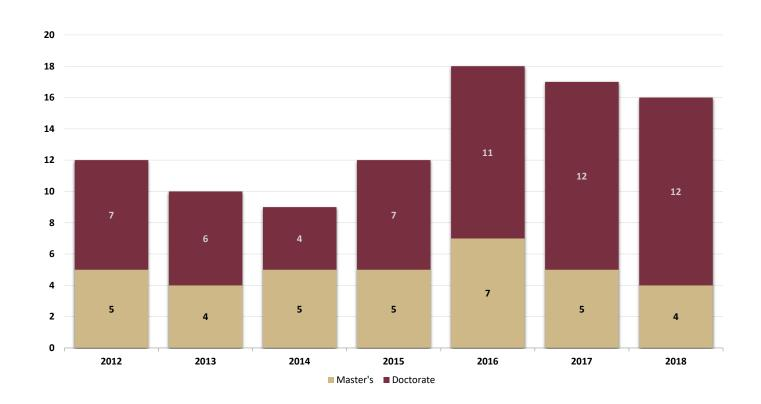
		Fall 2012		Fall 2013	3	Fall 2014		Fall 2015		Fall 2016		Fall 2017		Fall 2018	
Gender	Race/Ethnicity	L	U	L	U	L	U	L	U	L	U	L	U	L	U
	American Indian/Native Alaskan	0	0	0	0	0	0	0	0	0	0	0	0	0	0
	Asian	0	0	0	0	0	1	0	1	0	0	0	0	0	0
	Black	0	2	0	1	0	2	0	2	0	2	0	3	2	0
	Hispanic	0	2	0	0	1	2	1	3	0	3	0	3	0	3
Female	Native Hawaiian or Pacific Islander	0	0	0	0	0	0	0	0	0	0	0	0	0	0
	White	3	11	4	8	0	13	1	7	3	3	3	9	2	10
	Non-Resident Alien	0	0	0	0	0	0	0	0	0	0	0	0	0	0
	Two or More Races	0	0	0	0	0	0	0	1	0	1	1	0	0	0
	Not Reported	1	0	0	0	0	0	1	0	0	1	0	1	0	0
Female To	otal	4	15	4	9	1	18	3	14	3	10	4	16	4	13
	American Indian/Native Alaskan	0	0	0	0	0	0	0	0	0	0	0	0	0	0
	Asian	0	0	0	0	0	0	0	0	0	0	0	0	0	0
	Black	0	2	0	0	0	0	0	0	0	0	0	0	0	1
	Hispanic	0	1	0	2	0	2	0	4	0	3	0	1	1	1
Male	Native Hawaiian or Pacific Islander	0	0	0	0	0	0	0	0	0	0	0	0	0	0
	White	1	7	1	5	1	3	1	5	0	4	0	6	1	3
	Non-Resident Alien	0	0	0	0	0	0	0	0	0	0	0	0	0	0
	Two or More Races	0	0	0	0	1	0	1	0	0	0	0	0	0	0
	Not Reported	0	0	0	0	0	0	0	0	0	0	0	0	0	0
Male Tota	al	1	10	1	7	2	5	2	9	0	7	0	7	2	5
Class Leve	el Total	5	25	5	16	3	23	5	23	3	17	4	23	6	18
Grand To	tal	30		21		26		28		20		27		24	

Data includes CIP codes 16.0901. L = Lower Division; U = Upper Division



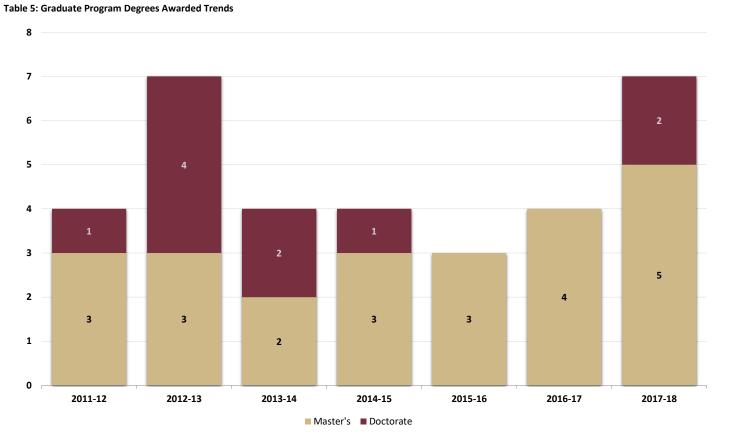
		2011	-12	2012	-13	2013	-14	2014	-15	2015	-16	2016	-17	2017	-18
Gender	Race/Ethnicity	1st	2nd												
	American Indian/Native Alaskan	0	0	0	0	0	0	0	0	0	0	0	0	0	0
	Asian	0	0	0	1	0	0	0	0	0	0	0	0	0	0
	Black	1	0	1	2	0	2	2	1	0	0	1	1	1	0
	Hispanic	2	1	1	1	1	0	0	0	1	1	6	1	1	3
Female	Native Hawaiian or Pacific Islander	0	0	0	0	0	0	0	0	0	0	0	0	0	0
	White	5	3	2	4	4	2	4	3	5	1	5	3	1	2
	Non-Resident Alien	0	0	0	0	0	0	0	0	0	0	0	0	0	0
	Two or More Races	0	0	0	0	0	0	0	0	0	0	0	0	0	0
	Not Reported	0	0	0	0	0	0	0	0	0	0	0	0	0	0
Female T	otal	8	4	4	8	5	4	6	4	6	2	12	5	3	5
	American Indian/Native Alaskan	0	0	0	0	0	0	0	0	0	0	0	0	0	0
	Asian	0	0	0	0	1	0	0	0	0	0	0	0	0	0
	Black	0	2	2	0	0	0	0	0	0	0	0	1	0	0
	Hispanic	0	0	0	1	1	0	1	0	0	1	3	0	0	1
Male	Native Hawaiian or Pacific Islander	0	0	0	0	0	0	0	0	0	0	0	0	0	0
	White	2	0	3	0	4	2	1	1	2	2	3	1	3	0
	Non-Resident Alien	0	0	0	0	0	0	0	0	0	0	0	0	0	0
	Two or More Races	0	0	0	0	0	1	0	0	0	0	0	0	0	0
	Not Reported	0	0	0	0	0	0	0	0	0	0	0	0	0	0
Male Tota	al	2	2	5	1	6	3	2	1	2	3	6	2	3	1
Degree Le	evel Total	10	6	9	9	11	7	8	5	8	5	18	7	6	6
Grand To	tal	10	6	18	3	18	3	13	:	13	8	25		12	,

Data includes CIP codes 16.0901. 1st = First Major; 2nd = Second Major



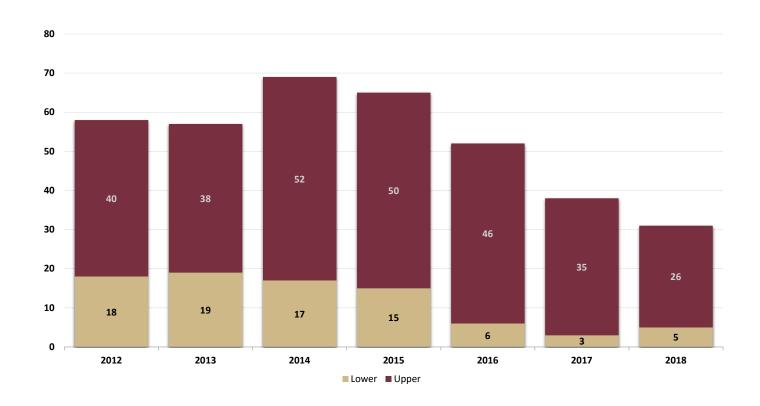
		Fall 2012		Fall 2013		Fall 2014		Fall 2015		Fall 2016		Fall 2017		Fall 2018	
Gender	Race/Ethnicity	M	D	М	D	M	D	М	D	М	D	М	D	М	D
	American Indian/Native Alaskan	0	0	0	0	0	0	0	0	0	0	0	0	0	0
	Asian	0	0	0	0	0	0	0	0	0	0	0	0	0	0
	Black	0	1	0	1	0	0	0	0	0	0	0	0	0	1
	Hispanic	0	0	0	0	0	0	0	0	0	0	1	0	1	0
Female	Native Hawaiian or Pacific Islander	0	0	0	0	0	0	0	0	0	0	0	0	0	0
	White	4	3	2	3	2	2	2	2	4	3	3	3	2	2
	Non-Resident Alien	1	1	0	2	0	2	0	3	0	3	0	3	1	3
	Two or More Races	0	0	0	0	0	0	0	0	0	0	0	0	0	0
	Not Reported	0	0	0	0	0	0	0	0	0	0	0	0	0	0
Female T	otal	5	5	2	6	2	4	2	5	4	6	4	6	4	6
	American Indian/Native Alaskan	0	0	0	0	0	0	0	0	0	0	0	0	0	0
	Asian	0	0	0	0	0	0	0	0	0	0	0	0	0	0
	Black	0	1	0	0	0	0	0	1	0	1	0	1	0	1
	Hispanic	0	0	0	0	0	0	0	0	0	0	0	0	0	0
Male	Native Hawaiian or Pacific Islander	0	0	0	0	0	0	0	0	0	0	0	0	0	0
	White	0	1	2	0	3	0	3	0	3	1	1	2	0	2
	Non-Resident Alien	0	0	0	0	0	0	0	1	0	3	0	3	0	3
	Two or More Races	0	0	0	0	0	0	0	0	0	0	0	0	0	0
	Not Reported	0	0	0	0	0	0	0	0	0	0	0	0	0	0
Male Tota	al	0	2	2	0	3	0	3	2	3	5	1	6	0	6
Class Leve	el Total	5	7	4	6	5	4	5	7	7	11	5	12	4	12
Grand To	tal	12		10		9		12		18		17		16	

Data includes CIP code 16.0901. M = Masters; D = Doctorate



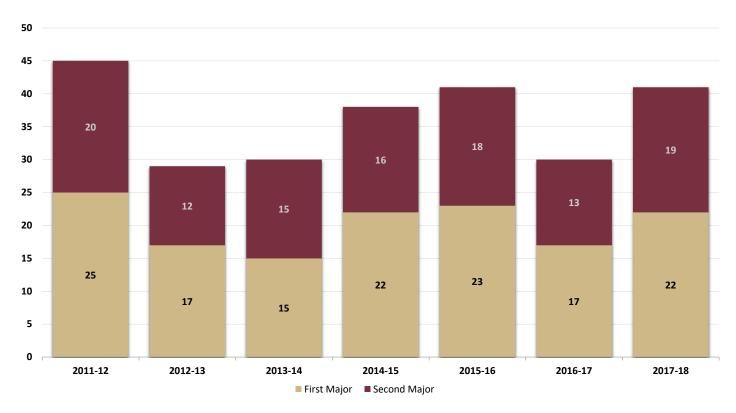
		2011-12	2	2012-1	13	2013-	14	2014-1	15	2015-	16	2016-	17	2017-	18
Gender	Race/Ethnicity	М	D	М	D	М	D	М	D	М	D	М	D	М	D
	American Indian/Native Alaskan	0	0	0	0	0	0	0	0	0	0	0	0	0	0
	Asian	0	0	0	0	0	0	0	0	0	0	0	0	0	0
	Black	0	0	0	0	0	1	0	0	0	0	0	0	0	0
	Hispanic	0	0	0	0	0	0	0	0	0	0	0	0	0	0
Female	Native Hawaiian or Pacific Islander	0	0	0	0	0	0	0	0	0	0	0	0	0	0
	White	1	1	2	2	2	1	0	1	2	0	2	0	2	1
	Non-Resident Alien	1	0	1	0	0	0	1	0	1	0	0	0	0	1
	Two or More Races	0	0	0	0	0	0	0	0	0	0	0	0	0	0
	Not Reported	1	0	0	0	0	0	0	0	0	0	0	0	0	0
Female T	otal	3	1	3	2	2	2	1	1	3	0	2	0	2	2
	American Indian/Native Alaskan	0	0	0	0	0	0	0	0	0	0	0	0	0	0
	Asian	0	0	0	0	0	0	0	0	0	0	0	0	0	0
	Black	0	0	0	1	0	0	0	0	0	0	0	0	0	0
	Hispanic	0	0	0	0	0	0	0	0	0	0	0	0	0	0
Male	Native Hawaiian or Pacific Islander	0	0	0	0	0	0	0	0	0	0	0	0	0	0
	White	0	0	0	1	0	0	2	0	0	0	2	0	3	0
	Non-Resident Alien	0	0	0	0	0	0	0	0	0	0	0	0	0	0
	Two or More Races	0	0	0	0	0	0	0	0	0	0	0	0	0	0
	Not Reported	0	0	0	0	0	0	0	0	0	0	0	0	0	0
Male Tota	al	0	0	0	2	0	0	2	0	0	0	2	0	3	0
Degree Le	evel Total	3	1	3	4	2	2	3	1	3	0	4	0	5	2
<b>Grand To</b>	tal	4		7		4		4		3		4		7	

Data includes CIP code 16.0901. M = Masters; D = Doctorate



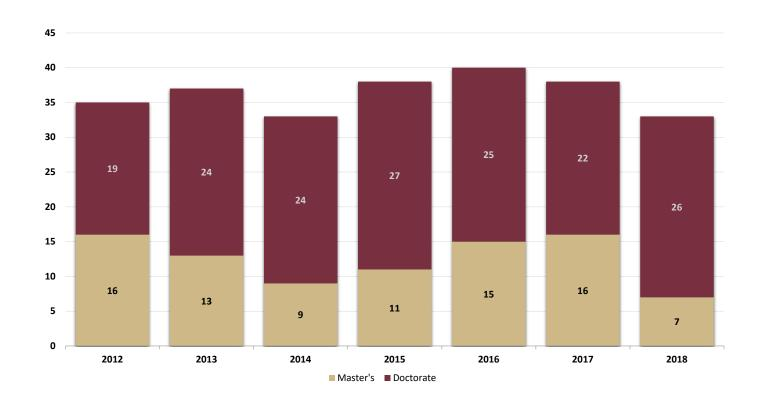
			Fall 2012		Fall 2013		Fall 2014		Fall 2015		Fall 2016		Fall 2017		l 8
Gender	Race/Ethnicity	L	U	L	U	L	U	L	U	L	U	L	U	L	U
	American Indian/Native Alaskan	0	0	0	0	0	0	0	0	0	0	0	0	0	0
	Asian	0	1	0	1	0	0	0	0	0	0	0	0	0	0
	Black	0	4	0	0	2	4	2	4	0	5	0	2	1	1
	Hispanic	1	2	1	1	0	7	1	6	1	8	0	5	1	2
Female	Native Hawaiian or Pacific Islander	0	0	0	0	0	0	0	0	0	0	0	0	0	0
	White	11	16	11	15	7	20	3	18	3	11	1	10	2	7
	Non-Resident Alien	0	0	0	0	0	1	0	0	0	0	0	0	0	0
	Two or More Races	1	0	0	1	0	2	0	0	0	0	0	0	0	1
	Not Reported	0	0	0	1	0	1	0	0	0	1	0	1	0	1
Female To	otal	13	23	12	19	9	35	6	28	4	25	1	18	4	12
	American Indian/Native Alaskan	0	0	0	0	0	0	0	0	0	0	0	0	0	0
	Asian	0	0	0	0	0	1	0	1	0	1	0	1	0	1
	Black	0	0	0	0	0	0	2	1	0	3	0	3	0	1
	Hispanic	0	2	1	5	0	5	0	6	1	6	1	4	1	4
Male	Native Hawaiian or Pacific Islander	0	0	0	0	0	0	0	0	0	0	0	0	0	0
	White	5	14	6	14	8	11	7	14	1	11	0	9	0	7
	Non-Resident Alien	0	0	0	0	0	0	0	0	0	0	0	0	0	0
	Two or More Races	0	0	0	0	0	0	0	0	0	0	0	0	0	0
	Not Reported	0	1	0	0	0	0	0	0	0	0	1	0	0	1
Male Total		5	17	7	19	8	17	9	22	2	21	2	17	1	14
Class Leve	el Total	18	40	19	38	17	52	15	50	6	46	3	35	5	26
Grand To	Grand Total			57		69		65		52		38		31	

Data includes CIP codes 16.0905. L = Lower Division; U = Upper Division



		2011	_		-13	2013	2013-14		2014-15		2015-16		2016-17		-18
Gender	Race/Ethnicity	1st	2nd	1st	2nd	1st	2nd	1st	2nd	1st	2nd	1st	2nd	1st	2nd
	American Indian/Native Alaskan	0	1	0	0	0	1	0	0	0	0	0	0	0	0
	Asian	0	0	0	0	0	0	1	0	0	1	0	0	0	0
	Black	1	3	3	0	2	2	0	2	2	0	1	1	0	0
	Hispanic	6	3	4	1	0	1	2	1	1	3	3	3	5	7
Female	Native Hawaiian or Pacific Islander	0	0	0	0	0	0	0	0	0	0	0	0	0	0
	White	6	8	3	5	6	8	9	7	11	12	6	6	7	7
	Non-Resident Alien	0	0	0	0	0	0	0	0	0	0	0	0	0	0
	Two or More Races	2	0	1	0	0	1	0	0	1	0	0	0	2	0
	Not Reported	0	0	0	0	0	0	1	0	0	0	0	0	0	0
Female T	otal	15	15	11	6	8	13	13	10	15	16	10	10	14	14
	American Indian/Native Alaskan	0	0	0	0	0	0	0	0	0	0	0	0	0	0
	Asian	0	0	0	0	0	0	0	1	0	0	1	0	0	0
	Black	1	0	0	1	0	0	0	0	0	0	0	0	2	0
	Hispanic	3	2	2	1	2	0	3	1	2	0	3	0	0	2
Male	Native Hawaiian or Pacific Islander	0	0	0	0	0	0	0	0	0	0	0	0	0	0
	White	6	3	4	4	5	2	5	4	6	2	3	3	6	3
	Non-Resident Alien	0	0	0	0	0	0	0	0	0	0	0	0	0	0
	Two or More Races	0	0	0	0	0	0	1	0	0	0	0	0	0	0
	Not Reported	0	0	0	0	0	0	0	0	0	0	0	0	0	0
Male Total		10	5	6	6	7	2	9	6	8	2	7	3	8	5
Degree Le	evel Total	25	20	17	12	15	15	22	16	23	18	17	13	22	19
Grand Total		45	5	29	)	30	)	38	3	41		30		41	

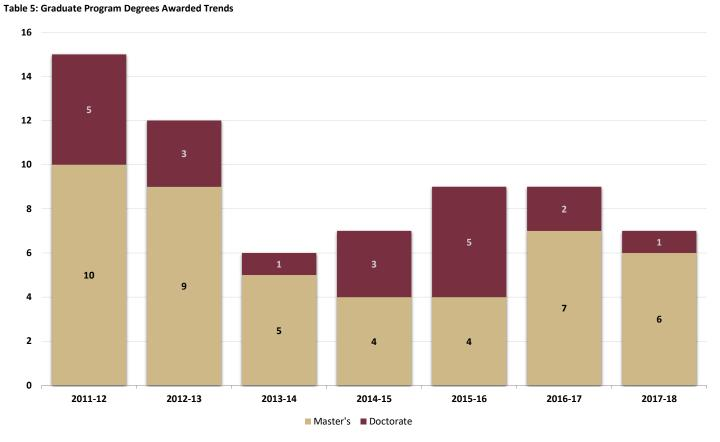
Data includes CIP codes 16.0905. 1st = First Major; 2nd = Second Major



		Fall 2012		Fall		Fall		Fall		Fall		Fall		Fall	
Gender	Race/Ethnicity	2013 M	2 D	2013 M	3 D	201 <sup>2</sup> M	t D	201! M	D	2016 M	5 D	2017 M	, D	201 M	8 D
Gender	American Indian/Native Alaskan	0	0	0	0	0	0	0	0	0	0		0	0	0
	Asian	0	0	0	0	0	0	0	0	0	0	_	0	0	0
	Black	0	1	0	2	1	1	2	1	1	2	0	2	0	2
	Hispanic	2	3	5	2	4	3	1	6	2	5	_	3	2	4
Female	Native Hawaiian or Pacific Islander	0	0	0	0	0	0	0	0	0	0		0	0	0
	White	6	9	3	11	1	8	2	6	4	7	6	5	2	6
	Non-Resident Alien	2	3	1	4	1	4	4	6	5	5	3	6	0	7
	Two or More Races	0	0	0	0	0	0	0	0	1	0	0	0	0	0
	Not Reported	0	1	0	1	0	3	1	2	0	1	0	1	0	1
Female T	•	10	17	9	21	7	19	10	21	13	20		17	4	20
	American Indian/Native Alaskan	1	0	0	0	0	0	0	0	0	0	0	0	0	0
	Asian	0	0	0	0	0	0	0	0	0	0	0	0	0	0
	Black	0	0	0	0	0	0	0	0	0	0	0	0	0	0
	Hispanic	1	0	1	0	1	1	0	1	0	1	1	2	0	2
Male	Native Hawaiian or Pacific Islander	0	0	0	0	0	0	0	0	0	0	0	0	0	0
	White	2	1	1	1	1	1	1	1	2	1	4	2	3	3
	Non-Resident Alien	2	1	2	2	0	3	0	4	0	3	0	1	0	1
	Two or More Races	0	0	0	0	0	0	0	0	0	0	0	0	0	0
	Not Reported	0	0	0	0	0	0	0	0	0	0	0	0	0	0
Male Total		6	2	4	3	2	5	1	6	2	5	5	5	3	6
Class Leve	el Total	16	19	13	24	9	24	11	27	15	25	16	22	7	26
Grand Total		35		37		33		38		40		38		33	

Data includes CIP code 16.0905 M = Masters; D = Doctorate

# College of Arts and Sciences Department of Modern Languages and Linguistics | Spanish



# **Graduate Degrees Awarded by Level**

		2011-12	2011-12		2012-13		2013-14		2014-15		16	2016-17		2017-18	
Gender	Race/Ethnicity	M	D	М	D	М	D	М	D	М	D	M	D	М	D
	American Indian/Native Alaskan	0	0	0	0	0	0	0	0	0	0	0	0	0	0
	Asian	0	0	0	0	0	0	0	0	0	0	0	0	0	0
	Black	0	0	0	0	0	0	0	0	0	0	2	0	0	0
	Hispanic	1	0	0	1	1	0	2	0	2	1	0	0	1	0
Female	Native Hawaiian or Pacific Islander	0	0	0	0	0	0	0	0	0	0	0	0	0	0
	White	5	3	5	0	2	0	1	3	0	1	1	2	2	1
	Non-Resident Alien	1	0	1	1	0	1	0	0	1	1	2	0	2	0
	Two or More Races	0	0	0	0	0	0	0	0	0	0	1	0	0	0
	Not Reported	0	0	0	0	0	0	0	0	0	0	0	0	0	0
Female T	Female Total		3	6	2	3	1	3	3	3	3	6	2	5	1
	American Indian/Native Alaskan	0	0	1	0	0	0	0	0	0	0	0	0	0	0
	Asian	0	0	0	0	0	0	0	0	0	0	0	0	0	0
	Black	0	0	0	0	0	0	0	0	0	0	0	0	0	0
	Hispanic	1	0	1	0	1	0	0	0	1	0	0	0	0	0
Male	Native Hawaiian or Pacific Islander	0	0	0	0	0	0	0	0	0	0	0	0	0	0
	White	2	1	1	1	0	0	1	0	0	1	1	0	1	0
	Non-Resident Alien	0	1	0	0	1	0	0	0	0	1	0	0	0	0
	Two or More Races	0	0	0	0	0	0	0	0	0	0	0	0	0	0
	Not Reported	0	0	0	0	0	0	0	0	0	0	0	0	0	0
Male Total		3	2	3	1	2	0	1	0	1	2	1	0	1	0
Degree Level Total		10	5	9	3	5	1	4	3	4	5	7	2	6	1
<b>Grand To</b>	Grand Total			12		6		7		9		9		7	

Data includes CIP code 16.0905. M = Masters; D = Doctorate