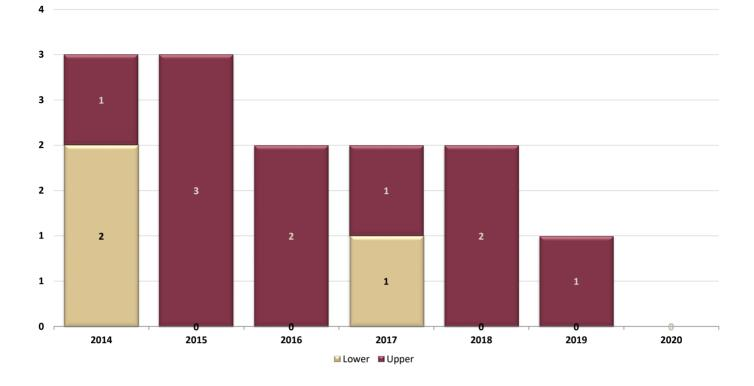
### College of Social Sciences and Public Policy Program in Russian and East European Studies Table 5: Undergraduate Program Enrollment Trends



#### Undergraduate Headcount Enrollment by Class Level

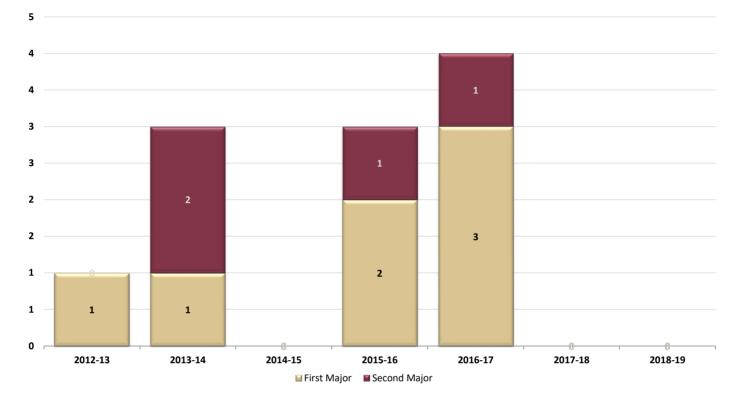
		Fall 2014		Fall 2015		Fall 2016		Fall 2017		Fall 2018		Fall 2019		Fall 2020	
Gender	Race/Ethnicity	L	U	L	U	L	U	L	U	L	U	L	U	L	U
	American Indian/Native Alaskan	0	0	0	0	0	0	0	0	0	0	0	0	0	0
	Asian	0	0	0	0	0	0	0	0	0	0	0	0	0	0
	Black	0	0	0	0	0	0	0	0	0	0	0	0	0	0
	Hispanic	0	0	0	0	0	0	1	0	0	1	0	0	0	0
Female	Native Hawaiian or Pacific Islander	0	0	0	0	0	0	0	0	0	0	0	0	0	0
	White	1	1	0	2	0	1	0	0	0	0	0	0	0	0
	Non-Resident Alien	0	0	0	0	0	0	0	0	0	0	0	0	0	0
	Two or More Races	0	0	0	0	0	0	0	0	0	0	0	0	0	0
	Not Reported	0	0	0	0	0	0	0	0	0	0	0	0	0	0
Female To	otal	1	1	0	2	0	1	1	0	0	1	0	0	0	0
	American Indian/Native Alaskan	0	0	0	0	0	0	0	0	0	0	0	0	0	0
	Asian	0	0	0	0	0	0	0	0	0	0	0	0	0	0
	Black	0	0	0	0	0	0	0	0	0	0	0	0	0	0
	Hispanic	1	0	0	1	0	1	0	0	0	0	0	0	0	0
Male	Native Hawaiian or Pacific Islander	0	0	0	0	0	0	0	0	0	0	0	0	0	0
	White	0	0	0	0	0	0	0	0	0	1	0	1	0	0
	Non-Resident Alien	0	0	0	0	0	0	0	0	0	0	0	0	0	0
	Two or More Races	0	0	0	0	0	0	0	1	0	0	0	0	0	0
	Not Reported	0	0	0	0	0	0	0	0	0	0	0	0	0	0
Male Total		1	0	0	1	0	1	0	1	0	1	0	1	0	0
Degree Le	evel Total	2	1	0	3	0	2	1	1	0	2	0	1	0	0
Grand To	Grand Total			3		2		2		2		1		0	

Data includes CIP code 05.0105.

L = Lower; U = Upper

Source: Fall Preliminary Student Instruction Files (SIFP)

### College of Social Sciences and Public Policy Program in Russian and East European Studies Table 5: Undergraduate Degrees Awarded Trends



## Undergraduate Degrees Awarded by Level

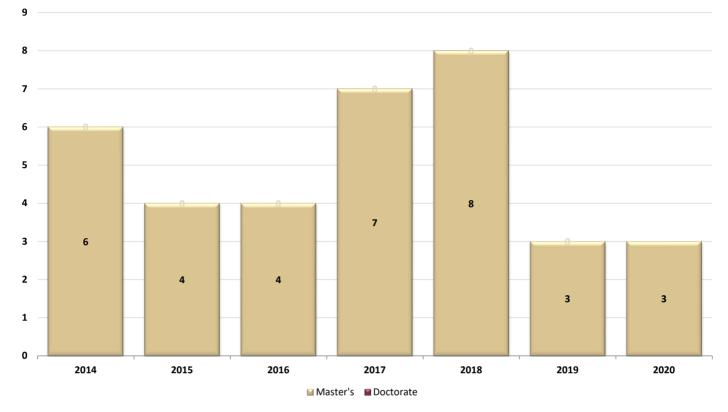
		2012	2-13	2013-14		2014-15		2015-16		2016-17		2017-18		2018-19	
Gender	Race/Ethnicity	1st	2nd	1st	2nd	1st	2nd	1st	2nd	1st	2nd	1st	2nd	1st	2nd
	American Indian/Native Alaskan	0	0	0	0	0	0	0	0	0	0	0	0	0	0
	Asian	0	0	0	0	0	0	0	0	0	0	0	0	0	0
	Black	0	0	0	0	0	0	0	0	0	0	0	0	0	0
	Hispanic	0	0	0	0	0	0	0	0	0	0	0	0	0	0
Female	Native Hawaiian or Pacific Islander	0	0	0	0	0	0	0	0	0	0	0	0	0	0
	White	1	0	1	0	0	0	1	0	2	1	0	0	0	0
	Non-Resident Alien	0	0	0	0	0	0	0	0	0	0	0	0	0	0
	Two or More Races	0	0	0	0	0	0	0	0	0	0	0	0	0	0
	Not Reported	0	0	0	0	0	0	0	0	0	0	0	0	0	0
Female T	otal	1	0	1	0	0	0	1	0	2	1	0	0	0	0
	American Indian/Native Alaskan	0	0	0	0	0	0	0	0	0	0	0	0	0	0
	Asian	0	0	0	0	0	0	0	0	0	0	0	0	0	0
	Black	0	0	0	0	0	0	0	0	0	0	0	0	0	0
	Hispanic	0	0	0	0	0	0	0	0	1	0	0	0	0	0
Male	Native Hawaiian or Pacific Islander	0	0	0	0	0	0	0	0	0	0	0	0	0	0
	White	0	0	0	2	0	0	1	1	0	0	0	0	0	0
	Non-Resident Alien	0	0	0	0	0	0	0	0	0	0	0	0	0	0
	Two or More Races	0	0	0	0	0	0	0	0	0	0	0	0	0	0
	Not Reported	0	0	0	0	0	0	0	0	0	0	0	0	0	0
Male Total		0	0	0	2	0	0	1	1	1	0	0	0	0	0
Degree Le	evel Total	1	0	1	2	0	0	2	1	3	1	0	0	0	0
Grand To	tal	1		3		0		3		4		0		0	)

Data includes CIP code 05.0105.

1st = First Major; 2nd = Second Major

Source: Student Instruction Files - Degrees (SIFD)

### College of Social Sciences and Public Policy Program in Russian & East European Studies Table 9: Graduate Program Enrollment Trends



#### Graduate Headcount Enrollment by Degree Level Sought

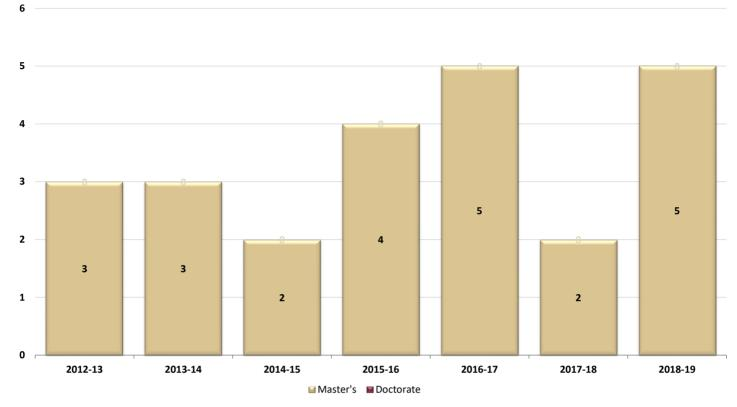
		Fall		Fall		Fall		Fall		Fall		Fall		Fall	
	Race/Ethnicity	2014			2015		2016		2017			2019		2020	
Gender		М	D	М	D	М	D	М	D	М	D	М	D	М	D
	American Indian/Native Alaskan	0	0	0	0	0	0	0	0	0	0	0	0	0	0
	Asian	0	0	0	0	0	0	0	0	0	0	0	0	0	0
	Black	0	0	0	0	0	0	0	0	0	0	0	0	0	0
	Hispanic	0	0	0	0	0	0	0	0	0	0	0	0	0	0
Female	Native Hawaiian or Pacific Islander	0	0	0	0	0	0	0	0	0	0	0	0	0	0
	White	2	0	2	0	2	0	3	0	3	0	0	0	1	0
	Non-Resident Alien	0	0	0	0	0	0	0	0	0	0	0	0	0	0
	Two or More Races	0	0	0	0	0	0	0	0	0	0	0	0	1	0
	Not Reported	1	0	0	0	0	0	0	0	0	0	0	0	0	0
Female T	otal	3	0	2	0	2	0	3	0	3	0	0	0	2	0
	American Indian/Native Alaskan	0	0	0	0	0	0	0	0	0	0	0	0	0	0
	Asian	0	0	0	0	0	0	0	0	0	0	0	0	0	0
	Black	0	0	0	0	0	0	0	0	0	0	0	0	0	0
	Hispanic	1	0	0	0	0	0	1	0	1	0	1	0	0	0
Male	Native Hawaiian or Pacific Islander	0	0	0	0	0	0	0	0	0	0	0	0	0	0
	White	2	0	2	0	1	0	2	0	3	0	2	0	1	0
	Non-Resident Alien	0	0	0	0	0	0	0	0	0	0	0	0	0	0
	Two or More Races	0	0	0	0	1	0	1	0	1	0	0	0	0	0
	Not Reported	0	0	0	0	0	0	0	0	0	0	0	0	0	0
Male Tot	al	3	0	2	0	2	0	4	0	5	0	3	0	1	0
Degree Le	evel Total	6	0	4	0	4	0	7	0	8	0	3	0	3	0
Grand To	tal	6		4		4		7		8		3		3	

Data includes CIP code 05.0105.

Key: M = Masters; D = Doctorate

Source: Fall Preliminary Student Instruction Files (SIFP)

### College of Social Sciences and Public Policy Program in Russian and East European Studies Table 5: Graduate Program Degrees Awarded Trends



# Graduate Degrees Awarded by Level

		2012-	2012-13		2013-14		2014-15		16	2016-	17	2017-18		2018-	19
Gender	Race/Ethnicity	м	D	м	D	м	D	м	D	м	D	м	D	м	D
	American Indian/Native Alaskan	0	0	0	0	0	0	0	0	0	0	0	0	0	0
	Asian	0	0	0	0	0	0	0	0	0	0	0	0	0	0
	Black	0	0	0	0	0	0	0	0	0	0	0	0	0	0
	Hispanic	0	0	1	0	0	0	0	0	0	0	0	0	0	0
Female	Native Hawaiian or Pacific Islander	0	0	0	0	0	0	0	0	0	0	0	0	0	0
	White	1	0	0	0	0	0	1	0	2	0	1	0	3	0
	Non-Resident Alien	0	0	0	0	0	0	0	0	0	0	0	0	0	0
	Two or More Races	0	0	0	0	0	0	0	0	0	0	0	0	0	0
	Not Reported	0	0	0	0	0	0	1	0	0	0	0	0	0	0
Female Total		1	0	1	0	0	0	2	0	2	0	1	0	3	0
	American Indian/Native Alaskan	0	0	0	0	0	0	0	0	0	0	0	0	0	0
	Asian	0	0	0	0	0	0	0	0	0	0	0	0	0	0
	Black	0	0	0	0	0	0	0	0	0	0	0	0	0	0
	Hispanic	0	0	1	0	0	0	0	0	1	0	0	0	1	0
Male	Native Hawaiian or Pacific Islander	0	0	0	0	0	0	0	0	0	0	0	0	0	0
	White	1	0	1	0	1	0	2	0	2	0	1	0	0	0
	Non-Resident Alien	0	0	0	0	0	0	0	0	0	0	0	0	0	0
	Two or More Races	0	0	0	0	0	0	0	0	0	0	0	0	1	0
	Not Reported	1	0	0	0	1	0	0	0	0	0	0	0	0	0
Male Total		2	0	2	0	2	0	2	0	3	0	1	0	2	0
Degree Le	evel Total	3	0	3	0	2	0	4	0	5	0	2	0	5	0
Grand To	Grand Total			3		2		4		5		2		5	

Data includes CIP code 05.0105.

M = Masters; D = Doctorate

Source: Campus Solutions Warehouse - Academic Plan Summary Subject Area